
Monthly Treasury Statement

Receipts and Outlays of the United States Government

For Fiscal Year 2021 Through August 31, 2021, and Other Periods





<u>Highlight</u>

August has been a deficit month 67 times out of 67 fiscal years, since there are no major tax due dates in this month.

Outlays for military active duty and retirement, veterans benefits, Supplemental Security Income, and Medicare payments to health maintenance organizations and prescription drug plans accelerated into July, because August 1, 2021, the normal payment date, fell on a non-business day.

Contents

Summary	Page 5
Receipts	Page 10
Outlays	Page 11
Means of Financing	Page 25
Receipts/Outlays by Month	Page 35
Federal Trust Funds/ Securities	Page 37
Receipts by Source/Outlays by Function	-
Explanatory Notes	Page 39

Introduction

The Monthly Treasury Statement of Receipts and Outlays of the United States Government (MTS) is prepared by the Bureau of the Fiscal Service, Department of the Treasury and, after approval by the Fiscal Assistant Secretary of the Treasury, is normally released on the 8th workday of the month following the reporting month. The publication is based on data provided by Federal entities, disbursing officers, and Federal Reserve banks.

AUDIENCE

The *MTS* is published to meet the needs of those responsible for or interested in the cash position of the Treasury, those who are responsible or interested in the Government's budget results; and individuals and businesses whose operations depend upon or are related to the Government's financial operations.

DISCLOSURE STATEMENT

This statement summarizes the financial activities of the Federal Government and off-budget Federal entities conducted in accordance with the Budget of the U.S. Government, i.e., receipts and outlays of funds, the surplus or deficit, and the means of financing the deficit or disposing of the surplus. Information is presented on a modified cash basis; receipts are accounted for on the basis of collections; refunds of receipts are treated as deductions from gross receipts; revolving and management fund receipts, reimbursements and refunds of monies previously expended are treated as deductions from gross outlays; and interest on the public debt (public issues) is recognized on the accrual basis. Major information sources include accounting data reported by Federal entities, disbursing officers, and Federal Reserve banks.

TRIAD OF PUBLICATIONS

The *MTS* is part of a triad of Treasury financial reports. The *Daily Treasury Statement* is published each working day of the Federal Government. It provides data on the cash and debt operations of the Treasury based upon reporting of the Treasury account balances by Federal Reserve banks. The *MTS* is a report of Government receipts and outlays, based on agency reporting. The *Combined Statement of Receipts, Outlays, and Balances of the United States Government* is the official publication of the detailed receipts and outlays of the Government. It is published annually in accordance with legislative mandates given to the Secretary of the Treasury.

DATA SOURCES AND INFORMATION

The Explanatory Notes section of this publication provides information concerning the flow of data into the *MTS* and sources of information relevant to the *MTS*.

Figure 1. Receipts, Outlays, and Surplus/Deficit for August 2021

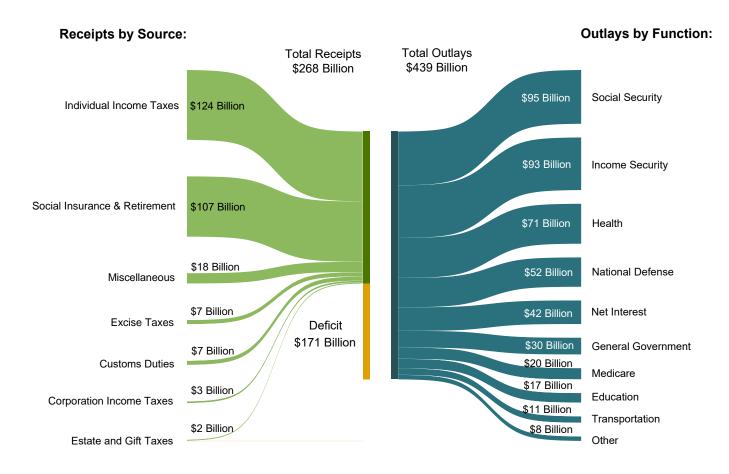
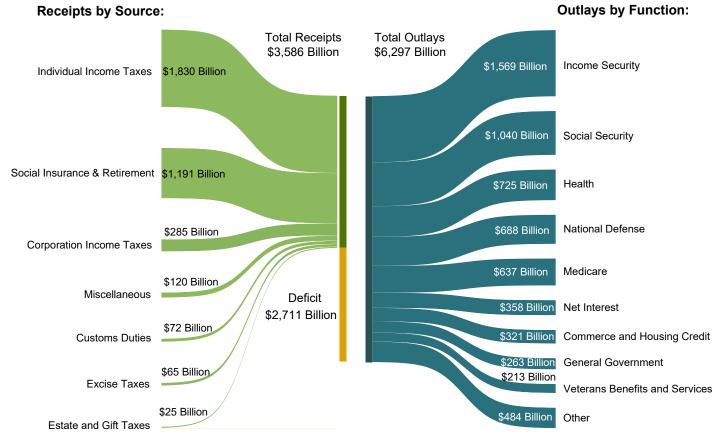


Figure 2. Cumulative Receipts, Outlays, and Surplus/Deficit through Fiscal Year 2021



4

Source data: Table 9

Table 1. Summary of Receipts, Outlays, and the Deficit/Surplus of the U.S. Government, Fiscal Years 2020 and 2021, by Month

	[\$ millions]		
Period	Receipts	Outlays	Deficit/Surplus (-)
FY 2020			
October	245,521	379,988	134,467
November	225,185	434,024	208,838
December	335,805	349,091	13,286
January	372,288	404,883	32,595
February	187,951	423,229	235,278
March	236,766	355,754	118,988
April	241,863	979,885	738,022
Мау	173,861	572,614	398,754
June	240,829	1,104,903	864,074
July	563,496	626,487	62,992
August	223,221	423,233	200,012
September	373,171	497,782	124,611
Year-to-Date	3,419,957	6,551,874	3,131,917
FY 2021			
October	237,697	521,768	284,071
November	219,553	364,819	145,266
December	346,119	489,682	143,562
January	384,651	547,483	162,832
February	248,314	559,236	310,922
March	267,614	927,217	659,603
April	439,186	664,766	225,579
Мау	463,745	595,698	131,953
June	449,199	623,359	174,161
July	262,000	564,050	302,050
August	268,378	439,013	170,635
Year-to-Date	3,586,456	6,297,090	2,710,635

Note: Details may not add to totals due to rounding.

Table 2. Summary of Budget and Off-Budget Results and Financing of the U.S. Government, August 2021 and Other Periods

	[\$ mill	ions]			
Classification	This Month	Current Fiscal Year to Date	Budget Estimates Full Fiscal Year ¹	Comparable Prior Period Year to Date (2020)	Budget Estimates Next Fiscal Year (2022) ¹
Total On-Budget and Off-Budget Results:					
Total Receipts	268,378	3,586,456	3,580,777	3,046,786	4,174,197
On-Budget Receipts	191,231	2,721,520	2,636,645	2,167,263	3,141,598
Off-Budget Receipts	77,147	864,936	944,132	879,522	1,032,599
Total Outlays	439,013	6,297,090	7,249,456	6,054,092	6,011,148
On-Budget Outlays	345,560	5,385,804	6,231,925	5,188,544	4,930,558
Off-Budget Outlays	93,453	911,286	1,017,531	865,548	1,080,590
Total Surplus (+) or Deficit (-)	-170,635	-2,710,635	-3,668,679	-3,007,307	-1,836,951
On-Budget Surplus (+) or Deficit (-)	-154,329	-2,664,284	-3,595,280	-3,021,281	-1,788,960
Off-Budget Surplus (+) or Deficit (-)	-16,306	-46,351	-73,399	+13,974	-47,991
Total On-Budget and Off-Budget Financing	170,635	2,710,635	3,668,679	3,007,307	1,836,951
Means of Financing:					
Borrowing from the Public	-30,375	1,238,003	3,150,083	4,019,001	2,098,073
Reduction of Operating Cash, Increase (-)	103,418	1,425,695	1,031,679	-1,323,499	
By Other Means	97,592	46,939	-513,083	311,804	-261,122

1 These estimates are based on the FY 2022 Budget, released by the Office of Management and Budget on May 28, 2021.

Note: Details may not add to totals due to rounding. ... No Transactions

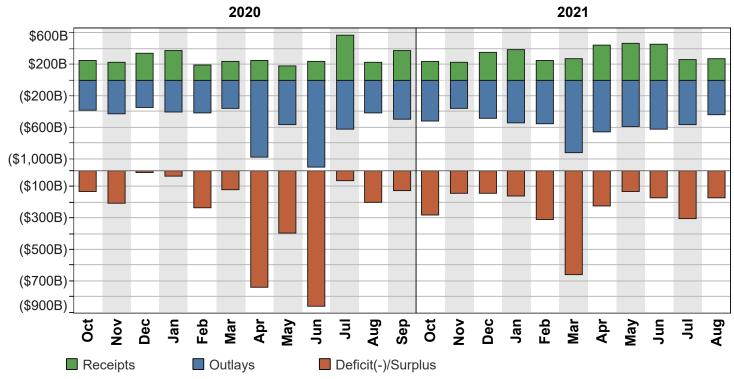
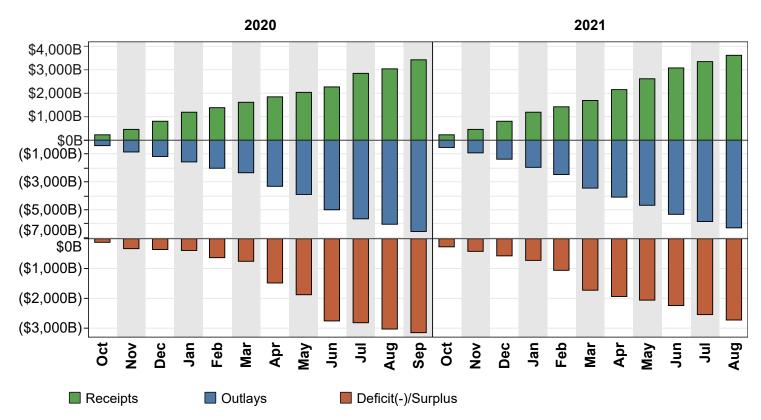
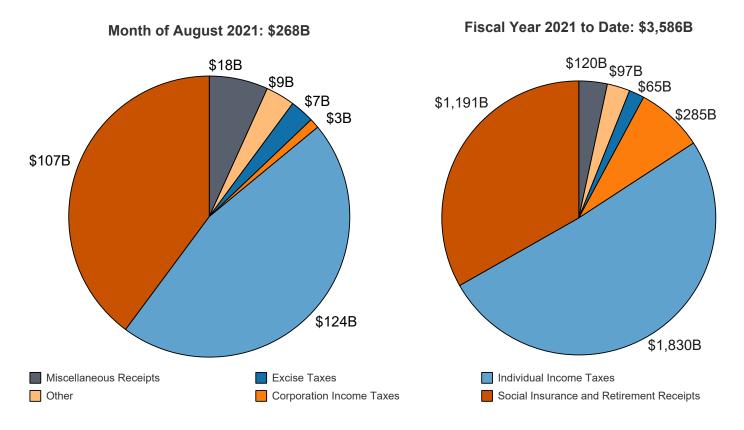


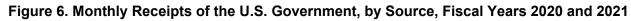
Figure 3. Monthly Receipts, Outlays, and Budget Deficit/Surplus of the U.S. Government, Fiscal Years 2020 and 2021

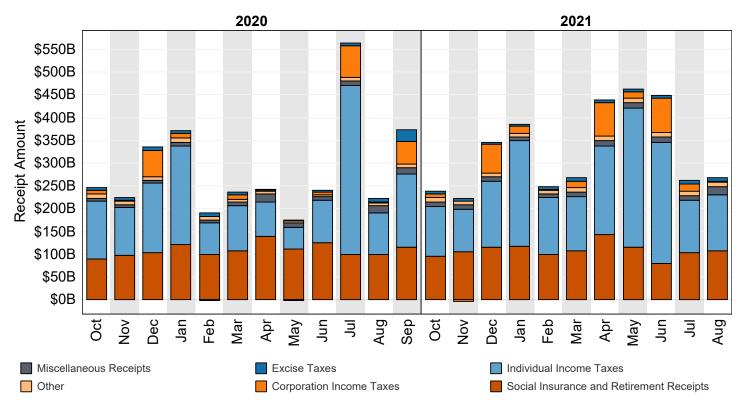
Figure 4. Monthly Receipts, Outlays, and Budget Deficit/Surplus of the U.S. Government, Cumulative, Fiscal Years 2020 and 2021









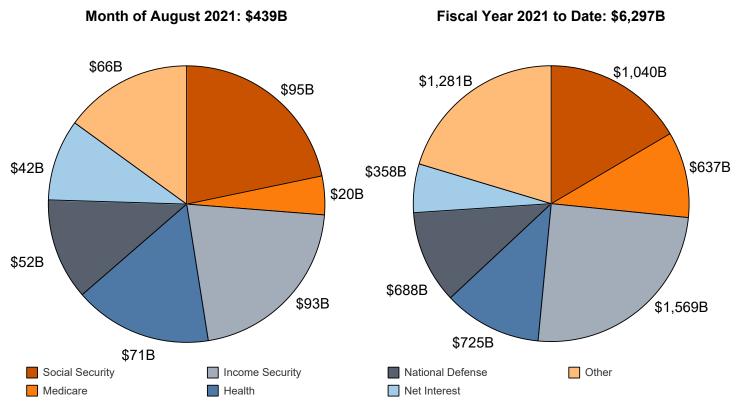


"Other" Includes: Customs Duties and Estate and Gift Taxes *Disclaimer: Other category is subject to change due to negative balances held. Note: Details may not add to totals due to rounding

Source data: Table 9

7





^{*}Disclaimer: Other category is subject to change due to negative balances held.

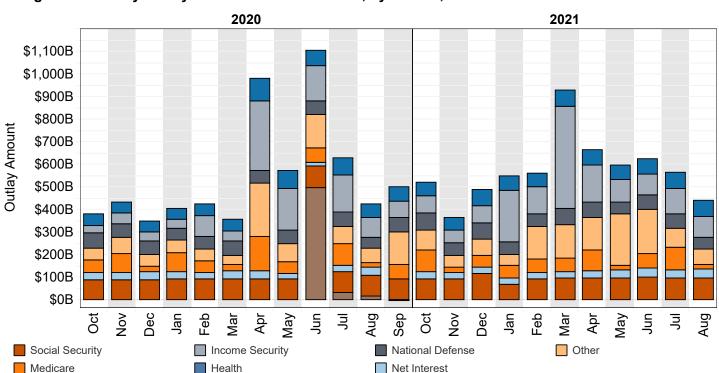


Figure 8. Monthly Outlays of the U.S. Government, by Source, Fiscal Years 2020 and 2021

"Other" Includes: Administration of Justice, Agriculture, Community and Regional Development, Education, Training, Employment, and Social Services, Energy, General Government, General Science, Space, and Technology, International Affairs, Natural Resources and Environment, Transportation, Undistributed Offsetting Receipts, Veterans' Benefits and Services. Note: Details may not add to totals due to rounding

Table 3. Summary of Receipts and Outlays of the U.S. Government, August 2021 and Other Periods

[\$ millions]

	[\$ millions]			
Classification	This Month	Current Fiscal Year to Date	Comparable Prior Period Year to Date	Budget Estimates Full Fiscal Year ¹
Budget Receipts				
Individual Income Taxes	123,847	1,829,589	1,447,184	1,704,919
Corporation Income Taxes	3,033	285,119	162,185	268,482
Social Insurance and Retirement Receipts:				
Employment and General Retirement (Off-Budget)	77,147	864,936	879,522	944,132
Employment and General Retirement (On-Budget)	23,279	269,555	269,528	291,724
Unemployment Insurance	6,031	50,939	41,023	54,557
Other Retirement	454	5,176	4,778	5,766
Excise Taxes	7,441	64,648	60,584	74,092
Estate and Gift Taxes	1,728	24,708	15,475	17,593
Customs Duties	7,270	72,128	62,501	84,834
Miscellaneous Receipts	18,149	119,660	104,006	134,678
Total Receipts	268,378	3,586,456	3,046,786	3,580,777
(On-Budget)	191,231	2,721,520	2,167,263	2,636,645
(Off-Budget)	77,147	864,936	879,522	944,132
udget Outlays				
Legislative Branch	391	4,800	4,881	6,376
Judicial Branch	662	7,621	7,601	8,700
Department of Agriculture	20,039	216,597	167,273	288,707
Department of Commerce	811	12,394	14,382	16,115
Department of DefenseMilitary Programs	48,948	653,852	627,393	712,398
Department of Education Department of Energy	14,781	152,071	151,739	231,993
Department of Health and Human Services	2,847 87,298	30,384 1,340,131	29,000 1,378,786	35,027 1,547,354
Department of Homeland Security	6,722	82,420	59,946	1,547,354
Department of Housing and Urban Development	3,828	28,589	31,076	55,836
Department of the Interior	1,175	13,784	14,759	17,656
Department of Justice	3,094	35,455	34,793	45,284
Department of Labor	30,582	389,487	443,336	552,567
Department of State	3,313	31,833	28,799	35,771
Department of Transportation	9,372	91,763	87,781	125,747
Department of the Treasury:		,		,
Interest on Treasury Debt Securities (Gross)	57,719	524,707	483,892	484,698
Other	65,880	1,087,906	647,279	1,197,069
Department of Veterans Affairs	10,502	212,582	197,670	235,938
Corps of Engineers	635	7,554	7,782	7,109
Other Defense Civil Programs	-2,199	53,198	60,467	68,280
Environmental Protection Agency	640	7,541	8,069	7,454
Executive Office of the President	36	393	377	473
General Services Administration	-296	-1,183	-122	2,148
International Assistance Programs	1,160	17,259	20,368	25,552
National Aeronautics and Space Administration	2,131	20,450	19,452	23,552
National Science Foundation	837	6,590	6,555	8,251
Office of Personnel Management	9,068	98,872	96,266	107,933
Small Business Administration	-17,950	319,954	575,452	372,320
Social Security Administration	95,726	1,092,771	1,056,912	1,199,226
Independent Agencies	2,376	14,040	19,946	35,010
Indistributed Offsetting Receipts: Interest	-12,242	-145,383	-131,539	10/ 102
Other	-12,242 -8,872	-145,383	-131,539 -96,278	-124,193 -203,609
Total Outlays	439,013	6,297,090	6,054,092	7,249,456
(On-Budget)	345,560	5,385,804	5,188,544	6,231,925
(Off-Budget)	93,453	911,286	865,548	1,017,531
Surplus (+) or Deficit (-)	-170,635	-2,710,635	-3,007,307	-3,668,679
(On-Budget)	-154,329	-2,664,284	-3,021,281	-3,595,280
(Off-Budget)	-16,306	-46,351	+13,974	-73,399
(OII-Duuger)	-10,300	-40,331	Ŧ13,9/4	-13,399

1 These estimates are based on the FY 2022 Budget, released by the Office of Management and Budget on May 28, 2021.

Note: Details may not add to totals due to rounding.

Table 4. Receipts of the U.S. Government, August 2021 and Other Periods

	This Month			Current Fiscal Year to Date			Prior Fiscal Year to Date		
Classification	Gross Receipts	Refunds (Deduct)	Receipts	Gross Receipts	Refunds (Deduct)	Receipts	Gross Receipts	Refunds (Deduct)	Receipts
Individual Income Taxes									
Withheld	127,495			1,378,998			1,160,949		
Presidential Election Campaign Fund	1			23			24		
Other	13,365			717,195			518,920		
Total Individual Income Taxes	140,861		123,847	2,096,215		1,829,589	1,679,893	232,709	1,447,18
Corporation Income Taxes	5,957	2,925	3,033	329,903	44,784	285,119	209,817	47,633	162,18
Social Insurance and Retirement Receipts:									
Employment and General Retirement:									
Federal Old-Age and Survivors Insurance Trust Fund:	05 400		05 400	700.004	0.040	700.004	740.004		740.00
Federal Insurance Contributions Act Taxes	65,199		65,199		3,310	729,381	710,921		710,92
Self-Employment Contributions Act Taxes Adjustments Attributable to Prior Years-FICA	749		749	36,264		36,264 -26,567	35,865 5,412		35,86 5,41
Adjustments Attributable to Prior Years-SECA				-20,307 251		-20,307 251	-325		-32
Total Federal Old-Age and Survivors Insurance Trust Fund	65,948		65,948	742,639		739,329	751,873		751,87
Federal Disability Insurance Trust Fund:			,	,	- /		- ,	;	- ,-
Federal Insurance Contributions Act Taxes	11,072		11,072	124,420	562	123,858	120,722		120,72
Self-Employment Contributions Act Taxes	127		127	,		6,160	6,088		6,08
Adjustments Attributable to Prior Years-FICA				4 400		-4,466	940		94
Adjustments Attributable to Prior Years-SECA				55		55	-101		-10
Total Federal Disability Insurance Trust Fund	11,199		11,199	126,168	562	125,606	127,649		127,64
Federal Hospital Insurance Trust Fund:									
Federal Insurance Contributions Act Taxes	22,480		22,480	254,481		254,481	246,206		246,20
Self-Employment Contributions Act Taxes	333		333	17,051		17,051	16,657		16,65
Receipts from Railroad Retirement Board				552		552			58
Adjustments Attributable to Prior Years-FICA				-6,982		-6,982			2,02
Adjustments Attributable to Prior Years-SECA				176		176			-5
Total Federal Hospital Insurance Trust Fund	22,813		22,813	265,278		265,278	265,418		265,41
Railroad Retirement:	004		000	0.050		0.000	0.577	74	0.50
Rail Pension and Supplemental Annuity	261 207	1	260 206	,		2,636 1,641	2,577 1,675	71 72	2,50
Social Security Equivalent Account				,		,			1,60
Total Employment and General Retirement	100,427	1	100,426	1,138,400	3,909	1,134,490	1,149,193	143	1,149,05
Unemployment Insurance:	5 440		E 440	44 740		44 740	04.000		04.00
Deposits by States	5,446 590		5,446 576			44,713 6,115	34,808 6,252	 117	34,80
Federal Unemployment Taxes Railroad Unemployment Taxes	90		578			111	0,252		6,13 8
Total Unemployment Insurance	6,045			51,073		50,939	41,140	117	41,02
Other Retirement:			0,001	01,010		00,000	,		,02
Federal Employees' RetirementEmployee Share	452		452	5,152		5,152	4,752		4,75
Non-Federal Employees Retirement	2		2	,		24	27		2
Total Other Retirement	454		454	5,176		5,176	4,778		4,77
Total Social Insurance and Retirement Receipts	106,926	15	106,911	1,194,649	4,043	1,190,606	1,195,111	260	1,194,85
Excise Taxes:			,		· · ·				
Miscellaneous Excise Taxes	2,173	204	1,969	29,264	7,024	22,240	24,990	8,091	16,89
Airport and Airway Trust Fund	1,428		1,428			10,315		17	9,13
Highway Trust Fund	4,055		4,012			31,859	34,704	375	34,32
Black Lung Disability Trust Fund	33		33	233		233	225		22
Total Excise Taxes	7,688	247	7,441	72,059	7,412	64,648	69,067	8,483	60,58
Estate and Gift Taxes	1,809	82	1,728	25,526	819	24,708	15,992	517	15,47
Customs Duties	7,799	528	7,270	78,601	6,473	72,128	68,711	6,210	62,50
Miscellaneous Receipts:									
Deposit of Earnings, Federal Reserve System	10,409		10,409	88,710		88,710	72,155		72,15
Universal Service Fund	740		740	8,515		8,515	7,610		7,61
All Other	7,001	1	6,999	22,447	13	22,434	24,269	27	24,24
Total Miscellaneous Receipts	18,150	1	18,149	119,672	13	119,660	104,033	27	104,00
Total Receipts	289,190	20,812	268,378	3,916,626	330,170	3,586,456	3,342,625	295,839	3,046,78
Total On-Budget	212,043	20,812	191,231	3,047,818	326,298	2,721,520	2,463,102	295,839	2,167,26
Total Off-Budget	77,147		77,147	868,808	3,872	864,936	879,522		879,52

Note: Details may not add to totals due to rounding.

... No Transactions

Classification Ordary Curray Solution Applicable Volume Outland Volume			This Month		Current	Fiscal Year	to Date	Prior	Date	
Sense 00 (") 00 014 1 1.84 888 Dota of Representatives 22 1.35 1.354 2 1.354 Joint Rems 2 2 23 23 23 23	Classification		Applicable Receipts	Outlays	Gross Outlays	Applicable Receipts	Outlays		Applicable Receipts	Outlays
Simula 00 (") 00 014 1 1 1 888 Loads I Representatives 125 (Branch:	•	•							
Josh Hermis 2 2 23 18 Congression Bodget Office 5 5 52		90) (**)	90	914	1	914	888	; 1	8
Capital Policie 36	epresentatives	125	5 (**)	125	1,358	2	1,356	1,354	2	1,3
Signal Budget Office 5 5 52 50 Likay of Congress 55 1 55 669 0 668 Congress 55 1 55 564		2	2	2	23		23	18		
Au-mine of the Capital Linking of Canges 36 (**) 38 669 (**) 669 662 Government Publishing Office 25	ice			36	453					4
Like yo f Compress 55 1 55 669 3 666 688 Government Accountability Office 55	-									
Government Publishing Office 25	•									
Government Accountability Office 55 584	0									
United States Tax Court 5 5 5 5 5 5 1 5 5 1 109 Propriets from the Public 1 -1 7 7 38 Offsetting Governmental Receipts 7 7 38 Ottes ting Governmental Receipts 7 7 38 Curst of Appeals, Distric Courts, and Other Judicial Branch 13 13 131 134 7 7.89 Services 134 134 134 134 134 134 134 134 134 134 134 134 134 134 134 134	-									1
Other Legislative Branch Agencies 7 7 7 7 7 7 1 10 <t< td=""><td></td><td></td><td></td><td></td><td></td><td></td><td></td><td></td><td></td><td>Ę</td></t<>										Ę
Proprietal receipts from the Public 1 34 34 35 Offsetting Governmental Receipts <			7							1
Initial-Judgiainy Transactions (*) (*) .	5									
Offesting Governmental Receipts	-									
State 393 2 391 4,840 41 4,800 4,926 udicial Branch: Supreme Court of the United States 8 8 97 97 89 Courts of Appeals, District Courts, and Other Judicial Services 650 13 613 7,801 7,800 Other 31 13 613 7,801 7,801 7,800 Other 31 13 613 7,801 7,800 Other 31 13 613 7,801 7,801 7,801 7,801 7,800 7,801 <t< td=""><td>•</td><td></td><td></td><td></td><td></td><td></td><td></td><td></td><td>(**)</td><td></td></t<>	•								(**)	
Supreme Court of the United States 8 8 97 97 89 Courts of Appeals, District Courts, and Other Judicial Services 650 650 7.801 7.801 7.800 Other 31 19 -19 613 613 599 Proprietary Receipts from the Public 19 -19 7.66 6644 Total-Judicial Branch 681 19 662 7.755 134 7.621 7.825 Suprement of Agriculture: 122 1.349 1.246 National Institute of Food and Agriculture: 133 133 1.09 103 103 Animal and Plant Health Inspection Service 22 183 1.315 1.213 1.232 1.209 Fod Safety and Inspection Service 22 5 59 59 59 59 59 59 59	-									
Supreme Court of the United States 8 8 97 97 89 Courts of Appeals, District Courts, and Other Judicial Services 650 650 7,801 7,801 7,800 Other 31 19 19 613 613 589 Proprietary Receipts from the Public 19 19 7,56	anch:									
Courts of Appeals, District Courts, and Other Judicial Services Services Services Other 31		8	3	8	97		97	89)	
Services 650 650 7,801 7,801 7,801 7,801 Orber 31 9 13 613 589 Proprietary Receipts from the Public 19 13 613 589 Total-Judical Branch 681 19 662 7,755 134 7,261 7,825 Applicational Research Service 122 1,349 1,249 7,801										
Proprietary Raceipts from the Public		650)	650	7,801		7,801	7,800		7,8
Initiabulgatary Transactions		31		31	613		613	589)	5
Total-Judicial Branch 681 19 662 7,755 134 7,621 7,825 Papartment of Agriculture:	Receipts from the Public		. 19	-19		. 134	-134		. 224	-2
Department of Agricultural Research Service 122 1,24 1,349 1,246 Agricultural Research and Education Activities 63 63 694 663 Extension Activities 63 63 694 4663 Extension Activities 46 472 493 Other Animal and Plant Health Inspection Service 13 1.3 109 109 103 Animal and Plant Health Inspection Service 82	tary Transactions	-8	3	-8	-756		-756			-6
Agricultural Research Service 122 1,349 1,349 1,349 National Institute of Food and Agriculture: 8 63	icial Branch	681	19	662	7,755	134	7,621	7,825	224	7,6
National Institute of Food and Agriculture: Research and Education Activities 63 63 694 694 663 Extension Activities 66 61 422 694 663 Other 13 13 109	t of Agriculture:									
Research and Education Activities 63 63 694 694 663 Extension Activities 46 47 472 472 493 Animal and Plant Health Inspection Service 133	Research Service	122	2	122	1,349		1,349	1,246	i	1,2
Extension Activities 46 46 472 493 Other 13 13 109 109 103 Animal and Plant Health Inspection Service 138 138 138 131 109 103 Food Safety and Inspection Service 22	stitute of Food and Agriculture:									
Other 13 13 109 109 103 Animal and Plant Health Inspection Service 138 138 1,315 1,315 1,215 1,273 Socid Safety and Inspection Service 82 82 979 979 975 Agricultural Marketing Service 166 166 1,832 979 975 Administrative and Operating Expenses 5 5 59 979 59 Federal Crop Insurance Corporation Fund -125 -464 339 6,704 692 6,012 12,406 Salaries and Expenses 116 116 986 70 (*') (*') (*') 117 2 2 2 2 2 2 2 2 2 1050 24,865 1041 117 17 2 11 <td></td> <td></td> <td></td> <td></td> <td></td> <td></td> <td></td> <td></td> <td></td> <td>6</td>										6
Animal and Plant Health Inspection Service 138 138 1,315 1,315 1,273 Food Safety and Inspection Service 22 82 979 979 975 Administrative and Operating Expenses 166 5 59 59 59 Administrative and Operating Expenses 5 5 59	Activities									4
Food Safety and Inspection Service 82 979 979 975 Agricultural Marketing Service 166 166 1,832 1,032 1,032 Agricultural Marketing Service 166 166 1,832 1,032 Administrative and Operating Expenses 5 5 59 59 59 Federal Crop Insurance Corporation Fund -125 -464 339 6,704 692 6,012 12,406 Farm Service Agency:										1
Agricultural Marketing Service 166 166 1,832 1,832 1,209 Risk Management Agency: 5 59 59 50 70 <t< td=""><td>· · · · · · · · · · · · · · · · · · ·</td><td></td><td></td><td></td><td></td><td></td><td></td><td></td><td></td><td>1,2</td></t<>	· · · · · · · · · · · · · · · · · · ·									1,2
Risk Management Agency: 5 5 59 59 59 Federal Crop Insurance Corporation Fund -125 -464 339 6,704 692 6,012 12,406 Farm Service Agency: (*) (*) 2 2 2 Salaries and Expenses 116 (*) 2 2 2 Agricultural Disaster Relief Fund (*) (*) (*) (*)										9
Administrative and Operating Expenses 5 5 59 59 59 Federal Crop Insurance Corporation Fund -125 -464 339 6,704 692 6,012 12,406 Farm Service Agency:	-	100		100	1,032		1,632	1,209		1,2
Federal Crop Insurance Corporation Fund -125 -464 339 6,704 692 6,012 12,406 Farm Service Agency: Salaries and Expenses 116 116 986 986 1,014 USDA Supplemental Assistance (*') (*') 2 2 2 Agricultural Disaster Relief Fund (*') (*') (*') (*') 2 2 2 Agricultural Credit Insurance Fund 314 511 -197 17,272 6,742 10,530 24,865 Other 1 1 1 143 192 Total-Farm Service Agency 441 511 -70 19,037 6,772 12,266 26,584 Natural Resources Conservation Service: 2 441 511 -70 19,037 6,772 12,266 26,584 Rutar Resources Conservation Service: 59 59 743 760 <t< td=""><td></td><td>2</td><td></td><td>5</td><td>50</td><td>1</td><td>50</td><td>50</td><td>1</td><td></td></t<>		2		5	50	1	50	50	1	
Farm Service Agency: 3 116 116 986 1.014 USDA Supplemental Assistance (*') (*') 2 2 2 Agricultural Disaster Relief Fund (*') (*') 2 2 2 Commodity Credit Corporation 314 511 -197 17,272 6,742 10,530 24,865 Tobacco Trust Fund 1 1 1 1 Agricultural Credit Insurance Fund 3 (*') 3 632 30 603 511 Other 8 8 143 143 192 Total-Farm Service Agency 441 511 -70 19,037 6,772 12,266 26,584 Natural Resources Conservation Operations 59 59 743 740 Farm Security and Rural Investment Programs 213 213 2,920 2,920 2,997 Rural Development 17										8,8
Salaries and Expenses 116 116 986 986 1,014 USD Supplemental Assistance (**) (**) 2 2 2 Agricultural Disaster Relief Fund (**) (**) 2 2.2 2 Agricultural Disaster Relief Fund (**) (**) 1 (**) 2 6.742 10.530 24.865 Tobacco Trust Fund 1 1 1 1 1 1 1 1 1 1 1 1 1 1 1 1 1 1 1 1 1 1 1 1 1 1 1 1 1 1 1 1 1 1 1 1 1 1 1 1					0,704		0,012	12,400		0,0
USDA Supplemental Assistance (**) (**) 2 2 2 Agricultural Disaster Relief Fund (**) (**) (**) (**) (**) (**) (**) (**) (**) (**) (**) 1 1 (**) (**) 3 632 30 603 511 Other 3 (**) 3 632 30 603 511 Other 8 8 143 143 192 Natural Resources Conservation Service: 2 2441 511 -70 19,037 6,772 12,266 26,584 Natural Resources Conservation Service: 59 57 743 743 760 Farm Security and Rural Investment Programs 213 57 160 24,238 Rural Development 7 27 -21 495 350 146 531 Rural Housing Insurance Fund </td <td></td> <td>116</td> <td>2</td> <td>116</td> <td>086</td> <td>•</td> <td>986</td> <td>1 01/</td> <td></td> <td>1,0</td>		116	2	116	086	•	986	1 01/		1,0
Agricultural Disaster Relief Fund (**) (**)	•									1,0
Commodity Credit Corporation 314 511 -197 17,272 6,742 10,530 24,865 Tobacco Trust Fund 1 1 1 1 1 1 1 1 1 <	• •									(
Tobacco Trust Fund 1 1 1 1 Agricultural Credit Insurance Fund 3 (**) 3 632 30 603 511 Other 8 8 143 143 192 Total-Farm Service Agency 441 511 -70 19,037 6,772 12,266 26,584 Natural Resources Conservation Service:									7,798	17,0
Agricultural Credit Insurance Fund 3 (**) 3 632 30 603 511 Other 8 8 143 143 192 Total-Farm Service Agency 441 511 -70 19,037 6,772 12,266 26,584 Natural Resources Conservation Service: 59 59 743 743 760 Conservation Operations 59 59 743 743 760 Farm Security and Rural Investment Programs 213 57 160 324 238 Rural Development 57 57 160 160 210 Rural Housing Insurance Fund 7 27 -21 495 350 146 531 Rental Assistance Program 109 16 131 12,266 1,072 Other 63 3 60 581 46 535 553 Foreign Agricultural Service: 217										,.
Other 8 8 143 143 192 TotalFarm Service Agency 441 511 -70 19,037 6,772 12,266 26,584 Natural Resources Conservation Service: 59 59 743 743 760 Farm Security and Rural Investment Programs 213 213 2,920 2,920 2,997 2,997 Other 17 17 324 324 238 Rural Development 57 57 160 160 210 Rural Housing Insurance Fund 7 27 -21 495 350 146 531 Rental Assistance Program 109 109 1,236 1,072 0ther Rural Utilities Service: 1 3 479 61 418 2,269 Other 63 3 60 581 46 535 <t< td=""><td>al Credit Insurance Fund</td><td>3</td><td></td><td>3</td><td>632</td><td></td><td>603</td><td></td><td></td><td></td></t<>	al Credit Insurance Fund	3		3	632		603			
Natural Resources Conservation Service: 59 743 743 760 Conservation Operations 59 213 2,920 2,920 2,997 Other 17 17 324 324 238 Rural Development 57 57 160 324 238 Rural Housing Service: 57 160 160 210 Rural Housing Insurance Fund 7 27 -21 495 350 146 531 Rental Assistance Program 109 16 191 191 162 Rural Electrification and Telecommunications Fund 4 1 3 479 61 418 2,269 Other 63 3 60 581 46 535 553 Foreign Agricultural Service 217 217 2,079 2,079 2,006 Food and Nutrition Assistance Prog		8	`	8	143		143	192		1
Conservation Operations 59 59 743 743 760 Farm Security and Rural Investment Programs 213 213 2,920 2,920 2,997 Other 17 17 324 324 238 Rural Development 57 57 160 324 238 Rural Housing Service: 57 160 160 210 Rural Housing Insurance Fund 7 27 -21 495 350 146 531 Rental Assistance Program 109 109 1,236 1,236 1,072 Other 16 16 191 191 162 Rural Electrification and Telecommunications Fund 4 1 3 479 61 418 2,269 Other 63 3 60 581 46 535	m Service Agency	441	511	-70	19,037	6,772	12,266	26,584	7,834	18,7
Conservation Operations 59 59 743 743 760 Farm Security and Rural Investment Programs 213 213 2,920 2,920 2,997 Other 17 17 324 324 238 Rural Development 57 57 160 324 238 Rural Housing Service: 57 160 160 210 Rural Housing Insurance Fund 7 27 -21 495 350 146 531 Rental Assistance Program 109 109 1,236 1,236 1,072 Other 16 16 191 191 162 Rural Electrification and Telecommunications Fund 4 1 3 479 61 418 2,269 Other 63 3 60 581 46 535	sources Conservation Service:		:							
Other 17 17 324 324 238 Rural Development 57 57 160 160 210 Rural Housing Service: 57 160 160 210 Rural Housing Insurance Fund 7 27 -21 495 350 146 531 Rental Assistance Program 109 109 1,236 1,236 1,072 Other 16 16 191 191 162 Rural Utilities Service: 16 191 191 162 Rural Electrification and Telecommunications Fund 4 1 3 479 61 418 2,269 Other 63 3 60 581 46 535 553 Foreign Agricultural Service 217 217 2,079 2,079 2,006		59)	59	743		743	760)	7
Rural Development 57 57 160 160 210 Rural Housing Service: Rural Housing Insurance Fund 7 27 -21 495 350 146 531 Rental Assistance Program 109 109 1,236 1,236 1,072 Other 16 16 191 191 162 Rural Electrification and Telecommunications Fund 4 1 3 479 61 418 2,269 Other 63 3 60 581 46 535 553 Foreign Agricultural Service 217 217 2,079 2,079 2,006 Food and Nutrition Service: Supplemental Nutrition Assistance Program 14,777 14,777 120,813 120,813 76,957 Child Nutrition Programs 1,766 1,766 24,014 24,014 21,669	•									0.0
Rural Housing Service: Rural Housing Insurance Fund 7 27 -21 495 350 146 531 Rental Assistance Program 109 109 1,236 1,236 1,072 Other 16 16 191 191 162 Rural Utilities Service: 16 191 191 162 Rural Electrification and Telecommunications Fund 4 1 3 479 61 418 2,269 Other 63 3 60 581 46 535 553 Foreign Agricultural Service 217 217 2,079 2,079 2,006 Food and Nutrition Service: 217 217 2,079 2,079 2,006 Supplemental Nutrition Assistance Program 14,777 14,777 120,813 120,813 76,957 Child Nutrition Programs 1,766 1,766 24,014 24,014		17		17	324		324	238		2
Rural Housing Insurance Fund 7 27 -21 495 350 146 531 Rental Assistance Program 109 109 1,236 1,236 1,072 Other 16 16 191 191 162 Rural Utilities Service: 16 191 191 162 Rural Electrification and Telecommunications Fund 4 1 3 479 61 418 2,269 Other 63 3 60 581 46 535 553 Foreign Agricultural Service 217 217 2,079 2,079 2,006 Food and Nutrition Service: 214,777 120,813 120,813 76,957 Supplemental Nutrition Assistance Program 1,766 1,766 24,014 24,014 21,669	elopment	57		57	160		160	210)	2
Rental Assistance Program 109 109 1,236 1,236 1,072 Other 16 16 191 191 162 Rural Utilities Service: 16 191 191 162 Rural Electrification and Telecommunications Fund 4 1 3 479 61 418 2,269 Other 63 3 60 581 46 535 553 Foreign Agricultural Service 217 217 2,079 2,079 2,006 Food and Nutrition Service: 14,777 120,813 120,813 76,957 Child Nutrition Programs 1,766 1,766 24,014 24,014 21,669										
Other 16 16 191 191 162 Rural Utilities Service: Rural Electrification and Telecommunications Fund 4 1 3 479 61 418 2,269 Other 63 3 60 581 46 535 553 Foreign Agricultural Service 217 217 2,079 2,079 2,006 Food and Nutrition Service: 14,777 120,813 120,813 76,957 Child Nutrition Programs 1,766 1,766 24,014 24,014 21,669	-									1
Rural Utilities Service: Rural Electrification and Telecommunications Fund 4 1 3 479 61 418 2,269 Other 63 3 60 581 46 535 553 Foreign Agricultural Service 217 217 2,079 2,079 2,006 Food and Nutrition Service: 500	sistance Program						-			1,0
Rural Electrification and Telecommunications Fund 4 1 3 479 61 418 2,269 Other 63 3 60 581 46 535 553 Foreign Agricultural Service 217 217 2,079 2,079 2,006 Food and Nutrition Service: 5 5 5 5 5 5 Supplemental Nutrition Assistance Program 14,777 14,777 120,813 120,813 76,957 Child Nutrition Programs 1,766 1,766 24,014 24,014 21,669	-	16	б	16	191		191	162		1
Other 63 3 60 581 46 535 553 Foreign Agricultural Service 217 217 2,079 2,079 2,006 Food and Nutrition Service: 217 14,777 120,813 120,813 76,957 Supplemental Nutrition Programs 1,766 1,766 24,014 24,014 21,669					4=-		440	0.000	500	
Foreign Agricultural Service 217 217 2,079 2,079 2,006 Food and Nutrition Service:	ctrification and Telecommunications Fund									
Food and Nutrition Service: 14,777 14,777 120,813 120,813 76,957 Supplemental Nutrition Assistance Program 1,766 1,766 24,014 24,014 21,669	rightural Sonvice									
Supplemental Nutrition Assistance Program 14,777 14,777 120,813 120,813 76,957 Child Nutrition Programs 1,766 1,766 24,014 24,014 21,669		21/		217	2,079		2,079	2,006		2,0
Child Nutrition Programs 1,766 1,766 24,014 24,014 21,669				==	105 -					
	č		•							76,9
Special Supplemental Nutrition Program for Women,	-	1,766)	1,766	24,014	·	24,014	21,669		21,6
Infonto and Children (WIC) 400 4.505 4.500		100	,	400	4 505		4 505	4 500		
Infants, and Children (WIC) 492 492 4,565 4,565 4,596										4,5
Other 190 190 1,186 724 TotalFood and Nutrition Service 17,224 17,224 150,578 150,578 103,946										7 103,9

[\$ millions]

		[\$ millio	nsj						
Classification		This Month			t Fiscal Year	to Date		Fiscal Year to	o Date
Classification	Gross Outlays	Applicable Receipts	Outlays	Gross Outlays	Applicable Receipts	Outlays	Gross Outlays	Applicable Receipts	Outlays
Department of Agriculture: - Continued									
Forest Service:									
National Forest System	146		146	,					1,734
Capital Improvement and Maintenance	20 723		20			208			433
Wildland Fire Management Forest Service Permanent Appropriations	123		10			3,764 387			2,158 433
Other	134		134			1,289			070
TotalForest Service	1,042		1,042	,		7,352			5,437
Other	227					26,279			14,584
Proprietary Receipts from the Public	(**)					-1,637			
Intrabudgetary Transactions	6		6			185			71
TotalDepartment of Agriculture	20,214	175	20,039	226,222	9,625	216,597	179,907	7 12,635	167,273
Department of Commerce:				- /	-,	-,	- ,	,	- , -
Economic Development Administration	55		55	703	3	703	302	2	302
Bureau of the Census	120								
International Trade Administration	55	i	55	491		491	466	6	466
National Oceanic and Atmospheric Administration	492	! (**)	491	5,248	3 15	5,233	5,186	6 5	5,182
National Institute of Standards and Technology	80)	80	1,036	;	1,036	969	9	969
National Telecommunications and Information Administration	15	. ,	15		. ,	1,608		. ,	
Other	7								
Proprietary Receipts from the Public									
Intrabudgetary Transactions	-2		-2			-2		1	-2
Offsetting Governmental Receipts TotalDepartment of Commerce	823	()	(**) 811	12,482					
•	023	14	011	12,402	. 00	12,554	14,400		14,302
Department of DefenseMilitary Programs:									
Military Personnel: Department of the Army	3,466	:	3,466	61,471		61,471	56,347	7	56,347
Department of the Navy	2,327		2,327	49,421		49,421			46,753
Department of the Air Force	2,752		0.750			00.444			
Defense Agencies				9,845		0.045			0.505
TotalMilitary Personnel	8,545		8,545	159,181		159,181	148,274		148,274
Operation and Maintenance:									
Department of the Army	5,753		5,753	66,416	;	66,416	67,398	в	67,398
Department of the Navy	5,814		5,814	61,596	;	61,596	59,759	9	59,759
Department of the Air Force	5,283		5,283	58,252		58,252	54,930	D	54,930
Defense Agencies	7,140		7,140			73,943	69,74	5	69,745
TotalOperation and Maintenance	23,991		23,991	260,207		260,207	251,832	2	251,832
International Reconstruction and Other Assistance:									
Department of the Army	(**)		(**)	1		1	(**)	(**)
Procurement:									
Department of the Army	2,418					23,415			
Department of the Navy	4,650		4,650			52,063			48,680
Department of the Air Force	3,210		3,210			44,312			46,486
Defense Agencies	487					107.010			
TotalProcurement	10,765		10,765	127,942		127,942	125,53	/	125,537
Research, Development, Test, and Evaluation:	0.000		0.000	44.045		44.045	44.00	4	44.004
Department of the Army	-2,228 1,484		-2,228			11,815			11,224
Department of the Navy Department of the Air Force	3,134		0.404			17,862 42,004			17,457 40,326
Defense Agencies	2,073		0.070			00.044		^	04.050
TotalResearch, Development, Test, and Evaluation	4,463		4 400			04.405			90,363
Military Construction:			,	- ,		- ,	/	-	,
Department of the Army	98	J	98	1,498	3	1,498	1,859	9	1,859
Department of the Navy	195		405			0.404			4 000
Department of the Air Force	170		470			4 740			4 704
Defense Agencies	320		000			0.004			0.740
TotalMilitary Construction	783		700			0.544			8,288
Family Housing:									
Department of the Army	44	·	44	509)	509	409	9	409
Department of the Navy	60		00			394			300
Department of the Air Force	24			293		293	308	в	
Defense Agencies	76	;	76	124	۰	124	13 [.]	1 (**)	131
Revolving and Management Funds:									

Revolving and Management Funds:

		This Month		Current	t Fiscal Year	to Date	Prior Fiscal Year to Date		
Classification	Gross Outlays	Applicable Receipts	Outlays	Gross Outlays	Applicable Receipts	Outlays	Gross Outlays	Applicable Receipts	Outlays
Department of DefenseMilitary Programs: - Continued									
Department of the Navy	-1		-1	21		21	343	3	34
Defense Agencies:						2.	010	· ·····	0.
Working Capital Fund	81		81	3,362		3,362	2,764	l	2,76
Other	17		17			-255			2,. 8
Allowances				(**)		(**)	45		4
Trust Funds:				()		()			
Department of the Army	1		1	12		12	10)	1
Department of the Navy	2		2	28	۰	28	22	2	2
Department of the Air Force	(**))	(**)	23		23	2		
Defense Agencies	57	·	57	436	;	436	384	۰ ۱	38
Proprietary Receipts from the Public:									
Department of the Army		. 286	-286		. 305	-305		13	1
Department of the Navy		1	1		. 176	-176		. 41	-4
Department of the Air Force		5	5		. 55	-55		. 72	-7
Defense Agencies		. 159	-159		. 1,288	-1,288		. 871	-87
Intrabudgetary Transactions:									
Department of the Army	(**)		(**)			-4			-4
Department of the Navy	459		459	436					-2
Department of the Air Force	16		16			-10			-7
Defense Agencies	4	۰	4	-30		-30	-81		-6
Offsetting Governmental Receipts:								_	
Department of the Army		. (**)	(**)		. 1	-1			-
Defense Agencies									-50
TotalDepartment of DefenseMilitary Programs	49,388	439	48,948	655,677	1,825	653,852	628,868	3 1,475	627,39
Department of Education:									
Office of Elementary and Secondary Education:									
Accelerating Achievement and Ensuring Equity	1,487	·	1,487	15,040		15,040	14,952	2	14,95
Impact Aid	10)	10	1,489		1,489	1,465	5	1,46
Education Improvement Programs	470)	470			4,378	4,330)	4,33
Other	7,562		7,562			40,846	10,358		10,35
TotalOffice of Elementary and Secondary Education	9,530)	9,530	61,752		61,752	31,105	5	31,10
Office of Innovation and Improvement	116	i	116	798		798	805	5	80
Office of English Language Acquisition	47	·	47	627	·	627	642		64
Office of Special Education and Rehabilitative Services:									
Special Education	1,020		1,020			11,710	11,936		11,93
Rehabilitation Services and Disability Research	241		241	2,636			2,839		2,83
Special Institutions for Persons with Disabilities	27		27			252			22
Office of Vocational and Adult Education	149		149	1,659		1,659	1,577		1,57
Office of Postsecondary Education:									
Higher Education	219		219				2,122	2	2,12
Other	(**)		(**)	1,970		,	313		30
TotalOffice of Postsecondary Education	219) (**)	219	4,145	2	4,142	2,435	5 3	2,43
Office of Federal Student Aid:		·							
Student Financial Assistance	3,135	;	3,135	23,548		23,548	24,499)	24,49
Student Aid Administration	192	2	192	1,658		1,658	1,613	3	1,61
Federal Student Loan Reserve Fund				-54		-54	-68	3	-6
Federal Direct Student Loans				42,498		42,498	72,349)	72,34
Federal Family Education Loans	-4	۰	-4	2,733		2,733	12,972	2	12,97
Other	10) (**)	10	155	2	153	39	9 5	3
TotalOffice of Federal Student Aid	3,334	. (**)	3,333	70,538	2	70,536	111,404	4 5	111,39
Institute of Education Sciences	45	5	45	501		501	522	2	52
Departmental Management	50)	50	575	i	575	527	·	52
Other	44	۰	44	281		004	257		25
Proprietary Receipts from the Public		. 32	-32		3,417	-3,417		. 12,532	-12,53
Intrabudgetary Transactions	-7	·	-7	17	·	17	8	3	
TotalDepartment of Education	14,814	32	14,781	155,492	3,422	152,071	164,279	12,540	151,73
Department of Energy:			·	·		-			
National Nuclear Security Administration:	447	,	447	4 005		1.005	4 050)	4.01
Naval Reactors	117 1,041		117 1,041	1,325 11,376					1,35
			1.041	11.3/6		11.3/6	10.308	3	10,30
Weapons Activities Defense Nuclear Nonproliferation	167		167			1,747	1,850		1,85

Table 5. Outlays of the U.S. Government, August 2021 and Other Periods - Continued [\$ millions]

		[\$ millio							
Classification		This Month			Fiscal Year	to Date	Prior	Fiscal Year to	o Date
Classification	Gross Outlays	Applicable Receipts	Outlays	Gross Outlays	Applicable Receipts	Outlays	Gross Outlays	Applicable Receipts	Outlays
Department of Energy: - Continued	I		1			1			
Environmental and Other Defense Activities:									
Defense Environmental Cleanup	562		562	5,623		5,623	5,48	1	5,481
Other Defense Activities	89		89			810	84		846
Defense Nuclear Waste Disposal	(**)		(**)	1		1		1	1
Energy Programs:	-								
Science	528		528	6,079		6,079	5,53	3	5,533
Energy Supply	136		136	1,688		1,688	1,72	1	1,721
Energy Efficiency and Renewable Energy	194		194	1,997	·	1,997	1,87	1	1,871
Fossil Energy Research and Development	56		56	633		633	59	5	595
Uranium Enrichment Decontamination and Decommissioning									
Fund	44		44			707	78		784
Advanced Technology Vehicles Manufacturing Loan Program Title 17 Innovative Technology Loan Guarantee Program	(**) 3		(**)	18 321		18 321	13	4	ے 138
Other	15					762	75		655
TotalEnergy Programs	976					12,206	11,40		11,299
Power Marketing Administration	444			· · ·		-92	· · · · ·		-46
Departmental Administration	31						22		-40
Proprietary Receipts from the Public		70			4 745	-1,715			-1,216
Intrabudgetary Transactions	-183		-183			-1,552	-1,49		-1,490
TotalDepartment of Energy	3,275			· · · · · · · · · · · · · · · · · · ·		30,384	33,92		29,000
Department of Health and Human Services:			_,				00,02	.,	_0,000
Food and Drug Administration	418	1	417	3,928	7	3,921	3,46	3 8	3,455
Health Resources and Services Administration	1,248		1,248			12,730	10,78		10,781
Indian Health Service	593		593			9,176	5,81		5,819
Centers for Disease Control and Prevention	1,172		1,172			10,167	7,60		7,602
National Institutes of Health	3,348		3,348	35,476	;	35,476	32,87	6	32,876
Substance Abuse and Mental Health Services Administration	487		487	5,228		5,228	4,76	0	4,760
Agency for Healthcare Research and Quality	17		17	299		299	30	3	303
Centers for Medicare and Medicaid Services:									
Grants to States for Medicaid	44,719		44,719	475,299		475,299	417,24	0	417,240
Payments to Health Care Trust Funds	32,531		32,531	404,104		404,104	355,66		355,661
Children's Health Insurance Fund	1,362		1,362				15,34		15,345
State Grants and Demonstrations	70		70	323		323	30	1	301
Federal Hospital Insurance Trust Fund:									
Benefit Payments	15,115		15,115			316,208	370,56		370,560
Administrative Expenses	242		242			3,048	2,95		2,958
TotalFederal Hospital Insurance Trust Fund	15,357		15,357	319,257		319,257	373,51		373,517
Health Care Fraud and Abuse Control	251		251	1,938		1,938	1,75	3	1,753
Federal Supplementary Medical Insurance Trust Fund:								_	
Benefit Payments	17,001		17,001	372,233		372,233	378,75		378,759
Administrative Expenses	271		271	3,507		3,507	3,63	0	3,630
Medicare Prescription Drugs: Benefit Payments	64		64	90,153		90,153	81,81	1	81,814
TotalFederal Supplementary Medical Insurance Trust	04		04	90,153		90,103	01,01	4	01,014
Fund	17,336		17,336	465,893		465,893	464,20	2	464,202
Other	65		65			4,680	4,20		4,200
TotalCenters for Medicare and Medicaid Services	111,691		111,691	1,686,044		1,686,044	1,632,21	9	1,632,219
Administration for Children and Families:			4 4 4 4	44.00		44.001	45.00	^	45.000
Temporary Assistance for Needy Families	1,440 72		1,440			14,264	15,32		15,320
Contingency Fund Payments to States for Child Support Enforcement and	12		72	549		549	59	o	596
Family Support Programs	280		280	3,000		3,000	3,18	2	3,182
Low Income Home Energy Assistance	312		312			4,033	3,58		3,581
Refugee and Entrant Assistance	-95		-95			4,642	1,77		1,770
Child Care Entitlement to States	295		295			2,909	2,70		2,704
Payments to States for the Child Care and Development									
Block Grant	1,757		1,757	10,546		10,546	6,49	9	6,499
Social Services Block Grant	180		180	1,430		1,430	1,52	0	1,520
Children and Families Services Programs	1,001		1,001	11,998		11,998	11,13	6	11,136
Payments to States for Foster Care and Adoption									
Assistance	709		709			8,833	8,11		8,111
Other	35		35		· · · · · · · · · · · · · · · · · · ·	508	50		506
TotalAdministration for Children and Families	5,987		5,987	62,712		62,712	54,92	5	54,925

		This Month		Current Fiscal Year to Date			Prior I	Fiscal Year to	Date
Classification	Gross Outlays	Applicable Receipts	Outlays	Gross Outlays	Applicable Receipts	Outlays	Gross Outlays	Applicable Receipts	Outlays
Pepartment of Health and Human Services: - Continued	100		400	0.450		0.450	0.004		
Administration for Community Living	198		198	2,453		2,453	2,231		2,2
Departmental Management	8,354		8,354	67,258		67,258	107,486		107,4
Other	-19		-19	783		783			8
Proprietary Receipts from the Public		13,656	-13,656		151,556	-151,556		128,369	-128,3
Intrabudgetary Transactions: Payments for Health Insurance for the Aged:									
Federal Supplementary Medical Insurance Trust Fund	-32,155		-32,155	-383.114		-383,114	-331,411		-331,4
Payments for Tax and Other Credits:	52,100		02,100	000,114		000,114	001,411		001,4
Federal Hospital Insurance Trust Fund	-376		-376	-21,043		-21,043	-24,261		-24,2
Other	-7		-7	-401		-401	-485		-4
TotalDepartment of Health and Human Services	100,955		87,298	1,491,695		1,340,131	1,507,163		1,378,7
-	100,333	13,037	07,230	1,431,033	131,304	1,340,131	1,507,105	120,377	1,570,7
epartment of Homeland Security:	105		105	1 010		1 010	1 500		1 5
Departmental Management and Operations	185		185	1,912		1,912	,		1,5
Citizenship and Immigration Services	356		356	3,863		3,863	4,051		4,0
United States Secret Service	191 62		191 62	2,403		2,403	2,337		2,3 6,6
Transportation Security Administration Immigration and Customs Enforcement	690		62 690	6,460 7,483		6,460 7,483	6,628		
U.S. Customs and Border Protection	1,397		1,396	16,356		16,343	7,350 15,258		7,3 15,2
United States Coast Guard	760		760						
National Protection and Programs Directorate	160		160	11,112 1,620		11,112 1,620	10,593 1,784		10,5 1,7
-	100		100	1,020		1,020	1,704		1,7
Federal Emergency Management Agency:	-								
State and Local Programs	1		1	11		11	159		1
Firefighter Assistance Grants	2		2	46		46			1
Disaster Relief	3,657		3,657	39,892		39,892			18,0
National Flood Insurance Fund	73		-136	1,505		-354	1,686	,	-2
Other .	101		101	1,215		1,215	1,178		1,1
TotalFederal Emergency Management Agency	3,833		3,625	42,669		40,809	21,216		19,3
Science and Technology	56		56	686		686			7
Domestic Nuclear Detection Office	38		38	354		354	271		2
Other	47		47	494		494	446		4
Proprietary Receipts from the Public			178			-1,015			-1,0
Intrabudgetary Transactions	-29		-29	-44		-44	40		
Offsetting Governmental Receipts			-992		10,061	-10,061			-9,3
TotalDepartment of Homeland Security	7,746	1,024	6,722	95,368	12,948	82,420	72,282	12,336	59,9
Department of Housing and Urban Development:									
Public and Indian Housing Programs:									
Tenant Based Rental Assistance	2,181		2,181	23,172		23,172	,		22,3
Housing Certificate Fund	1		1	20		20			1
Public Housing Capital Fund	137		137	1,933		1,933	2,031		2,0
Public Housing Operating Fund	423		423	4,753		4,753	4,188		4,1
Revitalization of Severely Distressed Public Housing							_		
(Hope VI)	1		1	1		1	2		
Native American Housing Block Grant	59		59	746		746			5
Other	38		38	161		161	180		1
TotalPublic and Indian Housing Programs	2,839		2,839	30,786		30,786	29,389		29,3
Community Planning and Development:									
Housing Opportunities for Persons with AIDS	34	·	34	349		349	292		2
Community Development Fund	658		658	6,035		6,035	4,771		4,7
Home Investment Partnership Program	73		73	790		790	752		7
Neighborhood Stabilization Program	(**)		(**)	15		15			
Homeless Assistance Grants	345		345	2,877		2,877	2,012		2,0
Other	13		13	238		238			2
TotalCommunity Planning and Development	1,124		1,124	10,304		10,304	8,045		8,0
Housing Programs: Credit Accounts:									
FHA-Mutual Mortgage Insurance Fund, Program Account	g		9	3,081		3,081	1,322		1,3
FHA-Mutual Mortgage Insurance Capital Reserve Account	-973		-973	-28,564		-28,564	-18,427		-18,4
FHA-Mutual Mortgage and Cooperative Housing Insurance		(++)	(**)	-	3	(**)	4.0		
				2	3	(**)	12	14	
Fund, Liquidating Account	1 007	. ,	(**)	1 007		. ,			-
Fund, Liquidating Account FHA-General and Special Risk Fund, Program Account	1,997		1,997	1,997		1,997	792		7
Fund, Liquidating Account		·							7

		This Month		Current	Fiscal Year	to Date	Prior	Fiscal Year to	o Date
Classification	Gross Outlays	Applicable Receipts	Outlays	Gross Outlays	Applicable Receipts	Outlays	Gross Outlays	Applicable Receipts	Outlays
epartment of Housing and Urban Development: - Continued									
HUD Project-Based Rental Assistance	1,141		1,141	12,395		12,395	11,790		11,7
Home Ownership Preservation Equity Fund			.,	(**)		(**)			,.
Housing for the Elderly	68		68			692			6
Housing for Persons with Disabilities	18		18			400			1
Other Assisted Housing Programs	5		5			59			
Other	4		3				57		
TotalHousing Programs	2,274		2,253	-9,984			-3,495		
Government National Mortgage Association:		:	,	- /		-,	-,		- / -
Guarantees of Mortgage-Backed Securities	-3	s (**)	-3	-8	(**)	-8	356	; 1	3
Management and Administration	144	()	-3		. ,				1,6
Other	20		20	,		400			
Proprietary Receipts from the Public:	20		20	103		103	130		
FHA-General and Special Risk Fund		2,523	-2,523		3,333	-3,333		4,324	-4,3
Other		,	-2,525		740			, 400	
Intrabudgetary Transactions	(**)		(**)	-2		0			
Offsetting Governmental Receipts		0	-2		45				-
TotalDepartment of Housing and Urban Development	6,399	2,571	3,828	33,077	4,488	28,589	36,141	5,065	31,0
Department of the Interior:									
Land and Minerals Management:									
Bureau of Land Management:									
Management of Lands and Resources	58		58	,		,	,		,
Other	13	4	10	314	61	253	336	5 54	2
Bureau of Ocean Energy Management	11		11	118		118	111		1
Office of Surface Mining Reclamation and Enforcement	35		35			781	1,944		1,9
TotalLand and Minerals Management	117	4	113	2,229	61	2,167	3,422	54	3,3
Water and Science:									-
Bureau of Reclamation:									
Water and Related Resources	90)	90	901		901	1,004		1,00
Other	25	; 9	16	537	295	242	593	211	38
Central Utah Project	1		1	27		27	31		;
United States Geological Survey	103		103	1,110		1,110	1,052		1,0
TotalWater and Science	220	9	211	2,575	295	2,280	2,681	211	2,4
Fish and Wildlife and Parks:	-								
United States Fish and Wildlife Service	222		222	2,653		2,653	2,679		2,6
National Park Service	300		300						3,12
TotalFish and Wildlife and Parks	522		522		1		5,805		5,8
Indian Affairs:			-	- ,		- , -	-,	:	- / -
Bureau of Indian Affairs and Bureau of Indian Education	240	1	240	2,392	(**)	2,392	2,863	; (**)	2,80
TotalIndian Affairs	240		240				-		2,80
	240		240	2,552	()	2,002	2,000	()	2,00
Departmental Offices:	100		100	4 050		1 050	4.047		4.0
Mineral Leasing and Associated Payments	199		199			500			-
Other	34		34						
Insular Affairs	12		12						
Office of the Special Trustee for American Indians	8		8			4 050	97		1.0
Department-Wide Programs	267		267	1,950			1,671		1,6
TotalDepartmental Offices	520		520						
Other	186		186						1,3
Proprietary Receipts from the Public		. 584	-584		5,600	-5,600		4,859	-4,8
Intrabudgetary Transactions	-33		-33	-104	(**)	-104	-220	1	-2
TotalDepartment of the Interior	1,772	597	1,175	19,742	5,958	13,784	19,884	5,125	14,7
epartment of Justice:					:				
General Administration	-9		-9	891		891	800)	8
Legal Activities and U.S. Marshals:			5	001		001	000		U
General Legal Activities	187	,	187	2,517		2,517	2,163		2,1
United States Attorneys	215		215			2,115			2,0
United States Marshals Service	122		122			4 050			4.0
Assets Forfeiture Fund	107		107						2,2
Other	234		234			0.000			
Federal Bureau of Investigation	775		775			0.050			9,0
Drug Enforcement Administration	217		217						9,04 2,55
	217	·	217	2,040		∠,040	2,008		2,0
Bureau of Alcohol, Tobacco, Firearms, and Explosives	121		121	1,311		1,311	1,241		1,24

[\$	millions]	

Classification Groups Output Applicable output Output Output Output Output Speciable output Output Applicable output Output Outpu Output Output <th></th> <th></th> <th>This Month</th> <th></th> <th>Current</th> <th>Ficaal Vaar</th> <th>to Data</th> <th>Drior</th> <th>Ficaal Vaar t</th> <th>Data</th>			This Month		Current	Ficaal Vaar	to Data	Drior	Ficaal Vaar t	Data
Office of Justice Program: State and Lucab Regrammed Pacing Services 15 1,176	Classification		Applicable	Outlays	Gross	Applicable		Gross	Applicable	Outlays
Office of Justice Programs 155 1.75 1.76 1.76 1.76 1.76 1.76 1.76 1.76 1.76 1.76 1.76 1.76 1.76 1.76 1.76 1.76 1.76 1.76 1.76 1.77 1.44 1.77 1.76 1.77 1.76 1.76 1.77 1.77 1.76 1.77	Department of Justice: - Continued	1								
Commung Queried Policing Services 20	-									
Chronik Volumin Fund 253	5	155	;	155	1,176		1,176	1,664		1,664
Other 138 mm 138 800 mm 000 770 mm Proprietal Receipts from the Public mm 6 4 mm 570 mm 1162 728 mm 728 <td></td> <td></td> <td></td> <td></td> <td></td> <td></td> <td></td> <td></td> <td></td> <td>144</td>										144
Other 102	Crime Victims Fund	253	3	253	2,384		2,384	2,426		2,426
Proprietally Receipts from the Public	Other	138	3	138	809		809	779		779
Intraductions -79 -79 126 126 208 Total-Department of Justice 3,225 131 3,694 37,260 1,805 35,455 35,855 2,158 37 Employment and Training Administration: Training adfinition (FO) (See American 33 33 344 345 1,458 1,459 20,357 27,37 2	Other	102	2	102	728		728	704	·	704
Offenting Geomemetal Receipts	Proprietary Receipts from the Public		. 6	-6		570	-570		1,162	-1,162
Total-Department of Justice 3.225 131 3.094 37.290 1.405 35.455 35.855 2.158 35.955 Employment and Training adfiministrator. Training adfiministrator. 321 3.098 3.068 3.016 3.016 3.016	Intrabudgetary Transactions	-79)	-79	126		126	208		208
Department of Labor: Encloyment of Transing Administration: Training and Employment Services 321 3.068 3.014	Offsetting Governmental Receipts		. 74	-74		862	-862		700	
Ernployment and Training Administration: 321 321 3088	TotalDepartment of Justice	3,225	5 131	3,094	37,260	1,805	35,455	36,951	2,158	34,793
Training and Employment Services 221 3.088 3.014	Department of Labor:									
Office of Job Corps 137	Employment and Training Administration:									
Community Service Employment To Oklar Americans 33	Training and Employment Services	321		321	3,068		3,068	3,014	·	3,014
Federal Additional Userphysement Compensation 22 196 196 288	Office of Job Corps	137		137	1,456		1,456	1,456		1,456
Federal Additional Unemployment Compensation 14.552 157,909 157,909 267,357	Community Service Employment for Older Americans			33	354		354	358		358
Program-Recovery Act 14.552 157.009 157.009 157.009 267.357		22		22	196		196	268		268
State Unemployment Insurance and Employment Service -522 -166 214										
Operations 522		14,552		14,552	157,909		157,909	267,357		267,357
Pergram Administration										
Program Administration 16 16 102 101	•	-522		-522						214
Unamployment Trust Fund: Federal-State Unemployment Burents 14.484 213,549 213,549 169,689 169 State Unemployment Benefits 14.484 213,549										95,283
Federal-State Unemployment Insurance: State Unemployment Sepanses 14.484 213.549 160.689 163 State Administrative Expenses 1.075	Program Administration	16	3 <u></u>	16	102		102	101		101
State Unemployment Benefits 14,484	Unemployment Trust Fund:									
State Administrative Expenses 1,075 1,075 1,075 6,646 6,646 3,459										
Federal Administrative Expenses 12										169,689
Other (*) (*) 15										3,459
Total-Unemployment Trust Fund 15.571	·									440
Other 8 8 620 -231 Total=Employment and Training Administration 30.138 30.138 603.651 603.651 514.410 544 Pension Benefit Guaranty Corporation 601 840 -239 6,373 8,028 -1,655 5,991 12,783 -4 Office of Workers' Compensation Programs: Special Benefits 217 79 79 9 6.01 540 542 1.552 1.456 54 54 54 51 58 54 51 58 56 533 523										2
TotalEmployment and Training Administration 30,138	TotalUnemployment Trust Fund			15,571	220,683		220,683	173,590		173,590
Pension Benefit Guaranty Corporation 601 840 -239 6,373 8,028 -1,655 5,991 12,783 -4 Office of Workers' Compensation Programs: Special Benefits 217 217 79 79 9 5 Special Benefits Disability Trust Fund 170 170 1,562 1,562 1,456 5 Black Lung Disability Trust Fund 15 15 182 182 190 Other 21 21 320 324 58 529 50 50 50 50 50 50 50 50 50 50 50 50 50 50 50 50 50 50 50 50 50 50 50 50 50 50 <td>Other</td> <td></td> <td><u> </u></td> <td>8</td> <td>620</td> <td></td> <td>620</td> <td>-231</td> <td></td> <td>-231</td>	Other		<u> </u>	8	620		620	-231		-231
Office of Workers' Compensation Programs: 217 217 79 79 79 9 Special Benefits 1,562 1,562	TotalEmployment and Training Administration	30,138	3	30,138	603,651		603,651	541,410		541,410
Special Benefits 217 217 79 79 9 Energy Employees Occupational Illness Compensation Fund 170 170 1.562 1.562 1.456 58 Black Lung Disability Trust Fund 15 162 21 21 320	Pension Benefit Guaranty Corporation	601	840	-239	6,373	8,028	-1,655	5,991	12,783	-6,791
Energy Employees Occupational Illness Compensation Fund 170 1,562 1,562 1,456 1 Special Benefits for Disability Trust Fund 15 15 182 190 16 182 190 170 1,562 15 58	Office of Workers' Compensation Programs:									
Special Benefits for Disabled Coal Miners 4 4 51 58 Black Lung Disability Trust Fund 15 15 182 182 190 Wage and Hour Division 31 31 274 222 Cocupational Safety and Health Administration 57 57 538 538 529 Mine Safety and Health Administration 24 24 349 522 500 Departmental Management 49 47 7 7 7 Other 22	Special Benefits	217	·	217	79		79	g		9
Black Lung Disability Trust Fund 15 15 182 182 190 Other 21 21 320 320 324 Wage and Hour Division 31 31 274 274 252 Occupational Safety and Health Administration 57 538 538 529 Departmental Management 24 47 522 522 500 Other 22 47 522 303 309 Other 22 22 303 7 7 Intrabudgetary Transactions 26 7 7 7 94 Department of Labor 31,422 841 30,582 397,522 8,035 389,487 456,125 12,789 442	Energy Employees Occupational Illness Compensation Fund	170)	170	1,562		1,562	1,456		1,456
Other 21 21 320 320 324 Wage and Hour Division 31 31 274 274 252 Occupational Safety and Health Administration 57 57 538 538 538 529 Mine Safety and Health Administration 24 24 349 338 Bureau of Labor Statistics 47 47 522 522 500 Departmental Management 49 47 49 394 491 Other 22 22 7 7 7 7 7 7 7 7 7 7 7 7 7 7	Special Benefits for Disabled Coal Miners	4	۰	4	51		51	58		58
Wage and Hour Division 31 31 274 274 252 Occupational Safety and Health Administration 57 57 538 538 529 Mine Safety and Health Administration 24 24 349 528 500 Bureau of Labor Statistics 47 47 522 522 500 Departmental Management 49 49 394 491 7 Other 22 1 -1 7	Black Lung Disability Trust Fund	15	;	15	182		182	190		190
Occupational Safety and Health Administration 57 57 538 538 529 Mine Safety and Health Administration 24 24 349 338 Bureau of Labor Statistics 47 47 522 500 Departmental Management 49 47 522 303 57 5.7.2 522 500 Other 22 1 -1 7 7 7 Intrabudgetary Transactions 26 26 -217,076 -217,076 95,732	Other	21		21	320		320	324	·	324
Mine Safety and Health Administration 24 24 349 338 Bureau of Labor Statistics 47 47 522 500 Departmental Management 49 49 394 491 Other 22 22 303 303 309 Proprietary Receipts from the Public 1 -1 7 7 Intrabudgetary Transactions 26 26 -217,076 217,076 -95,732 94 Opartment of State: 31,422 841 30,582 397,522 8,035 389,487 456,125 12,789 442 Department of State: 7 7 7 7 7 7 7 7 7 7 <td>•</td> <td>31</td> <td></td> <td>31</td> <td>274</td> <td></td> <td>274</td> <td>252</td> <td></td> <td>252</td>	•	31		31	274		274	252		252
Bureau of Labor Statistics 47 47 522 500 Departmental Management 49 49 394 394 491 Other 22 22 303 7 7 7 Proprietary Receipts from the Public 1 -1 7 -7 7 Intrabudgetary Transactions 26 26 -217,076 -217,076	Occupational Safety and Health Administration	57		57	538		538	529		529
Departmental Management 49 49 394 394 491 Other 22 22 303 303 309 Proprietary Receipts from the Public 1 -1 7 -7 7 Intrabudgetary Transactions 26 26 -217,076 -217,076 -95,732 -96 Total-Department of Labor 31,422 841 30,582 397,522 8,035 389,487 456,125 12,789 443 Department of State: 7 7	Mine Safety and Health Administration	24	۰	24	349		349	338		338
Other 22 22 303 303 309 Proprietary Receipts from the Public 1 -1 7 -7 7 Intrabudgetary Transactions 26 26 -217,076 7 -95 Total-Department of Labor 31,422 841 30,582 397,522 8,035 389,487 456,125 12,789 442 Department of State:	Bureau of Labor Statistics	47		47	522		522	500		500
Proprietary Receipts from the Public 1 -1 7 -7 7 Intrabudgetary Transactions 26 26 -217,076 -217,076 -95,732 -95 TotalDepartment of Labor 31,422 841 30,582 397,522 8,035 389,487 456,125 12,789 443 Department of State: 949 8,362 8,362 7,821 7 Educational and Cultural Exchange Programs 447 47 486 486 564 7 Payment to Foreign Service Retirement and Disability Fund 159 159 425 7 Foreign Service Retirement and Disability Fund 85 159 31,27 3,127 3,127 14,062 14,769 14	Departmental Management	49)	49	394		394			491
Intrabudgetary Transactions 26 26 -217,076 -217,076 -95,732 -96 TotalDepartment of Labor 31,422 841 30,582 397,522 8,035 389,487 456,125 12,789 443 Department of State: Administration of Foreign Affairs: 949 8,362 8,362 7,821 77 Educational and Cultural Exchange Programs 47 477 486 486 564 78 Payment to Foreign Service Retirement and Disability Fund 85 159 1013 1,489 47 Foreign Service Retirement and Disability Fund 85 159 159 425 Other 35 35 3,127 31,479 140 International Organizations and Conferences 692 692 2,932 <th< td=""><td>Other</td><td>22</td><td>2</td><td></td><td></td><td></td><td></td><td></td><td></td><td>309</td></th<>	Other	22	2							309
TotalDepartment of Labor 31,422 841 30,582 397,522 8,035 389,487 456,125 12,789 443 Department of State: Administration of Foreign Affairs:										
Department of State: Administration of Foreign Affairs: Diplomatic and Consular Programs 949 949 8,362 7,821 7 Educational and Cultural Exchange Programs 47 47 486 564 Embassy Security, Construction, and Maintenance 422 422 1,013 1,489 Payment to Foreign Service Retirement and Disability 159 159 425 Foreign Service Retirement and Disability Fund 85 85 935 935 921 Other 35 35 3,127 3,127 3,549 34 International Organizations and Conferences 692 692 2,932 3,932 3,437 36 International Organizations and Conferences 692 692 2,932 3,932 3,437 36 Migration and Refugee As	Intrabudgetary Transactions	26	<u> </u>	26	-217,076		-217,076	-95,732		-95,732
Administration of Foreign Affairs: Diplomatic and Consular Programs 949 949 8,362 8,362 7,821 7 Educational and Cultural Exchange Programs 47 47 486 486 564 Embassy Security, Construction, and Maintenance 422 422 1,013 1,013 1,489 1 Payment to Foreign Service Retirement and Disability 159 159 425 Foreign Service Retirement and Disability Fund 85 85 935 3,127 3,549 Other 35 1,539 14,082 14,082 14,769 14 International Organizations and Conferences 692 692 2,932 2,932 3,437 3 Global Health and Child Survival 1,095 1,095 12,084 8,318 3 3 3 3 3 3 </td <td>TotalDepartment of Labor</td> <td>31,422</td> <td>841</td> <td>30,582</td> <td>397,522</td> <td>8,035</td> <td>389,487</td> <td>456,125</td> <td>12,789</td> <td>443,336</td>	TotalDepartment of Labor	31,422	841	30,582	397,522	8,035	389,487	456,125	12,789	443,336
Diplomatic and Consular Programs 949 949 8,362 8,362 7,821 7 Educational and Cultural Exchange Programs 47 47 486 486 564 6 Embassy Security, Construction, and Maintenance 422 422 1,013 1,013 1,489 6 Payment to Foreign Service Retirement and Disability 159 159 425 6 Foreign Service Retirement and Disability Fund 85 159 3,127 3,549 6 Other 35 1,539 14,082 14,082 14,769 14 International Organizations and Conferences 692 692 2,932 2,932 3,437 3 Global Health and Child Survival 1,095 150 3,932	Department of State:									
Educational and Cultural Exchange Programs 47 47 486 486 564 Embassy Security, Construction, and Maintenance 422 422 1,013 1,013 1,489 1 Payment to Foreign Service Retirement and Disability 159 159 425 Foreign Service Retirement and Disability Fund 85 85 935 935 921 Other 35 35 3,127 3,127 3,549 14 International Organizations and Conferences 692 692 2,932 2,932 3,437 3 Global Health and Child Survival 1,095 1095 12,084 8,318 4 4 Migration and Refugee Assistance 150 150 3,932 3,932 3,251 3	Administration of Foreign Affairs:									
Embassy Security, Construction, and Maintenance 422 422 1,013 1,013 1,489 1 Payment to Foreign Service Retirement and Disability 159 159 425 Foreign Service Retirement and Disability Fund 85 85 935 935 921 Other 35 35 3,127 3,127 3,549 14 International Organizations and Conferences 692 692 2,932 2,932 3,437 3 Global Health and Child Survival 1,095 1,095 12,084 8,318 8 Migration and Refugee Assistance 150 150 3,932 3,932 3,251 3	Diplomatic and Consular Programs	949)	949	8,362		8,362	7,821		7,821
Payment to Foreign Service Retirement and Disability Fund 159 425 Foreign Service Retirement and Disability Fund 85 85 935 935 921 Other 35 35 3,127 3,127 3,549 14 TotalAdministration of Foreign Affairs 1,539 159 14,082 14,769 14 International Organizations and Conferences 692 692 2,932 2,932 3,437 35 Global Health and Child Survival 1,095 1,095 12,084 8,318 36 Migration and Refugee Assistance 150 150 3,932 3,932 3,251 37	Educational and Cultural Exchange Programs	47		47	486		486	564	·	564
Fund 159 159 425 Foreign Service Retirement and Disability Fund 85 85 935 935 921 Other 35 35 3,127 3,127 3,549 14 TotalAdministration of Foreign Affairs 1,539 1,539 14,082 14,082 14,769 14 International Organizations and Conferences 692 692 2,932 2,932 3,437 35 Global Health and Child Survival 1,095 1,095 12,084 8,318 68 Migration and Refugee Assistance 150 150 3,932 3,932 3,251 3	Embassy Security, Construction, and Maintenance	422	2	422	1,013		1,013	1,489		1,489
Foreign Service Retirement and Disability Fund 85 85 935 935 921 Other 35 35 3,127 3,127 3,549 14 TotalAdministration of Foreign Affairs 1,539 1,539 14,082 14,769 14 International Organizations and Conferences 692 692 2,932 2,932 3,437 14 Global Health and Child Survival 1,095 1,095 12,084 8,318 8 Migration and Refugee Assistance 150 150 3,932 3,932 3,251 3					159		159	425		425
Other 35 35 3,127 3,127 3,549 35 TotalAdministration of Foreign Affairs 1,539 1,539 14,082 14,082 14,769 14 International Organizations and Conferences 692 692 2,932 2,932 3,437 35 Global Health and Child Survival 1,095 1,095 12,084 8,318 68 Migration and Refugee Assistance 150 150 3,932 3,932 3,251 35				05			005			921
TotalAdministration of Foreign Affairs 1,539 1,539 14,082 14,082 14,769 14 International Organizations and Conferences 692 692 2,932 2,932 3,437 3 Global Health and Child Survival 1,095 1,095 12,084 8,318 8 Migration and Refugee Assistance 150 150 3,932 3,932 3,251 3							0.407			3,549
International Organizations and Conferences 692 692 2,932 2,932 3,437 32 Global Health and Child Survival 1,095 1,095 12,084 12,084 8,318 8 Migration and Refugee Assistance 150 150 3,932 3,932 3,251 3			· · · · · · · · · · · · · · · · · · ·							14,769
Global Health and Child Survival 1,095 1,095 12,084 12,084 8,318 8 Migration and Refugee Assistance 150 150 3,932 3,932 3,251 3	·			000			0.000			3,437
Migration and Refugee Assistance 150 150 3,932 3,932 3,251 3				4 005			40.004			-
			`							8,318
										3,251 954
Andean Counterdrug Programs 120 903 903 904										954 (**)

		[\$ million This Month	·	Curren	Fiscal Year	to Date	Prior	Fiscal Year to	Date
Classification	Gross Outlays	Applicable Receipts	Outlays	Gross Outlays	Applicable Receipts	Outlays	Gross	Applicable	Outlays
	Outlays	Receipts		Outlays	Receipts		Outlays	Receipts	
epartment of State: - Continued Other	50)	50	578		578	495	i	4
Proprietary Receipts from the Public		044	-241		4 040	-1,913		4 050	-1,9
ntrabudgetary Transactions	-99)	-99	-846		-846			-4
TotalDepartment of State	3,554	241	3,313	33,747	1,913	31,833	30,751	1,952	28,7
epartment of Transportation:									
Office of the Secretary	138	3	138	1,112		1,112	1,000		1,0
Federal Aviation Administration:									
Operations	-2		-2	678		678	252		
Airport and Airway Trust Fund:				=		=	=		-
Grants-In-Aid for Airports	629 222	、	629 222			5,601	5,118		5,
Facilities and Equipment Research, Engineering, and Development	14		14	,		2,424 142		•	2,
Trust Fund Share of FAA Operations	850		850			9,322			9,
TotalAirport and Airway Trust Fund	1,714		1,714			17,489			17,
Other			80						10,3
TotalFederal Aviation Administration	1,793			· · ·		,	· · ·		27,
Federal Highway Administration:	1,790		1,102	0 1,000	10	01,040	27,013	20	21,
Highway Trust Fund:									
Federal-Aid Highways	4,470)	4,470	38,374		38,374	40,664		40,
Other	(**)		(**)	6		6			- ,
Other Programs	325		325	17,007	·	17,007	1,806		1,8
TotalFederal Highway Administration	4,795	;	4,795	55,387	·	55,387	42,473		42,4
Federal Motor Carrier Safety Administration	69)	69	534	·	534	555		
National Highway Traffic Safety Administration	91		91	978	۰	978	893	۰۰۰۰۰ I	;
Federal Railroad Administration: Capital and Debt Service Grants to the National Railroad									
Passenger Corporation Other			 105	5,095		5,095	1 3,309		3,3
TotalFederal Railroad Administration	105		105			5,095			3,3
Federal Transit Administration:				0,000		0,000	0,010		0,
Formula Grants	-1		-1	ç		9	8		
Capital Investment Grants	144		144			1,726			1,9
Transit Formula Grants	647	·	647	6,857	·	6,857		·	8,
Other	1,476	;	1,476	12,086	i	12,086	11,417	·	11,4
TotalFederal Transit Administration	2,266	3	2,266	20,677		20,677	22,038		22,0
Maritime Administration	86		84	761	7	754	594	- 1	Ę
Other	31	()	30				441		4
Proprietary Receipts from the Public		3	3		. 65	-65		1,176	-1,
Intrabudgetary Transactions: Payment from the General Fund, Highway Trust Fund				12 600	1	12 600			
Other	 -1		 -1	-13,600		-13,600 -14,005			-10,0
Offsetting Governmental Receipts		(++)	(**)			-145			-10,0
TotalDepartment of Transportation	9,373								87,7
• •			5,512	32,031	214	31,703	03,121	1,540	07,1
Department of the Treasury: Departmental Offices:									
Exchange Stabilization Fund	5	5 1	4	63	11,748	-11,684	11,564	214	11,3
Housing and Economic Recovery Programs	(**)		(**)						,.
Troubled Asset Relief Program	-43		-43			344	630		(
ESF - Economic Stabilization Program	1		1	243	۰	243	19,181		19,1
Air Carrier Worker Support	26	ii	26	30,743		30,743	26,771		26,
Coronavirus Relief Fund	29,007		29,007			240,309		;	149,4
Emergency Capital Investment Program	965		965			1,030			
Emergency Rental Assistance	208		208			33,236			
Transportation Services	1,138 206		1,138			1,139			1
Other	206)	206	2,202		2,202	1,473		1,4
Bureau of the Fiscal Service:				4 0.07		4 007	0.405		<u>_</u>
Payment to the Resolution Funding Corporation	 76	、	 76	1,367 850		1,367 850			2,
Financial Agent Services Claims, Judgements, and Relief Acts	153		153			8,034			4,
Other	41		40						4,
TotalBureau of the Fiscal Service	270		269				9,828		9,8
				.,		,,	,,		-2,0

Dorioda ~ . .

		[\$ million	13]	Current	Eiseal Vac-	to Data	Dria	Fienal Voor to	Date
Classification	Gross Outlays	This Month Applicable Receipts	Outlays	Gross Outlays	Fiscal Year Applicable Receipts	to Date Outlays	Gross	Fiscal Year to Applicable	Outlays
	Outlays	Receipts	-	Outlays	Receipts		Outlays	Receipts	· ·
Department of the Treasury: - Continued									
Alcohol and Tobacco Tax and Trade Bureau:	,	`	0	440		440	440	、	
Salaries and Expenses Internal Revenue Collections for Puerto Rico	50		9 50			110 484	110 436		11 43
Bureau of Engraving and Printing			2			53	430		40
United States Mint	278		-211	4,627		-713	3,361		-32
Internal Revenue Service:				,-	-,-		- ,	- /	
Taxpayer Services	257	7	257	2,937	·	2,937	2,388	3	2,38
Enforcement	377		377	4,520		4,520	4,324		4,32
Operations Support	400		400	4,322		4,322	4,093		4,09
Build America Bond Payments, Recovery Act	152	2	152	2,804	·	2,804	1,913	3	1,91
Refundable Premium Tax Credits and Cost Sharing									
Reductions	6,065	5	6,065	56,562		56,562	45,542		45,54
Payment Where Earned Income Credit Exceeds Liability for									
Tax	2,997		2,997	59,641		59,641	57,048		57,04
Payment Where Child Tax Credit Exceeds Liability for Tax	17,611		17,611	63,012		63,012	27,533		27,53
Payment Where American Opportunity Tax Credit Exceeds	110	h	110	2 900		2 000	2 750	,	0.75
Liability for Tax	110 298		110 298	3,899 2,816		3,899	2,750 2,702		2,75 2,70
Refunding Internal Revenue Collections, Interest Other	¹ 6,47		6,479			2,816 586,438	289,875		289,87
TotalInternal Revenue Service	34,745		34,745			786,951	438,169		438,16
	83		75			372	970		41
Comptroller of the Currency		o o	73	973		572	970		41
Interest on the Public Debt:									
Interest on Treasury Debt Securities (Gross): Public Issues (Accrual Basis)	40,335		40,335	356,325		356,325	334,470	1	334,47
Special Issues (Cash Basis)	40,330		40,335	168,382		168,382	149,423		149,42
TotalInterest on Treasury Debt Securities (Gross)	57,719		57,719	524,707		524,707	483,892		483,89
TotalInterest on the Public Debt	57,719		57,719	524,707		524,707	483,892		483,89
		:	· · · · · · · · · · · · · · · · · · ·	· · · · · · · · · · · · · · · · · · ·	:		· · · · · · · · · · · · · · · · · · ·		
Other	11		11	124		124	111		11
Proprietary Receipts from the Public Intrabudgetary Transactions	-185		-298 -185	-2,221		-4,809 -2,221	-2,282		-6,02 -2,28
			123,599	,			,		,
TotalDepartment of the Treasury	124,397	/ 90	123,399	1,635,114	22,501	1,612,613	1,141,655	10,484	1,131,17
Department of Veterans Affairs:		<u>`</u>	40	4.40		440	400	`	40
Joint DOD-VA Medical Facility Demonstration Fund Veterans Health Administration:	4()	40	442		442	429	,	42
Veterans Choice Fund, Veterans Health Administration	(**)	(**)	-76		-76	1,300)	1,30
Medical Services	7,164		7,164	76,818		76,818	66,955		66,95
Medical Support and Compliance	634		634	7,163		7,163	6,906		6,90
Medical Facilities	55		551	6,069		6,069	5,795		5,79
Other	-34		55			730	1,127		75
Benefits Programs:	-								
Public Enterprise Funds:									
Housing Accounts	(**) (**)	(**)	-1	5	-6	1	8	-
Other	53		-203	303	1,580	-1,276	742	2 1,680	-93
Compensation and Pensions	1,125	;	1,125	105,391		105,391	100,091		100,09
Readjustment Benefits	533	3	533	10,843		10,843	11,694	·	11,69
Veterans Housing Benefit Program Fund	7'	I	71	700		700	99)	9
Insurance Funds:									
National Service Life	40		40			508	568		56
Veterans Special Life	15		14			138	175		11
Other Trick D	1(10			115	113		11
TotalBenefits Programs	1,847	257	1,590	118,050	1,637	116,413	113,483	3 1,749	111,73
Departmental Administration:		、 、							_
Construction	139		139			961	972		97
Information Technology Systems	566		566			5,019	4,530		4,53
General Operating Expenses	43	()	43			3,516	3,039	. ,	3,03
Other Proprietory Receipts from the Public:	178	3	178	2,607		2,607	2,016	j	2,01
Proprietary Receipts from the Public: National Service Life		. 1	4		22	-22		. 25	-2
Other			-1 -444		=	-22 -7,036			 -6,75
Intrabudgetary Transactions	-14		-444	-22		-7,030			-0,75
		614	10 502			212 582	206 567	-	197.67

614

.....

10,502

182

221,599

2,611

9,018

.....

212,582

2,611

206,567

2,449

8,898

.....

197,670

2,449

11,116

182

Total--Department of Veterans Affairs

Corps of Engineers: Construction

Table 5. Outlays of the U.S. Government, August 2021 and Other Periods - Continued [\$ millions]

		This Month		Current	Eisaal Vaar	to Doto	Prior	Ficaal Vaar te	Data
Classification	Gross Outlays	This Month Applicable Receipts	Outlays	Gross Outlays	Fiscal Year Applicable Receipts	Outlays	Gross Outlays	Fiscal Year to Applicable Receipts	Outlays
Corps of Engineers: - Continued	•		•						
Operation and Maintenance	188		188	2,450		2,450	2,45	5	2,455
Flood Control and Coastal Emergencies	35	;	35	583	s	583	686		686
Harbor Maintenance Trust Fund	194		194	1,297	·	1,297	1,215	5	1,215
Rivers and Harbors Contributed Funds	34	·	34	442	!	442	493	3	493
Other	113		113	1,455		1,455	1,174	1	1,174
Proprietary Receipts from the Public		. 110	-110		1,285	-1,285		. 690	-690
Intrabudgetary Transactions	(**)		(**)	(**)		(**)		1	1
TotalCorps of Engineers	745	110	635	8,839	1,285	7,554	8,472	2 690	7,782
Other Defense Civil Programs:		:							
Military Retirement:									
Payment to Military Retirement Fund	·····			98,106	i	98,106	91,873	3	91,873
Military Retirement Fund	434		434	57,781		57,781	57,090)	57,090
Retiree Health Care:									
Payment to Department of Defense Medicare-Eligible Retiree Health Care Fund				6,983		6,983	6,637	·	6,637
Department of Defense Medicare-Eligible Retiree Health									
Care Fund	610		610	10,469		10,469	9,86	I	9,861
Educational Benefits	7		7	145	i	145	174	1	174
Other	27	·	27	353		353	282	2	282
Proprietary Receipts from the Public		. 1	-1		. 28	-28		. 32	-32
Intrabudgetary Transactions	-3,277	·	-3,277	-120,611		-120,611	-105,417	7	-105,417
TotalOther Defense Civil Programs	-2,198	1	-2,199	53,226	28	53,198	60,499	32	60,467
Environmental Protection Agency:									
Science and Technology	59		59	676	i	676	650	3	656
Environmental Programs and Management	206	i	206	2,371		2,371	2,299)	2,299
State and Tribal Assistance Grants	259)	259	3,373	·	3,373	3,769)	3,769
Payment to the Hazardous Substance Superfund				1,153		1,153	1,077	7	1,077
Hazardous Substance Superfund	110)	110	1,246	i	1,246	1,369)	1,369
Other	42	2 2	40	216	5 56	160	274	1 55	219
Proprietary Receipts from the Public		. 27	-27		. 250	-250		. 248	-248
Intrabudgetary Transactions	-5	i	-5	-1,163		-1,163	-1,047	7	-1,047
Offsetting Governmental Receipts		. 2	-2		. 26	-26		. 26	-26
TotalEnvironmental Protection Agency	671	31	640	7,872	331	7,541	8,397	7 328	8,069
Executive Office of the President:									
The White House	6	;	6	57	·	57	55	5	55
Office of Management and Budget	8		8	98	i	98	97	7	97
Unanticipated Needs	4	·	4	24	·	24	18	3	18
Other	18		18	214			246	§	246
Proprietary Receipts from the Public	·····	. (**)	(**)		. ,			. (**)	(**)
Intrabudgetary Transactions	(**)		(**)	(**)		(**)	-4(-4(
TotalExecutive Office of the President	36	i (**)	36	393	(**)	393	377	7 (**)	377
General Services Administration:									
Real Property Activities	-101		-101	-845	·	-845	-136	б	-136
Supply and Technology Activities	-179		-179	-462	!	-462	-129		-129
General Activities	12		12	234	·	234	233	3	233
Proprietary Receipts from the Public		. 28	-28		. 97	-97		. 74	-74
Intrabudgetary Transactions	-1		-1	-14		-14			-16
TotalGeneral Services Administration	-268	28	-296	-1,086	97	-1,183	-48	3 74	-122
International Assistance Programs:									
Millennium Challenge Corporation	66	i	66	629		629	54	7	547
International Security Assistance:									
Foreign Military Financing Program	47		47	4,926	;	4,926	5,974	1	5,974
Economic Support Fund	290		290	1,554		4 55 4			4,263
Other	166		99	980					
Proprietary Receipts from the Public		007	-607		007			04	-61
TotalInternational Security Assistance	503		-171	7,460					
Multilateral Assistance:	-								
Contribution to the International Development									
Association				1,001		1,001	1,097	7	1,097
									1,477
Other	413		413	1.128		1.128	1.47		
	413		413 413	1,128		1,128			2,574

		This Month		Current	Fiscal Year	to Date	Prior	Fiscal Year to	o Date
Classification	Gross Outlays	Applicable Receipts	Outlays	Gross Outlays	Applicable Receipts	Outlays	Gross Outlays	Applicable Receipts	Outlays
nternational Assistance Programs: - Continued									
Development Assistance Program	217		217	,		2,109			2,3
Assistance for Europe, Eurasia and Central Asia	70		70			579			5
International Disaster Assistance	454		454						4,3
Operating Expenses	185		185			1,318			1,2
Other	-331		-331	2,430		2,429		=0	
Proprietary Receipts from the Public			-1			-2,056			-
Intrabudgetary Transactions	-1 594		-1 593	-4 11,518		-4 9,461	-3 8,943		8,7
TotalAgency for International Development		· ·	093	11,516	2,057	9,401	0,943	104	0,7
Overseas Private Investment Corporation:	(**)		(**)	10		10	45		
Overseas Private Investment Corporation Accounts	(**)		(**) (**)	13 13		13 13			
TotalOverseas Private Investment Corporation									
Peace Corps	30) 1	29	319	3	316	396	5 1	3
Military Sales Program:	0.040		0.040	04 470		04 470	00 740		00.7
Foreign Military Sales Trust Fund	2,640		2,640	31,172		31,172			33,7
Other	12	0.050	9						26.6
Proprietary Receipts from the Public Other			-2,656			-32,969 -152			-36,6 -3
	495		237						
TotalInternational Assistance Programs	4,754	3,594	1,160	54,044	36,785	17,259	58,183	37,815	20,3
lational Aeronautics and Space Administration:									
Science	677		677	6,118		6,118			6,0
Aeronautics	74		74			701	757		7
Exploration	669		669			5,781	4,733		4,7
Cross Agency Support	304		304	2,780		2,780			2,5
Space Operations	298		298			3,644			4,0
Other	107		107	1,428		1,428			1,3
Proprietary Receipts from the Public			(**)						
Intrabudgetary Transactions	(**)		(**)	-1		-1			(
TotalNational Aeronautics and Space Administration	2,131	(**)	2,131	20,451	2	20,450	19,472	20	19,4
lational Science Foundation:									
Research and Related Activities	689		689			5,269			5,1
Education and Human Resources	109		109			817			8
Other	42		42			537			5
Proprietary Receipts from the Public			-4						-
TotalNational Science Foundation	840) 4	837	6,623	32	6,590	6,583	27	6,5
office of Personnel Management:									
Government Payment for Annuitants, Employees Health and									
Life Insurance Benefits	1,150		1,150			12,443			12,0
Postal Service Retiree Health Benefits Fund	340		340	,		3,700			3,5
Civil Service Retirement and Disability Fund	7,625		7,625	84,721		84,721	83,643		83,6
Employees Life Insurance Fund	296					-1,054			-9
Employees and Retired Employees Health Benefits Fund	5,327		420						-1,0
Other	12		12			345			1
Proprietary Receipts from the Public		. 1	-1		55	-55		. 4	
Intrabudgetary Transactions: Postal Service Contributions				-1,021		-1,021	-1,150		-1,1
Civil Service Retirement and Disability Fund:				-1,021		-1,021	-1,100		-1,1
Other	-3	3	-3	-35		-35	-34		-
TotalOffice of Personnel Management	14,747		9,068			98,872			
_		3,000	3,000	157,027		30,012	152,051		50,2
mall Business Administration:	264		004	1 000		1 690	C 45	(**)	6
Salaries and Expenses Business Loans Program	264 2,723		264	1,689		1,689		. ,	6 521 5
5	3,775		2,723 3,775			296,148 7,544			531,5
Disaster Loans Program Other	2,948	. ,			. ,			. ,	24,4 20,0
Proprietary Receipts from the Public			-27,655			-27,750			
Intrabudgetary Transactions	-3		-27,055			0			-1,1
TotalSmall Business Administration	9,707		-17,950			319,954			575,4
		21,001		041,120		010,004	010,002		
ocial Security Administration:)	00	24 700		24 700	20 57		20 5
Payments to Social Security Trust Funds	22		22			34,788			39,5
Supplemental Security Income Program	562		562	55,101		55,101	55,634	• •••••	55,6
Federal Old-Age and Survivors Insurance Trust Fund									
(Off-Budget):									
Benefit Payments	83,139		83,139			899,527			860,4
Administrative Expenses	328	3	328						3,4
Payment to Railroad Retirement Account				4,792		4,792	4,844	·	4,8
TotalFederal Old-Age and Survivors Insurance Trust									
Fund (Off-Budget)	83,466	i	83,466	907,901		907,901	868,665	i	868,6

		This Month		Current	Fiscal Year	to Date	Prior	Fiscal Year to	Date
Classification	Gross Outlays	Applicable Receipts	Outlays	Gross Outlays	Applicable Receipts	Outlays	Gross Outlays	Applicable Receipts	Outlays
Social Security Administration: - Continued									
Federal Disability Insurance Trust Fund (Off-Budget):									
Benefit Payments	11,676	i	11,676	129,244	·	129,244	132,456	ii	132,45
Administrative Expenses	220)	220	2,436		2,436	2,271		2,27
Payment to Railroad Retirement Account				107		107	144	۰	14
TotalFederal Disability Insurance Trust Fund (Off-Budget)	11,896	i	11,896	131,788		131,788	134,871		134,87
Other	3		3	186		186	443	3	44
Proprietary Receipts from the Public:									
On-Budget		. 200	-200		2,180	-2,180		2,579	-2,57
Off-Budget		. 2	-2		26	-26		. 122	-12
Intrabudgetary Transactions:									
Off-Budget ³	-22		-22	-34,787		-34,787	-39,576	i	-39,57
TotalSocial Security Administration	95,928	201	95,726	1,094,976	2,206	1,092,771	1,059,614	2,701	1,056,91
ndependent Agencies									
Broadcasting Board of Governors	93		93			729	709		70
Bureau of Consumer Financial Protection	42		42			618	454		4
Corporation for National and Community Service	96		96		、 /	864	867		86
Corporation for Public Broadcasting				0.40		640	540		54
District of Columbia:				040		010	0+0		0-
Courts	24	. (**)	24	286	(**)	286	290)	29
General and Special Payments	38		38			605	648		
Equal Employment Opportunity Commission	33	. ,	32			358	361		
Export-Import Bank of the United States	6		6			704	182		
Federal Communications Commission:			•						
Universal Service Fund	736	i	736	7,934	·	7,934	7,487	·	7,48
Other	357					2,415	2,135		
Federal Deposit Insurance Corporation:			002	_,		2,0	2,100		,
Deposit Insurance Fund	-436		-436	-5,643		-5,643	-3,953	1	-3,95
FSLIC Resolution Fund									
TotalFederal Deposit Insurance Corporation	-436		(**) -436	(**) -5,643		(**) -5,643	21 -3,931	· · · · · · · · · · · · · · · · · · ·	
									,
Federal Drug Control Programs	28		28			386	355		35
Federal Housing Finance Agency	25		25			283	262		26
Institute of Museum and Library Services	20	. ,	20		. ,	245	207		
Intelligence Community Management Account	38		38			490	500		50
Legal Services Corporation	39		39			465	490		49
National Archives and Records Administration	28		27			356	405		
National Credit Union Administration	917		-78			-2,068	811	,	
National Endowment for the Arts	15	()	15			167	159		15
National Endowment for the Humanities National Labor Relations Board	18	. ,	18		. ,	170	146		14
	20	()	20		. ,	247	248	. ,	24
Nuclear Regulatory Commission	65	5 54	11	787	592	195	812	2 591	22
Postal Service:									
Off-Budget: Public Enterprise Funds	C 150	6.056	100	05 000	07.050	0.570	75 700	70 457	2.20
•	6,150		-106			-2,572	75,796		-2,36 26
Other Other				267		267	267		20
				55		55	57		i
Railroad Retirement Board:									
Federal Windfall Subsidy	1		1	11		11	13		
Federal Payments to the Railroad Retirement Accounts	110)	110	1,137		1,137	696	ii	69
Railroad Unemployment Insurance Trust Fund:									
Benefit Payments	10		10			155	168		16
Transfer To Administrative Funds	1		1			16	15		
Other	5	·	5	61		61	133	3	13
Rail Industry Pension Fund:									
Benefit Payments	466		466			5,138	5,123		5,12
OASDI Certifications	(**)		(**)	-1		-1	-1		
Transfer to Administrative Funds	7		7			84	82		8
Other	(**)		(**)	4	·	4	32	2	:
National Railroad Retirement Investment Trust:									
Administrative Expenses	4	·	4	58		58	56	i	
Transfers to the Railroad Retirement Trust Funds from									
the National Railroad Retirement Investment Trust	95	i	95	2,838		2,838	2,007	-	2,0

		This Month			Fiscal Year	to Date	Prior	Fiscal Year to	o Date
Classification	Gross Outlays	Applicable Receipts	Outlays	Gross Outlays	Applicable Receipts	Outlays	Gross Outlays	Applicable Receipts	Outlays
ndependent Agencies - Continued									
Railroad Social Security Equivalent Benefit Account:									
Benefit Payments	626	i	626	7,009		7,009	7,035	;	7,03
Transfer To Administrative Funds	2	!	2	24	·	24	27		2
Other	6	i	6	30		30	3	3	
Proprietary Receipts from the Public		. 391	-391		6,075	-6,075		. 1,247	-1,24
Intrabudgetary Transactions:									
Payments from Other Funds to the Railroad Retirement									
Trust Funds				-4,900		-4,900			-4,98
Other	-205		-205	-3,966					-2,70
TotalRailroad Retirement Board	1,129		738						6,45
Securities and Exchange Commission	172	()	172			,			1,17
Smithsonian Institution	84		84		. ,			. ,	1,10
Tennessee Valley Authority	2,936		-85	34,198			,		-80
Other	434		427	3,211					
TotalIndependent Agencies	13,107	10,731	2,376	149,343	135,303	14,040	154,724	134,778	19,94
Indistributed Offsetting Receipts:									
Other Interest	(**)		(**)	(**)	(**)	(**)	(**)) (**)	
Employer Share, Employee Retirement:									
Department of Health and Human Services:									
Federal Hospital Insurance Trust Fund:									
Federal Employer Contributions	-372		-372	,		-3,910			-3,70
Postal Service Employer Contributions	-49		-49	-548		-548	-604	l	-60
Department of State:									
Foreign Service Retirement and Disability Fund	-30)	-30	-354	• •••••	-354	-345	;	-34
Other Defense Civil Programs:	0 500			~~~~~		~~~~~	~~~~		
Military Retirement Fund	-2,582		-2,582	-33,027		-33,027	-28,284	•	-28,28
Department of Defense Medicare-Eligible Retiree Health				0.000		0.000	0.050	`	0.00
Care Fund				-8,622		-8,622	-8,050	,	-8,05
Office of Personnel Management:	2 270	1	-3,279	-38,422		20 422	-34,330)	-34,33
Civil Service Retirement and Disability Fund Social Security Administration:	-3,279		-3,279	-30,422		-38,422	-34,330)	-34,30
Federal Old-Age and Survivors Insurance Trust Fund:									
Federal Employer Contributions	-1,498		-1,498	-15,502	·	-15,502	-14,916	i	-14,91
Federal Disability Insurance Trust Fund:	1,100		1,100	10,002		10,002	11,010	· ·····	11,0
Federal Employer Contributions	-254		-254	-2,632		-2,632	-2,533	3	-2,53
Other	-2		-2			-5			_,- ,
TotalEmployer Share, Employee Retirement	-8,066		-8,066			-103,022			-92,77
Interest Received by Trust Funds:	-,		-,	/ -		/-	- ,		- ,
Judicial Branch:									
Judicial Survivors Annuity Fund	-6		-6	-24	·	-24	-20)	-2
Department of Health and Human Services:			-						
Federal Hospital Insurance Trust Fund	-6	i	-6	-2,444	·	-2,444	-5,298	3	-5,29
Federal Supplementary Medical Insurance Trust Fund	-7		-7			-2,081	-2,202		-2,20
Department of Homeland Security:				,		,	,		,
Oil Spill Liability Trust Fund	-15	i	-15	-65		-65	-79)	-7
Other	-4	·	-4	-29		-29	-39		-3
Department of Labor:									
Unemployment Trust Fund	-6	i	-6	-1,266		-1,266	-2,082		-2,08
Department of State:									
Foreign Service Retirement and Disability Fund	(**)		(**)	-480		-480	-535	;	-53
Department of Transportation:									
Airport and Airway Trust Fund	-3	۰	-3	-257	·	-257	-382	2	-38
Department of Veterans Affairs:									
National Service Life Insurance Fund	(**)		(**)	-60		-60			
United States Government Life Insurance Fund	(**)		(**)	(**)		(**)	(**))	(*
Corps of Engineers	-7	·	-7	-62		-62	-142		-14
Other Defense Civil Programs:									
Military Retirement Fund	-12,060		-12,060	-41,950					-16,19
Educational Benefits Fund	-13		-13						-2
Armed Forces Retirement Home	(**)		(**)	(**)					
Environmental Protection Agency	-38		-38	-77	·	-77	10)	
Office of Personnel Management:				~ · ·		~~ · ·	or		
Civil Service Retirement and Disability Fund		· ·····		-23,187	•••••	-23,187	-25,081		-25,08
Social Security Administration:									
Federal Old-Age and Survivors Insurance Trust Fund	-25		-25	-70,444		-70,444	-75,933	3	-75,93

		[\$ millio	ns]						
		This Month		Current	Fiscal Year	to Date	Prior I	iscal Year to	Date
Classification	Gross Outlays	Applicable Receipts	Outlays	Gross Outlays	Applicable Receipts	Outlays	Gross Outlays	Applicable Receipts	Outlays
Undistributed Offsetting Receipts: - Continued									
Independent Agencies:									
Railroad Retirement Board	-6		-6	-24	·	-24	-99		-99
Other	-4	·	-4	-13		-13	-32		-32
Other	-38		-38	-167		-167	-502		-502
TotalInterest Received by Trust Funds	-12,242		-12,242	-145,383		-145,383	-131,539		-131,539
Rents and Royalties on the Outer Continental Shelf Lands		806	-806		3,841	-3,841		3,506	-3,506
Spectrum Auction Proceeds				-4,476		-4,476			
TotalUndistributed Offsetting Receipts	-20,308	806	-21,114	-252,881	3,841	-256,722	-224,311	3,506	-227,817
Total Outlays	509,439	70,426	439,013	6,802,829	505,739	6,297,090	6,512,259	458,167	6,054,092
Total On-Budget	409,728	64,168	345,560	5,803,559	417,755	5,385,804	5,568,432	379,888	5,188,544
Total Off-Budget	99,711	6,258	93,453	999,270	87,984	911,286	943,827	78,279	865,548
Total Surplus (+) or Deficit (-)			-170,635			-2,710,635			-3,007,307
Total On-Budget			-154,329		-	-2,664,284		-	-3,021,281
Total Off-Budget			-16,306			-46,351			+13,974

MEMORANDUM

Receipts Offset Against Outlays (In Millions)

Current Fiscal Year to Date	Comparable Period Prior Fiscal Year
263,328	220,114
1,071,938	847,238
16,206	10,891
1,351,471	1,078,243
	Fiscal Year to Date 263,328 1,071,938 16,206

Includes \$3 billion for Economic Impact Payments to individuals and families.
 Includes \$567 billion for Economic Impact Payments to individuals and families.
 Includes FICA and SECA tax credits, non-contributory military service credits,

special benefits for the aged and credit for the unnegotiated OASI benefit

checks.

Note: Details may not add to totals due to rounding. ... No Transactions

(**) Less than absolute value of \$500,000

Table 6. Means of Financing the Deficit or Disposition of Surplus by the U.S. Government, August 2021 and Other Periods

[\$ millions]

	[\$ milli	ons]				
Assets and Liabilities Directly Related to	(-) denot	Net Transactions es net reduction o lity or asset accou	ints	С	account Balances urrent Fiscal Yea	r
Budget Off-Budget Activity	This Month	Fiscal Yea This Year	r to Date Prior Year	Beginn This Year	ing of This Month	Close of This Month
Liability Accounts:			•			
Borrowing from the Public:						
Treasury Securities, Issued Under General Financing Authorities:						
Debt Held by the Public	-30,084	1,235,591	4,012,946	21,018,951	22,284,627	22,254,543
Intragovernmental Holdings Total Treasury Securities Outstanding	29,679	246,335	-3,512 4,009,434	5,926,439	6,143,094	6,172,774
,	-405			26,945,391	28,427,722	28,427,317
Plus Premium on Treasury Securities Less Discount on Treasury Securities	1,642	17,505 18,382	11,635 4,173	110,053	126,793	128,435
Total Treasury Securities Net of Premium and Discount	143	1,481,049	4,016,896	26,880,958	28,361,864	28,362,007
Agency Securities, Issued Under Special Financing Authorities (See				:		
Schedule B; for Other Agency Borrowing, See Schedule C)	-73	-575	-726	20,151	19,650	19,576
Total Federal Securities	70	1,480,474	4,016,170	26,901,109	28,381,513	28,381,583
Deduct:						
Federal Securities Held as Investments of Government Accounts	20.201	040 470	E 062	E 007 764	6 110 025	6 450 007
(See Schedule D) Less Discount on Federal Securities Held as Investments of	30,301	242,473	-5,063	5,907,764	6,119,935	6,150,237
Government Accounts	-143	1	-2,231	25,727	25,871	25,728
Net Federal Securities Held as Investments of Government					· · · ·	,
Accounts	30,445	242,472	-2,831	5,882,037	6,094,064	6,124,509
Total Borrowing from the Public	-30,375	1,238,003	4,019,001	21,019,071	22,287,449	22,257,074
Accrued Interest Payable to the Public	-36,362	-16,045	-16,408	70,656	90,973	54,610
Allocations of Special Drawing Rights	113,135	,	1,964	49,709	50,458	163,593
Uninvested Balances, Deposit Funds Miscellaneous Liability Accounts (Includes Checks Outstanding Etc.)	256,632 922		7,791 18,821	32,151 25,940	113,389 32,383	370,021 33,306
Total Liability Accounts	303,952		4,031,170	23,940	22,574,653	22,878,604
Asset Accounts (Deduct)		1,001,070	4,031,170	21,197,527	22,374,033	22,070,004
Cash and Monetary Assets:						
U.S. Treasury Operating Cash:						
Federal Reserve Account ¹	-103,418	-1,425,695	1,323,499	1,781,679	459,402	355,984
Balance	-103,418	-1,425,695	1,323,499	1,781,679	459,402	355,984
Special Drawing Rights:						
Total Holdings SDR Certificates Issued to Federal Reserve Banks	113,133	113,931	2,173	51,733	52,531	165,664
Balance	113,133	113,931	2,173	-5,200 46,533	-5,200 47,331	-5,200 160,464
Reserve Position on the U.S. Quota in the IMF:		110,001	2,110	10,000	17,001	100,101
U.S. Subscription to International Monetary Fund:						
Direct Quota Payments				111,629	111,629	111,629
Maintenance of Value Adjustments	-375	· · · · ·	4,615	5,191	6,951	6,576
Letter of Credit Issued to IMF	-22		8,820	-82,546	-85,446	-85,468
Dollar Deposits with the IMF Receivable/Payable (-) for Interim Maintenance of Value	5	-40	16	-365	-410	-405
Adjustments	270	3,256	-4,727	-2,698	288	558
Balance	-121	1,679	8,724	31,211	33,011	32,890
Loans to International Monetary Fund	-150	-831	-826	1,770	1,089	939
Other Cash and Monetary Assets	50	161	59	26,236	26,346	26,397
Total Cash and Monetary Assets	9,494	-1,310,755	1,333,630	1,887,429	567,180	576,674
Non-Federal Securities of the National Railroad Retirement						
Investment Trust	257		-392	24,358	27,039	27,296
Net Activity, Guaranteed Loan Financing (See Schedule E)	71,331	262,190	-494,217	-466,713	-275,854	-204,523
Net Activity, Direct Loan Financing (See Schedule E) Miscellaneous Asset Accounts	52,112 10		184,699 1,225	1,613,268 -678	1,576,417 430	1,628,529 440
Total Asset Accounts	133,203		1,024,944	3,057,664	1,895,213	2,028,416
Excess of Liabilities (+) or Assets (-)	170,749		3,006,226	18,139,863	20,679,440	20,850,188
Transactions Not Applied to Current Year's Surplus or Deficit (See		2,710,020	3,000,220	10,100,000	20,010,440	20,000,100
Schedule A for Details)	-114	310	1,081		424	310
Total Budget and Off-Budget Federal Entities (Financing of Deficit (+)						
or Disposition of Surplus (-))	170,635	2,710,635	3,007,307	18,139,863	20,679,864	20,850,499

1 Major sources of information used to determine Treasury's operating cash balance include Federal Reserve Banks, Treasury Regional Finance Centers, Internal Revenue Service Centers, various electronic systems, and information on the Public Debt. Information is presented on a modified cash basis. Deposits are reflected as received and withdrawals are reflected as processed.

Note: Details may not add to totals due to rounding.

... No Transactions

Table 6. Schedule A-Analysis of Change in Excess of Liabilities of the U.S. Government, August 2021 and Other Periods

[\$	millions]
-----	-----------

Classification	This Manth	Fiscal Yea	r to Date
Classification	This Month	This Year	Prior Year
Excess of Liabilities Beginning of Period:			
Based on Composition of Unified Budget in Preceding Period	20,679,440	18,139,863	14,950,418
Adjustments During Current Fiscal Year for Changes in Composition of Unified Budget:			
Revisions by Federal Agencies to the Prior Budget Results			58,380
Excess of Liabilities Beginning of Period (Current Basis)	20,679,440	18,139,863	15,008,798
Budget Surplus (-) or Deficit:			
Based on Composition of Unified Budget in Prior Fiscal Year	170,635	2,710,635	3,007,307
Total Surplus (-) or Deficit (Table 2)	170,635	2,710,635	3,007,307
Total-On-Budget (Table 2)	154,329	2,664,284	3,021,280
Total-Off-Budget (Table 2)	16,306	46,351	-13,974
Transactions Not Applied to Current Year's Surplus or Deficit:			
Premium/Discount on Buyback of U.S. Treasury Securities		(**)	(**)
Other	114	-310	-1,081
Total-Transactions Not Applied to Current Year's Surplus or Deficit	114	-310	-1,081
Excess of Liabilities Close of Period	20,850,188	20,850,188	18,015,024

Note: Details may not add to totals due to rounding.

(**) Less than absolute value of \$500,000

... No Transactions

Table 6. Schedule B-Securities Issued by Federal Agencies Under Special Financing Authorities, August 2021 and Other Periods . [\$ millions]

Classification	(-) de	Net Transactions notes net reduction liability accounts	on of		Account Balances urrent Fiscal Year		
Classification	This Month	Fiscal Yea	r to Date	Beginn	ing of	Close of	
		This Year	Prior Year	This Year	This Month	This Month	
Annual Securities Journal Under Special Financing Authorities							
Agency Securities, Issued Under Special Financing Authorities:							
Obligations Guaranteed by the United States, Issued By:							
Department of Housing and Urban Development:							
Federal Housing Administration				19	19	19	
Obligations Not Guaranteed by the United States, Issued By:							
Legislative Branch:							
Architect of the Capitol	-8	-13	-12	58	53	45	
Independent Agencies:							
Federal Communications Commission				(**)	(**)	(**	
National Archives and Records Administration				(**)	(**)	(**	
Tennessee Valley Authority	-65	-562	-714	20,075	19,578	19,513	
Total Agency Securities	-73	-575	-726	20,151	19,650	19,576	

Note: Details may not add to totals due to rounding.

(**) Less than absolute value of \$500,000

... No Transactions

Table 6. Schedule C (Memorandum)-Federal Agency Borrowing Financed Through the Issue of Treasury Securities, August 2021 and Other Periods

		Transactions		A Ci		
Classification	This Month	Fiscal Yea This Year	r to Date Prior Year	Beginn This Year		Close of This Month
		This real	FIOI Teal	This Year	This Month	
Borrowing from the US Treasury:						
Department of Agriculture:						
Farm Service Agency:	10	17 0 10		07.000	10 570	10 50
Commodity Credit Corporation	19	-17,018	-11,102	27,609	10,572	10,59
Agricultural Credit Insurance Fund	955 66	1,816	1,634	14,721	15,582	16,53
Farm Storage Facility Loans Apple Loans Fund		266	135	1,242	1,442	1,50
Emergency Boll Weevil Loan Fund		-3	-1	(**)	(**) (**)	(* (*
Rural Housing Service:		-0	-1	5	()	(
Rural Housing Insurance	507	-1,026	-291	18,838	17,306	17,81
Rural Community Facility Loans Fund	281	699	528	11,096	11,515	11,79
Multifamily Housing Revitalization Loan Account	34	-17	95	549	498	53
Rural Business - Cooperative Service:						
Rural Business and Industry Loans	43	24	-42	63	44	8
Rural Development Loan Fund	10	-10	-5	300	281	29
Rural Economic Development Loan Fund	19	13	-4	218	212	23
Renewable Energy Guaranteed Loan Account	(**)	(**)	(**)	1	1	
Rural Microenterprise Investment Loans	1	-2	1	44	42	4
Biorefinery Assistance Loan Account		(**)	3	5	5	
Rural Utilities Service:						
Rural Water and Waste Disposal Fund	664	508	633	14,002	13,846	14,51
Rural Electrification and Telecommunications Fund	86	-579	-214	6,679	6,014	6,10
Rural Telephone Bank		-16	-29	89	72	7
Distance Learning and Telemedicine Program	6	-127	-162	626	493	50
Foreign Agricultural Service	-46	-46	-68	363	363	3′
Department of Commerce:						
National Oceanic and Atmospheric Administration:						
Fisheries Finance	2	92	36	388	478	48
Department of DefenseMilitary Programs:						
Family Housing Improvement Loans	-60	-36	-28	1,663	1,686	1,62
Department of Education:						
College Housing and Academic Facilities Loans		(**)	(**)	14	13	
Historically Black College and University Capital Financing	007	007	40	50	50	0
Fund	207	207	48	50 1,175,642	50	1 252 0
Federal Direct Student Loans Teach Grant Loans	79 -17	77,270 -76	36,763 72	711	1,252,834 652	1,252,91 63
Temporary Student Loan Purchase Authority	-1,354	-1,726	-3,567	33,252	32,880	31,52
Federal Family Education Loans		-1,720	6,673	40,202	40,238	40,23
Department of Energy:		50	0,075	40,202	40,230	40,20
Bonneville Power Administration Fund	-3	218	607	5,649	5,870	5,86
Western Area Power Administration - Recovery Act				76	76	5,00
Advanced Technology Vehicles Manufacturing Loans		289	 71	180	469	46
Title 17 Innovative Technology Loans		126	26	727	852	85
Department of Health and Human Services:		120	20		001	
Consumer Operated and Oriented Plan				149	149	14
Consumer Operated and Oriented Plan Program Contingency Fund				58	58	Ę
Department of Homeland Security:						
National Flood Insurance Fund				20,525	20,525	20,52
Disaster Assistance Loan Fund	1	30	5	71	100	1(
Department of Housing and Urban Development:						
Public and Indian Housing Programs:						
Low-Rent Public Housing - Loans and Other Expenses	-18	-18		19	19	('
Native Hawaiian Housing Loans	-1	-1	(**)	1	1	(*
Housing Programs:						
Emergency Homeowners' Relief Fund		2			2	
Federal Housing Administration		18,228	14,336	51,817	70,044	70,04
Home Ownership Preservation Equity Fund			6	6	6	
Green Retrofit Program for Multifamily Housing-Recovery Act				10	10	
Department of the Interior:						
					-	
Bureau of Indian Affairs and Bureau of Indian Education Bureau of Reclamation Loan Fund	-1	-1	-3	2	2 28	:

Table 6. Schedule C (Memorandum)-Federal Agency Borrowing Financed Through the Issue of Treasury Securities, August 2021 and Other Periods - Continued

		Transactions		Account Balances Current Fiscal Year					
Classification		Fiscal Yea	r to Date	Beginn		Close of			
	This Month	This Year	Prior Year	This Year	This Month	This Month			
Borrowing from the US Treasury: - Continued									
Assistance to American Samoa Loan Fund		(**)	(**)	8	8				
Department of Labor:									
Black Lung Disability Trust Fund		-110	110	4,752	4,642	4,64			
Department of State:									
Repatriation Loans		2	3	5	7				
Department of Transportation:									
Federal Highway Administration:		1.001	0.040		40 445	40.4			
Transportation Infrastructure Finance and Innovation Fund	14	1,004	2,346	15,155	16,145	16,1			
Federal Railroad Administration: Railroad Rehabilitation and Improvement Loan Fund		(**)	288	1,403	1,403	1,4			
Other		()	200	(**)	(**)	1,4			
Minority Business Resource Center Fund			(**)	(**)	(**)	()			
Maritime Administration:			()	()	()	(
Maritime Guaranteed Loan (Title XI) Fund			-2	125	125	12			
Department of the Treasury:									
Departmental Offices:									
Community Development Financial Institutions Fund	-1	-5	3	102	98	Ś			
Temporary Credit and Liquidity Program	-1,026	-1,026	-1,352	2,357	2,357	1,3			
Troubled Asset Relief Program	(**)	-5	-12	22	17				
Small Business Lending Financing Fund	-14	-12	-106	47	48	:			
ESF - Economic Stabilization Program		-62,962	84,730	87,102	24,140	24,14			
Federal Financing Bank Revolving Fund	401	-749	8,428	71,373	70,223	70,62			
Department of Veterans Affairs:									
Veterans Housing Benefit Program Fund		548	50	503	1,051	1,0			
Native American Veteran Housing Fund	4	10	8	80	87	9			
Vocational Rehabilitation Loan Fund		2	2	1	3				
Corps of Engineers:		(**)	(**)	(**)					
Washington Aqueduct Environmental Protection Agency:		(**)	(**)	(**)					
Water Infrastructure Finance and Innovation Loan Program	35	477	220	222	663	6			
International Assistance Programs:	00	111	220		000	0.			
International Security Assistance:									
Foreign Military Loan Program	-143	-143	-1,310	1,756	1,756	1,6′			
Military Debt Reduction		39	-48		39				
Agency for International Development:									
Development Credit Authority Loan Fund			-8						
Overseas Private Investment Corporation			-3,829						
United States International Development Finance Corporation	-497	2,073	4,561	4,678	7,247	6,75			
Small Business Administration:									
Business Loan Fund	-17	9	221	2,528	2,554	2,53			
Disaster Loan Fund	49,105	87,887	206,118	173,646	212,428	261,53			
Independent Agencies:									
Export-Import Bank of the United States	-960	-957	-1,558	15,388	15,391	14,43			
Presidio Trust				45	45	4			
Railroad Retirement Board:	055	000	04	4 00 4	0.700				
Social Security Equivalent Benefit Account Smithsonian Institution:	355	-239	-31	4,384	3,790	4,1			
John F. Kennedy Center Parking Facilities				20	20	,			
Other:	•••••			20	20	2			
Borrowing from the US Treasury - Other	(**)	(**)	(**)	(**)	(**)	(*			
Total Borrowing from the US Treasury	48,735	104,963	344,987	1,813,390	1,869,619	1,918,3			
Borrowing from the Federal Financing Bank:		,	••••,•••	.,,	.,,	.,,.			
Department of Agriculture:									
Rural Utilities Service:									
Rural Electrification and Telecommunications Fund	461	2,339	1,260	46,652	48,531	48,99			
Department of Education:		2,000	.,230	.0,002		,0			
Historically Black College and University Capital Financing									
	3	-1,345	25	1,502	154	1:			
Fund	5								
Department of Energy:	5	1,010		,					
		-443	-443	1,027	584	58			

Table 6. Schedule C (Memorandum)-Federal Agency Borrowing Financed Through the Issue of Treasury Securities, August 2021 and Other Periods - Continued

	[\$ millio	ons]						
		Transactions		Account Balances Current Fiscal Year				
Classification	T 1 1 N N N	Fiscal Yea	r to Date	Beginn	ing of	Close of		
	This Month	This Year	Prior Year	This Year	This Month	This Month		
Borrowing from the Federal Financing Bank: - Continued								
Department of Health and Human Services:								
Health Maintenance Organization Loan and Loan Guarantee Fund				(**)	(**)	(**)		
Department of Housing and Urban Development:								
Housing Programs:								
Federal Housing Administration	2	254	368	2,364	2,616	2,618		
Department of Transportation:								
Maritime Administration:								
Maritime Guaranteed Loan (Title XI) FFB Financing Account		-11	326	326	315	315		
Department of the Treasury:								
Departmental Offices:								
Community Development Financial Institutions Fund	1	60	145	1,155	1,214	1,215		
Department of Veterans Affairs:								
Guaranteed Transitional Housing Loans for Homeless Veterans		(**)	(**)	4	4	4		
Independent Agencies:								
Postal Service		-3,000	3,400	14,000	11,000	11,000		
Total Borrowing from the Federal Financing Bank	398	-1,388	6,701	81,451	79,666	80,063		

Note: Details may not add to totals due to rounding.

Note: This table includes lending by the Federal Financing Bank accomplished by the purchase of agency financial assets, by the acquisition of agency debt securities, and by direct loans on behalf of an agency. The Federal Financing Bank borrows from Treasury and issues its own securities and in turn may loan

these funds to agencies in lieu of agencies borrowing directly through Treasury or issuing their own securities.

... No Transactions

(**) Less than absolute value of \$500,000

Table 6. Schedule D-Investments of Federal Government Accounts in Federal Securities, August 2021 and Other Periods [\$ millions]

	[\$ milli	ionsj				
Classification	Net	Purchases or Sale	s (-)		es Held as Invest urrent Fiscal Yea	
Classification	This Month	Fiscal Yea	ar to Date	Beginn	ing of	Close of
		This Year	Prior Year	This Year	This Month	This Month
Federal Funds:						
Department of Agriculture	-4	12	(**)	238	254	250
Department of Commerce		2	2		2	2
Department of DefenseMilitary Programs:						
Defense Cooperation Account	(**)	(**)	(**)	8	8	
Department of Energy	95	647	452	56,008	56,560	
Department of Health and Human Services Department of Homeland Security	-34	15,979 -166	11,006 217	1,645	15,979 1,513	
Department of Housing and Urban Development:	-04	-100	217	1,043	1,010	1,473
Housing Programs:						
Federal Housing Administration Fund	939	25,263	16,712	67,937	92,261	93,199
Government National Mortgage Association:		,		,	,	
Guarantees of Mortgage-Backed Securities	(**)	2,326	-7,760	8,525	10,850	10,850
Department of the Interior	136	2,501	416	10,350	12,715	12,852
Department of Justice	(**)	(**)	149	168	168	168
Department of Labor	71	3,094	6,824	45,575	48,597	48,669
Department of State:						
Foreign Service Retirement and Disability Fund	(**)	11	9	33	43	
Other		(**)	-3	12	12	
Department of Transportation	132	-7	-92	2,353	2,213	,
Department of the Treasury	-99	12,275	-11,462	12,472	24,846	24,747
Department of Veterans Affairs: Veterans Reopened Insurance Fund	-1	-15	-16	66	52	51
Servicemen'S Group Life Insurance Fund	200	1,261	910	1,262	2,323	
Other Defense Civil Programs:	200	1,201	010	1,202	2,020	2,020
Uniformed Services Retiree Health Care Fund	2,519	20,353	14,137	268,894	286,729	289,248
International Assistance Programs	-47	90	6,290	6,165	6,302	,
Office of Personnel Management:						
Postal Service Contributions	-600	-2,940	-2,415	41,868	39,528	38,928
Independent Agencies:						
Federal Deposit Insurance Corporation:						
Deposit Insurance Fund	381	5,459	3,727	108,949	114,027	114,408
FSLIC Resolution Fund	(**)	(**)	9	881	882	
Federal Housing Finance Agency	-21	51	47	98	171	149
National Credit Union Administration	83	1,995	1,934	17,791	19,702	,
Postal Service	132	9,290	5,737 -25	14,991	24,149	
Tennessee Valley Authority Other			-25			
Treasury Securities	-129	-498	-624	11,325	10,957	10,827
Other	-22	-1,692	-4,570	3,913	2,243	
Total Treasury Securities	3,732	95,293	41,612	681,526	773,087	
Total Federal Funds	3,732	95,293	41,612	681,526	773,087	
Trust Funds:	0,132	55,255	41,012	001,020	110,001	
Legislative Branch:						
Library of Congress	(**)	10	1	25	35	35
United States Tax Court	(**)	(**)	(**)	13	13	
Other	(**)	4	2	31	36	
Judicial Branch:						
Judicial Retirement Funds	-11	177	149	1,443	1,631	1,620
Department of Agriculture				6	6	6
Department of Commerce	2	4,493	93	7,666	12,157	12,159
Department of DefenseMilitary Programs:						
Voluntary Separation Incentive Fund	-2	-4	-4	75	74	
Other	-22	-245	-52	1,795	1,572	1,550
Department of Health and Human Services:						
Federal Supplementary Medical Insurance Trust Fund	23,948	86,021	-11,581	87,477	149,550	
Other	11,810	-5,891	-65,341	137,733	120,032	
Department of Homeland Security Department of the Interior	70	563 6	456 71	9,400 104	9,893 110	
Department of the Intenor	(**)	0	71	104	110	110
Unemployment Trust Fund	7,818	9,668	-31,719	50,515	52,365	60,183
Other	4	-8	-8	47	36	
		Ŭ	0			50

Department of State:

Table 6. Schedule D-Investments of Federal Government Accounts in Federal Securities, August 2021 and Other Periods - Continued

[\$ millions]

	[\$ milli	0110]				
Classification	Net F	Purchases or Sale	s (-)		es Held as Invest urrent Fiscal Year	
Glassification		Fiscal Yea	ar to Date	Beginn	ing of	Close of
	This Month	This Year	Prior Year	This Year	This Month	This Month
Trust Funds: - Continued						
Foreign Service Retirement and Disability Fund	-52	97	420	19,981	20,129	20,078
Other	-4	(**)	(**)	46	50	46
Department of Transportation:						
Airport and Airway Trust Fund	42	9,761	-5,747	7,900	17,619	17,661
Highway Trust Fund	-1,032	1,590	-14,550	12,081	14,703	13,671
Department of the Treasury	-81	-184	-272	3,727	3,624	3,543
Department of Veterans Affairs:						
General Post Fund, National Homes	7	-22	3	112	82	90
National Service Life Insurance	-40	-427	-457	1,946	1,560	1,519
United States Government Life Insurance Fund	(**)	(**)	(**)	2	2	2
Veterans Special Life Insurance Fund	-14	-138	-113	1,222	1,098	1,084
Corps of Engineers	-13	203	71	9,288	9,504	9,491
Other Defense Civil Programs:						
Military Retirement Fund	14,217	114,626	88,611	916,264	1,016,673	1,030,891
Other	12	-43	-50	1,143	1,088	1,100
Environmental Protection Agency	-37	382	-91	5,828	6,248	6,211
National Aeronautics and Space Administration		(**)	-1	15	15	15
Office of Personnel Management:						
Civil Service Retirement and Disability Fund						
Treasury Securities	-14,100	-28,161	-19,470	962,083	948,022	933,922
Employees Life Insurance Fund	490	1,058	928	49,129	49,697	50,187
Employees and Retired Employees Health Benefits Fund	-420	141	972	28,331	28,891	28,472
Social Security Administration:						
Federal Old-Age and Survivors Insurance Trust Fund	-15,907	-48,120	12,205	2,811,213	2,779,001	2,763,094
Federal Disability Insurance Trust Fund	-352	-142	-35	97,209	97,420	97,068
Independent Agencies:						
Harry S Truman Scholarship Foundation	-5	-14	-17	34	25	20
Japan-United States Friendship Commission		1	-3	33	34	34
Railroad Retirement Board						
Treasury Securities	209	824	-876	1,736	2,351	2,560
Agency Securities			1	1	1	1
Other						
Treasury Securities	33	951	-274	585	1,503	1,536
Total Treasury Securities	26,569	147,179	-46,676	5,226,238	5,346,847	5,373,417
Total Agency Securities			1	1	1	1
Total Trust Funds	26,569	147,179	-46,675	5,226,239	5,346,848	5,373,418
Grand Total	30,301	242,473	-5,063	5,907,764	6,119,935	6,150,237

Note: Details may not add to totals due to rounding.

Note: Investments are in Treasury securities unless otherwise noted.

... No Transactions

(**) Less than absolute value of \$500,000

Table 6. Schedule E-Net Activity, Guaranteed and Direct Loan Financing, August 2021 and Other Periods [\$ millions]

Classification	(-) der	onsj Net Transactions notes net reductio asset accounts	n of		ccount Balances Irrent Fiscal Year		
Glassification		Fiscal Yea	r to Date	Beginn	ing of	Class of	
	This Month	This Year	Prior Year	This Year	This Month	Close of This Month	
Guaranteed Loan Financing Activity: Department of Agriculture:					,		
Farm Service Agency:							
Commodity Credit Corporation Export Fund	(**)	-22	-34	161	139	139	
Agricultural Credit Insurance Fund	(**)	57	4	-208	-152	-152	
Natural Resources Conservation Service:							
Agricultural Resource Conservation Demonstration Program				(**)	(**)	(**	
Rural Housing Service:							
Rural Community Facility Loans	(**)	2	1	-31	-29	-29	
Rural Housing Insurance Fund	-17	-268	-77	-135	-386	-403	
Rural Business - Cooperative Service:							
Rural Business and Industry Loans	-2	-82	15	-105	-185	-187	
Renewable Energy Guaranteed Loan Account	-1	-11	-4	-35	-44	-45	
Biorefinery Assistance Loan Account		-37	-1	-38	-75	-75	
Rural Utilities Service:							
Rural Water and Waste Disposal Fund	(**)	(**)	(**)	-25	-25	-25	
Department of Commerce:							
General Administration:							
Emergency Oil, Gas, and Steel Account				5	5	5	
Department of DefenseMilitary Programs			9	-52	-52	-52	
Department of Education:							
Office of Student Financial Assistance:							
Federal Family Education Loans	348	-2,924	-2,765	21,245	17,972	18,320	
Department of Energy:							
Title 17 Innovative Technology Loans		67	-53	-184	-117	-117	
Department of Health and Human Services: Health Resources and Services Administration:							
Health Center Loans		-1	(**)	-1	-1	-1	
Health Education Assitance Loans				-1 -70	-70	-70	
Department of Housing and Urban Development:				-70	-70	-70	
Public and Indian Housing Programs:							
Indian Housing Loans	-3	-15	17	-123	-134	-138	
Native Hawaiian Housing Loans	2	2	-2	-3	-3	-1	
Community Planning and Development:				-	-		
Community Development Loans	(**)	-1	9	-5	-7	-7	
Housing Programs:							
FHA-Mutual Mortgage Insurance Loans	178	18,422	11,729	32,402	50,646	50,824	
FHA-General and Special Risk Fund	678	1,802	4,527	2,328	3,451	4,129	
Home Ownership Preservation Entity Fund	(**)	(**)	18	1	1	1	
Government National Mortgage Association:							
Guarantees of Mortgage-Backed Securities	-152	-1,636	-2,073	6,350	4,866	4,714	
Department of the Interior:							
Bureau of Indian Affairs and Bureau of Indian Education	22	10	-40	-85	-97	-76	
Department of Transportation:							
Office of the Secretary:							
Minority Business Resource Center Fund			(**)	(**)	(**)	(**)	
Federal Highway Administration:							
Transportation Infrastructure Finance and Innovation Fund				(**)	(**)	(**	
Maritime Administration:							
Maritime Guaranteed Loan (Title XI) Fund	(**)	(**)	-20	11	10	10	
Department of the Treasury:							
Departmental Offices:							
Air Transportation Stabilization Fund				(**)	(**)	(**)	
Troubled Assets Insurance Financing Fund				(**)	(**)	(**	
Troubled Asset Relief Program		1	1	-1	-1	-1	
Department of Veterans Affairs:							
Veterans Benefits Administration:	044	440	4 000	0.400	7740	7.057	
Veterans Housing Benefit Program Fund	-211	149	1,398	-8,103	-7,742	-7,953	
International Assistance Programs:							
Agency for International Development:							

Table 6. Schedule E-Net Activity, Guaranteed and Direct Loan Financing, August 2021 and Other Periods - Continued

[\$ millions]	

	[\$ milli	ons]				
Classification		Net Transactions notes net reductio asset accounts	n of		ccount Balances urrent Fiscal Year	
		Fiscal Yea	r to Date	Beginn	ing of	Close of
	This Month	This Year	Prior Year	This Year	This Month	This Month
	•		•	·		
Guaranteed Loan Financing Activity: - Continued						
Ukraine Export Credit Insurance Fund				-910	-910	-910
Loan Guarantees to Israel				-1,083	-1,083	-1,083
Urban and Environmental Credit Guaranteed Loans			2	-38	-38	-38
Microenterprise and Small Enterprise Development				(**)	(**)	(**)
Development Credit Authority Loan Fund			2	-99	-99	-99
Tunisia Loan Fund				-1,175	-1,175	-1,175
Overseas Private Investment Corporation			23	278	278	278
United States International Development Finance Corporation	-76	-24	4	-5	47	-29
Microenterprise and Small Enterprise Development			(**)	(**)	(**)	(**)
Urban and Environmental Credit	5	7	7	4	7	12
Small Business Administration:						
Business Loan Fund	70,533	246,001	-507,185	-516,704	-341,236	-270,703
Independent Agencies:	^	0.44	404	077		
Export-Import Bank of the United States	-3	241	184	-277	-33	-36
Net Activity, Guaranteed Loan Financing	71,299	261,739	-494,305	-466,713	-276,273	-204,973
Direct Loan Financing Activity:						
Department of Agriculture:						
Farm Service Agency:	04	005	4.044	40.000	40 544	40.000
Agricultural Credit Insurance Fund	94	605	1,011	13,003	13,514	13,608
Farm Storage Facility Loans	4	143	21	866	1,006	1,009
Apple Loans Fund		-2	-2	(**)	(**) (**)	(**) (**)
Emergency Boll Weevil Loan Fund Rural Housing Service:		-2	-2	2	()	()
Rural Community Facility Loans Fund	-34	384	334	10,145	10,563	10,529
Rural Housing Insurance Fund	-34	-849	-472	15,588	14,823	14,739
Multifamily Housing Revitalization Loan Account	(**)	8	34	478	485	486
Rural Business - Cooperative Service:	()	0	01		100	100
Rural Business and Industry Loan Fund	(**)	-1	(**)	(**)	-1	-1
Rural Development Loan Fund	-2	-25	-18	274	251	249
Rural Economic Development Loan Fund	-3	-3	-9	184	184	181
Rural Microenterprise Investment Loans	-1	-2	1	40	38	38
Rural Utilities Service:						
Rural Water and Waste Disposal Loans	-55	-685	-272	12,163	11,534	11,479
Rural Electrification and Telecommunications Fund	465	2,232	1,462	49,609	51,375	51,841
Rural Telephone Bank	-1	-13	-16	74	61	61
Distance Learning and Telemedicine Program	-6	-58	-64	459	407	401
Rural Development Insurance Fund				1,065	1,065	1,065
Foreign Agricultural Service:						
P.L. 480 Direct Loan Fund	-3	-59	-88	335	280	276
International Debt Reduction		-6	-4	-72	-78	-78
Department of Commerce:						
National Oceanic and Atmospheric Administration:						
Fisheries Finance	-1	-35	-18	387	353	352
Department of DefenseMilitary Programs	-80	-125	-110	1,659	1,614	1,534
Department of Education:						
Office of Postsecondary Education:			2223	-		-
College Housing and Academic Facilities Loans		-2	(**)	3	1	1
Historically Black College and University Capital Financing	3	4.005		4.000	3	-
Fund Office of Student Financial Assistance:	3	-1,325	28	1,330	- 3	5
Federal Direct Student Loans	11,283	17,453	-31,105	1,147,309	1,153,478	1,164,762
Teach Grant Loans	-6	-99	-31,105	670	1,155,478	1,104,702
Temporary Student Loan Purchase Authority	-141	-3,924	-9,263	48,326	44,544	44,403
Department of Energy:	-141	-0,324	-3,203	+0,320	++,044	++,+00
Advanced Technology Vehicles Manufacturing Loans		-134	-335	1,174	1,040	1,040
Title 17 Innovative Technology Loans	-69	899	1,662	14,293	15,261	15,192
Department of Health and Human Services:			.,=	,	,=01	,
Consumer Operated and Oriented Plan	-24	-69	-9	118	73	48
Consumer Operated and Oriented Plan Program Contingency Fund	-2	-5	(**)	56	53	51
Department of Homeland Security:						

Table 6. Schedule E-Net Activity, Guaranteed and Direct Loan Financing, August 2021 and Other Periods - Continued

[\$ millions]

	[\$ millio	ons]				
Classification	(-) der	Net Transactions notes net reductio asset accounts	n of		ccount Balances urrent Fiscal Year	
		Fiscal Yea	r to Date	Beginn	Close of	
	This Month	This Year	Prior Year	This Year	This Month	This Month
Direct Loan Financing Activity: - Continued						
Disaster Assistance Loan Fund	1	22	-4	34	56	57
Department of Housing and Urban Development:						
Housing Programs:						
Emergency Homeowners' Relief Fund	4	3	-1	-1	-2	2
FHA-Mutual Mortgage Insurance Loans				(**)	(**)	(**
FHA-General and Special Risk Fund	-182	104	286	2,402	2,687	2,500
Green Retrofit Program for Multifamily Housing Fund		-3	1	7	4	4
Department of the Interior:						
Bureau of Reclamation	(**)	-3	-3	29	26	26
Bureau of Indian Affairs and Bureau of Indian Education	-1	-1	-1	2	1	
Assistance to American Samoa Loan Fund		-1	-1	8	7	7
Department of State:						
Administration of Foreign Affairs:	/**\	4	/**\	-	0	-2
Repatriation Loans Department of Transportation:	(**)	-4	(**)	2	-2	-2
Federal Highway Administration: Transportation Infrastructure Finance and Innovation Fund	-174	-2,113	-6,031	14,984	13,046	12,872
Tiger Tifia Loan Fund	-1/4	-2,113	-0,031	62	60	60
Federal Railroad Administration:		2	2	02	00	00
Railroad Rehabilitation and Improvement Loan Fund	-69	-771	201	1,310	608	540
Maritime Administration:				.,		
Maritime Guaranteed Loan (Title XI) FFB Financing Account		-11	312	317	306	306
Department of the Treasury:						
Departmental Offices:						
Community Development Financial Institutions Fund	1	55	150	1,255	1,310	1,311
GSE Mortgage-Backed Securities Purchase Program				4,613	4,613	4,613
Temporary Credit and Liquidity Program	106	-985	-1,458	2,200	1,110	1,215
Troubled Asset Relief Program	(**)	-6	61	19	13	13
Small Business Lending Program	-1	-13	-9	45	33	32
ESF - Economic Stabilization Program	-3	-63,153	84,730	87,102	23,952	23,949
Bureau of the Fiscal Service		·····		(**)	(**)	(**)
Department of Veterans Affairs:						
Veterans Benefits Administration:						
Veterans Housing Benefit Program Fund	-5	-20	9	406	391	386
Native American Veteran Housing Fund	-1	-11	-1	69	58	58
Transitional Housing Loans	(**)	(**)	(**)	(**)	(**)	(**)
Vocational Rehabilitation Loan Fund	(**)	(**)	(**)	(**)	(**)	(**
Environmental Protection Agency: Water Infrastructure Finance and Innovation Loan Program	35	462	210	222	640	684
International Assistance Programs:	30	402	219	222	649	004
International Security Assistance:						
Foreign Military Loan Program	607	-202	-748	1,724	915	1,522
Military Debt Reduction	39	39	-36	(**)	(**)	39
Agency for International Development:						
International Debt Reduction			-26	-172	-172	-172
Overseas Private Investment Corporation			42	2,902	2,902	2,902
International Monetary Programs				-278	-278	-278
United States International Development Finance Corporation	-74	1,786	642	652	2,513	2,439
International Debt Reduction	(**)		(**)	-9	-10	-9
Small Business Administration:						
Business Loan Fund	-14	-26	18	202	190	176
Disaster Loan Fund	40,532	66,479	145,247	162,429	188,377	228,908
Independent Agencies:						
Export-Import Bank of the United States	-55	-2,315	-2,822	11,197	8,937	8,88
Federal Communications Commission:						
Spectrum Auction Loan Fund	(**)	(**)		(**)	(**)	(**
Net Activity, Direct Loan Financing	52,083	13,615	183,594	1,613,268	1,574,800	1,626,883

Note: Details may not add to totals due to rounding.

Note: Federal credit programs provide benefits to the public in the form of direct loans and loan guarantees. This table reflects cash transactions and balances of the nonbudgetary financing fund accounts that result from the disbursement of loans, collection of fees, repayment of principal, sale of collateral, interest, and subsidy received from the credit program accounts at

net present value in accordance with the Credit Reform Act of 1990. Unreimbursed costs such as administrative expenses and subsidy payments are reported on a cash basis and included within each program's budgetary totals in Table 5. ... No Transactions

(**) Less than absolute value of \$500,000

Table 7. Receipts and Outlays of the U.S. Government by Month, Fiscal Year 2021

Classification	Oct.	Nov.	Dec.	Jan.	Feb.	March	April	Мау	June	July	Aug.	Sept.	Fiscal Year to Date	Com- parable Period Prior F.Y
Receipts:														
Individual Income Taxes	108,748					120,314							1,829,589	
Corporation Income Taxes	9,152	-3,192	62,920	16,463	3,780	15,255	72,769	13,808	74,189	16,942	3,033		285,119	162,18
Social Insurance and Retirement Receipts:	00 455	404 445	444 400	445 570	05 000	405 450	400.000	400 700	77.000	07.000	400 400		4 4 9 4 4 9 9	4 4 4 0 0 5
Employment and General Retirement	93,455	101,445 3,810	3,666		95,323 3,681	105,153 1,139	133,398	102,720	77,982 1,352	97,830 4,698	100,426 6,031		1,134,490 50,939	
Unemployment Insurance Other Retirement	522	466	477	2,172 429	434		546	439	507	4,090	454		5,176	
Excise Taxes	4,747	5,602	5,333		4,904		5,889	6,897	7,100	6,822	7,441		64,648	
Estate and Gift Taxes	2,149	1,839	2,212	,	1,152	· ·	4,576	3,036	2,385	1,503	1,728		24,708	
Customs Duties	6,156	5,965	6,047	5,871	6,323	,	7,128	6,433	7,150	7,509	7,270		72,128	,
Miscellaneous Receipts	10,878	9,843	9,794	7,419	6,891			11,483	13,693		18,149		119,660	
TotalReceipts This Year	237,697	219,553	346,119	384,651	248,314	267,614	439,186	463,745	449,199	262,000	268,378		3,586,456	
(On-Budget)	168,234	144,274	264,479	295,313	173,852	185,367	336,905	383,955	391,133	186,778	191,231		2,721,520	
(Off-Budget)						82,248				75,222			864,936	
TotalReceipts Prior Year					-	236,766								3.046.78
,		,		,	,	,				,	,			
(On-Budget)						153,068			,	491,021				2,167,26
(Off-Budget)	64,426	69,537	76,135	90,742	75,815	83,698	99,811	77,433	95,188	72,475	74,262			879,52
Outlays:														
Legislative Branch	505	468	416	449	391	442	394	402	533	410	391		4,800	4,88
Judicial Branch	810	684	656	639	648	703	819	591	745	663	662		7,621	7,60
Department of Agriculture:	7 7 4 0	0.070	0 0 0 0	244	204	404	270	474	075	407	107		10 520	17.00
Commodity Credit Corporation Foreign Agricultural Service	7,742 121	2,379 349	2,228 128	344 25	-301 311	-401 168	-379 135	-471 266	-275 172	-137 186	-197 217		10,530 2,079	
Other	23,995	16,512	18,616										203,988	,
Department of Commerce	1,282	1,400	2,495	985	940	,	745	748	1,252	742	811		12,394	14,38
Department of DefenseMilitary Programs:		1,400	2,400						1,202	172				
Military Personnel	34,709	8,378	16,869	9,044	12,524	12,508	18,355	7,840	12,915	17,494	8,545		159,181	148,27
Operation and Maintenance	22,969	22,978	24,228	,	22,607	26,008	25,117	22,670	23,985	,	23,990		260,202	
International Reconstruction and Other	22,000	22,010	21,220	20,000	22,001	20,000	20,117	22,010	20,000	21,007	20,000		200,202	201,02
Assistance	(**)			1				(**)			(**)		1	(*
Procurement	9,329	10,322	13,028	13,229	9,534		14,563	11,151	12,478		10,765		127,942	`
Research, Development, Test, and Evaluation	7,952	8,251	10,443	7,559	5,964	13,654	7,867	7,945	10,851	9,548	4,463		94,495	90,36
Military Construction	1,020	753	847	560	679	826	764	713	781	789	783		8,514	8,28
Family Housing	86	96	120	99	95	142	114	110	130	125	204		1,320	1,14
Revolving and Management Funds	204	1,038	1,488	-203	-425		281	-583	706	182	97		3,128	3,18
Other	261	-286	-23	-387	-116	-	118	-406	-355	177	101		-931	-1,23
Total Department of DefenseMilitary Programs	76,530	51,529	67,000	50,864	50,862	66,640	67,179	49,439	61,491	63,370	48,948		653,852	627,39
Department of Education	7,709	7,076	6,696	9,566	9,101	11,947	10,297	8,995	53,980	11,923	14,781		152,071	151,73
Department of Energy	3,235	2,457	3,255	2,540	2,512	3,223	3,347	2,267	2,471	2,230	2,847		30,384	29,00
Department of Health and Human Services:	0.045	0.074	0.044	0.004	0.4.40	0.000	0.405	0.000	0 100	0.000	0.040		05 470	00.07
National Institutes of Health	3,015	3,371	3,211	3,001	3,140	3,302	3,495	3,089	3,409	3,096	3,348		35,476	32,87
Centers for Medicare and Medicaid Services: Grants to States for Medicaid	41,626	37,583	44,283	41,274	39,758	45,434	45,768	43,613	43,489	17 752	44,719		475,299	417,24
Federal Hospital Insurance Trust Fund	38,636		,		29,678					,	15,357		319,257	373,51
Federal Supplementary Medical Insurance	50,050	10,105	50,500	50,501	23,070	30,771	50,775	14,212	55,011	55,701	15,557		515,257	575,51
Trust Fund	68,707	17,538	39,510	38,290	40,364	40,573	65,811	17,564	49,232	70,968	17,336		465,893	464,20
Other	42,745		38,814		,	'					34,279		425,595	
Administration for Children and Families	5,045	4,708	5,474	4,246	4,690	5,899	6,437	5,746	6,990	7,489	5,987		62,712	54,92
Other	-41,865	-35,111	-38,719	-29,102	-58,017	-35,778	-40,019	-44,388	-47,411	-39,962	-33,728		-444,101	-341,23
Department of Homeland Security	13,079	7,684	6,879	5,945	5,830		8,246	6,284	8,834	5,867	6,722		82,420	59,94
Department of Housing and Urban Development	3,876	3,965	3,817	3,373	4,336	2,900	2,051	3,853	4,044	-7,455	3,828		28,589	
Department of the Interior	1,208	906	1,654	1,182	1,024		955	1,131	2,048		1,175		13,784	
Department of Justice	2,597	3,290	3,152	3,660	3,061	2,636	3,561	3,477	3,760	3,167	3,094		35,455	34,79
Department of Labor:	00.005	00.075	05.005	10.000	00.07	04.005	40.445	47.070	40.07	40.000	45 55 1		000 000	170.5
Unemployment Trust Fund	23,688				22,077			17,073		13,802			220,683	
Other	-836	4,172	4,856		22,914			19,361	21,882		15,011		168,804	
Department of State	3,493	2,422	2,727	2,082	1,326	4,019	2,444	2,270	2,466	5,271	3,313		31,833	28,79
Department of Transportation: Highway Trust Fund	4,135	3,597	3,734	2,345	2,964	2,951	2,742	3,104	4,199	4,139	4,470		38,380	40,66
Other	3,809	4,177	6,162		6,015		6,690	4,236	5,157	4,139	4,470		53,383	40,00
Department of the Treasury:	0,000		0,102	0,000	0,010	0,001	0,000	1,200	0,101	1,040	1,002		00,000	
Interest on Treasury Debt Securities (Gross)	20,076	32,744	79,625	27,266	32,282	36,639	45,537	45,714	99,290	47,815	57,719		524,707	483,8

Table 7. Receipts and Outlays of the U.S. Government by Month, Fiscal Year 2021 - Continued

													-	Com-
Classification	Oct.	Nov.	Dec.	Jan.	Feb.	March	April	Мау	June	July	Aug.	Sept.	Fiscal Year to Date	parable Period Prior F.Y
utlays: - Continued														
Other	16,213	10,663	8,220	175,802	47,650	372,930	90,121	169,984	80,416	50,028	65,880		1,087,906	647,27
Department of Veterans Affairs:														
Compensation and Pensions	17,831	622	17,968	1,087	9,393	9,594	18,495	579	10,005	18,693	1,125		105,391	100,09
National Service Life	42						47	38	32	49	38		486	
Other	12,051	8,190	,	8,318	9,254		12,713	8,776	7,883	9,706	9,338		106,705	- ,
Corps of Engineers	847		,		610		632	654	832	445	635		7,554	
Other Defense Civil Programs	11,663	487	,	,	4,688	,	8,244	-530	4,100	9,359	-2,199		53,198	
Environmental Protection Agency	813		686		601		803	669	837	578	640		7,541	
Executive Office of the President	44				35		45		29	40	36		393	
General Services Administration	56	-234	334	-411	-286	84	-62	-167	39	-240	-296		-1,183	-12
International Assistance Programs:	312	1,484	515	328	3,241	471	367	543	479	-785	-171		6 795	11,31
International Security Assistance Multilateral Assistance	25				'					-785	413		6,785 2,129	
Agency for International Development	471	1,236			1,455	,	635	1,054	807	1,017	593		9,461	
Other	227	97			999		321	-722		-940	325		-1,116	
National Aeronautics and Space Administration	1,993			1,355	1,606		1,818	1,622		1,601	2,131		20,450	
National Science Foundation	600	'		497	559		564	543	575	761	837		6,590	
Office of Personnel Management	8,888			9,271	8,119		9,074	9,126	8,773	9,581	9,068		98,872	
Small Business Administration	2,476					· ·					-17,950		319,954	
Social Security Administration:	, -			, -	,	/		/ -	- ,	- ,	,		,	, -
Federal Old-Age and Survivors Insurance Trust Fund (Off-Budget)	80,821	80,563	99,288	63,344	82,093	82,361	82,525	82,573	87,805	83,062	83,466		907,901	868,66
Federal Disability Insurance Trust Fund														
(Off-Budget)	12,131	11,815	17,993	5,964	11,958		12,138	12,006	12,027	11,887	11,896		131,788	134,87
Other	9,403	341	9,393	262	4,891	4,787	9,409	462	4,614	9,157	364		53,082	53,37
Deposit Insurance Fund	629		,		-590		175	-343	'	378	-436		-5,643	
FSLIC Resolution Fund	(**)	(**)	(**)	(**)	(**)	(**)	(**)	(**)	(**)	(**)	(**)		(**)	1
Postal Service:														
Off-Budget:														
Public Enterprise Funds	1,162		,		176		756	-196	-12	-676	-106		-2,572	· ·
Other	7												267	
Other			-3	55 -227	-228		-95	-72		-185	-85		55	
Tennessee Valley Authority Other	-57 3,092	115 3,733		1,763	3,330		1,603	2,005		3,700	3,002		-788 22,720	
Undistributed Offsetting Receipts:	3,092	3,733	1,117	1,703	3,330	1,492	1,005	2,003	-2,110	3,700	3,002		22,120	20,72
Employer Share, Employee Retirement	-26,054	-7,683	-7,677	-7,379	-7,455	-7,329	-8,275	-7,614	-7,985	-7,505	-8,066		-103.022	-92,77
Interest Received by Trust Funds	11,168		,		-5,196		-7,816		-57,860	-7,956			-145,383	- ,
Rents and Royalties on the Outer Continental	. 1,100	2,010	01,102	1,000	0,100	0,010	1,010	0,001	01,000	.,	,		1 10,000	101,00
Shelf Lands	-47	-278	-353	-129	-292	-639	-406	-74	-607	-210	-806		-3,841	-3,50
Other		(**)	(**)	(**)	-4,476		(**)	(**)	(**)	(**)	(**)		-4,476	
Totals This Year:														
Total Outlays	521,768	364,819	489,682	547,483	559.236	927,217	664,766	595,698	623,359	564,050	439,013		6,297,090	
(On-Budget)	439 355	274 627	412 233	487 184	466 710	835,564	577 910	503 113	561 348	482 202	345 560		5,385,804	
		-	-	-	-	91,653				-			911,286	
(Off-Budget)														
Total-Surplus (+) or Deficit (-)		-		-		-659,603				-			-2,710,635	
(On-Budget)	-271,120	-130,354	-147,753	-191,871	-292,858	-650,197	-241,004	-119,158	-170,215	-295,424	-154,329		-2,664,284	
(Off-Budget)	-12,950	-14,913	4,191	29,039	-18,064	-9,405	15,425	-12,796	-3,945	-6,626	-16,306		-46,351	
Total Borrowing from the Public	78,616	251,250	284,064	11,544	110,206	226,219	65,521	-30,179	311,416	-40,279	-30,375		1,238,003	4,019,00
Total-Outlays Prior Year	379,988	434,024	349,091	404,883	423,229	355,754	979,885	572,614	1,104,9 03	626,487	423,233			6,054,09
(On-Budget)	300,962	345,901	302,065	326,440	334,290	266,410	900,847	481,642	1,049,2 84	547,234	333,469			5,188,54
(Off-Budaet)	79,026	88,122	47,026	78,443	88.939	89.344	79.038	90.972	55.619	79.253	89.764			865.54
(Off-Budget) Total-Sumlus (+) or Deficit (-) Prior Year						89,344								
(Off-Budget) Total-Surplus (+) or Deficit (-) Prior Year (On-Budget)	-134,467	-208,838	-13,286	-32,595	-235,278	89,344 -118,988 -113,342	-738,022	-398,754	-864,074	-62,992	-200,012			865,54 -3,007,30 -3,021,28

Note: Details may not add to totals due to rounding.

(**) Less than absolute value of \$500,000

... No Transactions

Table 8. Trust Fund Impact on Budget Results and Investment Holdings as of August 31, 2021

[\$ millions]

	I	[\$ millioi	10]	1			-		
Classification	This Month			Fiscal Year to Date			Securities Held as Investments Current Fiscal Year		
	Build	Outlays	Excess	Receipts	Outlays	Excess	Beginning of		Close of
1	Receipts						This Year	This Month	This Month
Trust Receipts, Outlays, and Investments Held:									
Airport and Airway	1,431	1,726	-296	26,973	20,027	6,946	7,900	17,619	17,661
Black Lung Disability	33	15	18	234	182	53			
Federal Disability Insurance	11,459	11,896	-437	131,443	131,788	-345	97,209	97,420	97,068
Federal Employees Life and Health		-56	56		-1,227	1,227	77,459	78,588	78,659
Federal Employees Retirement	3,781	7,724	-3,943	68,130	85,809	-17,679	983,520	969,795	955,633
Federal Hospital Insurance	24,825	15,608	9,217	314,353	321,195	-6,842			
Federal Old-Age and Survivors Insurance	67,492	83,466	-15,975	859,590	907,901	-48,311	2,811,213	2,779,001	2,763,094
Federal Supplementary Medical Insurance	44,053	17,336	26,718	514,655	465,893	48,762	87,477	149,550	173,498
Hazardous Substance Superfund	56	110	-54	1,466	1,246	220	4,933	5,241	5,190
Highways	4,012	5,258	-1,246	45,469	46,532	-1,063	12,081	14,703	13,671
Military Advances	2,656	2,640	15	32,969	31,172	1,797			
Military Retirement	14,641	434	14,208	173,083	57,781	115,302	916,264	1,016,673	1,030,891
Railroad Retirement	1,068	1,201	-134	19,246	15,151	4,095	1,737	2,352	2,561
Unemployment	6,012	15,582	-9,571	269,279	220,854	48,426	50,515	52,365	60,183
Veterans Life Insurance	1	54	-53	82	646	-564	3,170	2,660	2,605
All Other Trust	905	886	20	14,402	8,126	6,277	172,760	160,881	172,706
Total Trust Fund Receipts and Outlays and Investments									
Held from Table 6-D	182,424	163,880	18,544	2,471,374	2,313,074	158,300	5,226,239	5,346,848	5,373,418
Less: Interfund Transactions	69,272	69,272		1,233,774	1,233,774				
Trust Fund Receipts and Outlays on the Basis of									
Tables 4 & 5	113,152	94,608	18,544	1,237,600	1,079,300	158,300			
Total Federal Fund Receipts and Outlays	155,285	344,464	-189,179	2,349,669	5,218,604	-2,868,935			
Less: Interfund Transactions	59	59		813	813				
Federal Fund Receipts and Outlays on the Basis of									
Table 4 & 5	155,226	344,405	-189,179	2,348,856	5,217,791	-2,868,935			
Net Budget Receipts & Outlays	268,378	439,013	-170,635	3,586,456	6,297,090	-2,710,635			

Note: Details may not add to totals due to rounding.

Note: Interfund receipts and outlays are transactions between Federal funds and trust funds such as Federal payments and contributions, and interest and profits on investments in Federal securities. They have no net effect on overall budget

receipts and outlays since the receipt side of such transactions is offset against budget outlays. In this table, Interfund receipts are shown as an adjustment to arrive at total receipts and outlays of trust funds respectively. ... No Transactions

Table 9. Summary of Receipts by Source, and Outlays by Function of the U.S. Government, August 2021 and Other Periods [\$ millions]

Classification	This Month	Fiscal Year to Date	Comparable Period Prior Fiscal Year
Receipts			
Individual Income Taxes	123,847	1,829,589	1,447,184
Corporation Income Taxes	3,033	285,119	162,185
Social Insurance and Retirement Receipts:			
Employment and General Retirement	100,426	1,134,490	1,149,050
Unemployment Insurance	6,031	50,939	41,023
Other Retirement	454	5,176	4,778
Excise Taxes	7,441	64,648	60,584
Estate and Gift Taxes	1,728	24,708	15,475
Customs Duties	7,270	72,128	62,501
Miscellaneous Receipts	18,149	119,660	104,006
Total	268,378	3,586,456	3,046,786
Net Outlays			
National Defense	52,038	687,693	659,988
International Affairs	4,810	40,497	62,186
General Science, Space, and Technology	3,421	32,423	30,807
Energy	410	4,344	6,814
Natural Resources and Environment	3,687	38,114	37,814
Agriculture	889	48,075	45,705
Commerce and Housing Credit	-1,726	321,455	573,034
Transportation	11,352	139,936	130,705
Community and Regional Development	-10,938	40,577	53,683
Education, Training, Employment, and Social Services	16,921	185,260	181,648
Health	70,831	725,158	684,392
Medicare	19,904	636,788	711,480
Income Security	93,290	1,568,888	1,190,466
Social Security	95,361	1,039,703	1,003,709
Veterans Benefits and Services	10,553	213,042	197,949
Administration of Justice	5,710	65,632	64,937
General Government	29,587	262,646	169,087
Net Interest	41,786	358,199	345,963
Undistributed Offsetting Receipts	-8,872	-111,338	-96,277
Total	439,013	6,297,090	6,054,092

Note: Details may not add to totals due to rounding.

Г

Explanatory Notes

1. Flow of Data into Monthly Treasury Statement

The Monthly Treasury Statement (MTS) is assembled from data in the central accounting system. The major sources of data include monthly accounting reports by Federal entities and disbursing officers, and daily reports from the Federal Reserve banks. These reports detail accounting transactions affecting receipts and outlays of the Federal Government and off-budget Federal entities, and their related effect on the assets and liabilities of the U.S. Government. Information is presented in the MTS on a modified cash basis.

2. Notes on Receipts

Receipts included in the report are classified into the following major categories: (1) budget receipts and (2) offsetting collections (also called applicable receipts). Budget receipts are collections from the public that result from the exercise of the Government's sovereign or governmental powers, excluding receipts offset against outlays. These collections, also called governmental receipts, consist mainly of tax receipts (including social insurance taxes), receipts from court fines, certain licenses, and deposits of earnings by the Federal Reserve System. Refunds of receipts are treated as deductions from gross receipts.

Offsetting collections are from other Government accounts or the public that are of a business-type or market-oriented nature. They are classified into two major categories: (1) offsetting collections credited to appropriations or fund accounts, and (2) offsetting receipts (i.e., amounts deposited in receipt accounts). Collections credited to appropriation or fund accounts normally can be used without appropriation action by Congress. These occur in two instances: (1) when authorized by law, amounts collected for materials or services are treated as reimbursements to appropriations and (2) in the three types of revolving funds (public enterprise, intra governmental, and trust); collections are netted against spending, and outlays are reported as the net amount.

Offsetting receipts in receipt accounts cannot be used without being appropriated. They are subdivided into two categories: (1) proprietary receipts - these collections are from the public and they are offset against outlays by agency and by function, and (2) intra governmental funds - these are payments into receipt accounts from Governmental appropriation or fund accounts. The transactions may be intrabudgetary when the payment and receipt both occur within the budget or from receipts from off-budget Federal entities in those cases where payment is made by a Federal entity whose budget authority and outlays are excluded from the budget totals.

Intrabudgetary transactions are subdivided into three categories: (1) interfund transactions, where the payments are from one fund group (either Federal funds or trust funds) to a receipt account in the other fund group; (2) Federal intrafund transactions, where the payments and receipts both occur within the Federal fund group; and (3) trust intrafund transactions, where the payments and receipts both occur within the trust fund group.

Offsetting receipts are generally deducted from budget authority and outlays by function, by subfunction, or by agency. There are four types of receipts, however, that are deducted from budget totals as undistributed offsetting receipts. They are: (1) agencies' payments (including payments by off-budget Federal entities) as employers into employees retirement funds, (2) interest received by trust funds, (3) rents and royalties on the Outer Continental Shelf lands, and (4) other interest (i.e., interest collected on Outer Continental Shelf money in deposit funds when such money is transferred into the budget).

3. Notes on Outlays

Outlays are generally accounted for on the basis of checks issued, electronic funds transferred, or cash payments made. Certain outlays do not require issuance of cash or checks. An example is charges made against appropriations for that part of employees' salaries withheld for taxes or savings bond allotments - these are counted as payments to the employee and credits for whatever purpose the money was withheld. Outlays are stated net of offsetting collections (including receipts of revolving and management funds) and of refunds. Interest on the public debt (public issues) is recognized on the accrual basis. Federal credit programs subject to the Federal Credit Reform Act of 1990 use the cash basis of accounting and are divided into two components. The portion of the credit activities that involve a cost to the Government (mainly subsidies) is included within the budget program accounts. The remaining portion of the credit activities are in non-budget financing accounts. Outlays of off-budget Federal entities are excluded by law from budget totals. However, they are shown separately and combined with the onbudget outlays to display total Federal outlays.

4. Processing

The data on payments and collections are reported by account symbol into the central accounting system. In turn, the data are extracted from this system for use in the preparation of the *MTS*.

There are two major checks which are conducted to assure consistency of the data reported:

1. Verification of payment data. The monthly payment activity reported by Federal entities on the Statements of Transactions is compared to the payment activity of Federal entities as reported by disbursing officers.

2. Verification of collection data. Reported collections appearing on Statements of Transactions are compared to deposits as reported by Federal Reserve Banks.

5. Other Sources of Information About Federal Government Financial Activities

- A Glossary of Terms Used in the Federal Budget Process, 2005 (Available from the U.S. Government Accountability Office, at calling 202-512-6000. This glossary provides a basic reference document of standardized definitions of terms used by the Federal Government in the budget making process).
- Daily Treasury Statement (Available on the internet at http://www.fms.treas.gov/dts/). The Daily Treasury Statement is published each working day of the Federal Government and provides data on the cash and debt operations of the Treasury.
- Monthly Statement of the Public Debt of the United States (Available on the internet at http://www.treasurydirect.gov/govt/reports/pd/ mspd/mspd.htm). This publication provides detailed information concerning the public debt.
- Treasury Bulletin (Available from GPO, Washington, D.C. 20401 on a subscription or single copy and on the internet at https://fiscal.treasury.gov/reports-statements/treasury-bulletin/). Quarterly, contains a mix of narrative, tables, and charts on Treasury issues, Federal financial operations, international statistics, and special reports.
- Budget of the United States Government, Fiscal Year 20_ (Available from GPO, Washington, D.C. 20401 on a subscription basis only and on the internet at http://www.access.gpo.gov/usbudget). This publication is a single volume which provides budget information and contains:

- Appendix, The Budget of the United States Government, FY 20__

- The United States Budget in Brief, FY 20___
- Analytical Perspectives
- Historical Tables
- Combined Statement of Receipts, Outlays, and Balances of the United States Government (Available from Bureau of the Fiscal Service, U.S. Department of Treasury, Washington, D.C. 20227 and on the internet at http://www.fiscal.treasury.gov/fsreports/rpt/combStmt/combStmt_home.htm). This report includes budgetary results at the summary level and presents individual receipt and appropriation accounts at the detail level.

Scheduled Release

The release date for the September 2021 Statement is subject

to completion of year-end reporting requirements.

Internet service subscribers can access the current issue of the Monthly Treasury Statement through the Bureau of the Fiscal Service's website:

 $http://www.fiscal.treasury.gov/fsreports/rpt/mthTreasStmt/mthTreasStmt_home.htm$