# Monthly Treasury Statement

### **Receipts and Outlays of the United States Government**

For Fiscal Year 2025 Through February 28, 2025, and Other Periods





### Highlight

Outlays for military active duty and retirement, veterans benefits, Supplemental Security Income, and Medicare payments to health maintenance organizations and prescription drug plans accelerated into January, because February 1, 2025, the normal payment date, fell on a non-business day.

Outlays for military active duty and retirement, veterans benefits, Supplemental Security Income, and Medicare payments to health maintenance organizations and prescription drug plans accelerated into February, because March 1, 2025, the normal payment date, fell on a non-business day.

### Contents

Summary	Page 5
Receipts	Page 10
Outlays	Page 11
Means of Financing	Page 25
Receipts/Outlays by Month	Page 35
Federal Trust Funds/ Securities	Page 37
Receipts by Source/Outlays by Function	
Explanatory Notes	Page 39

### Introduction

The Monthly Treasury Statement of Receipts and Outlays of the United States Government (MTS) is prepared by the Bureau of the Fiscal Service, Department of the Treasury and, after approval by the Fiscal Assistant Secretary of the Treasury, is normally released on the 8th workday of the month following the reporting month. The publication is based on data provided by Federal entities, disbursing officers, and Federal Reserve banks.

### **AUDIENCE**

The *MTS* is published to meet the needs of those responsible for or interested in the cash position of the Treasury, those who are responsible or interested in the Government's budget results; and individuals and businesses whose operations depend upon or are related to the Government's financial operations.

### **DISCLOSURE STATEMENT**

This statement summarizes the financial activities of the Federal Government and off-budget Federal entities conducted in accordance with the Budget of the U.S. Government, i.e., receipts and outlays of funds, the surplus or deficit, and the means of financing the deficit or disposing of the surplus. Information is presented on a modified cash basis; receipts are accounted for on the basis of collections; refunds of receipts are treated as deductions from gross receipts; revolving and management fund receipts, reimbursements and refunds of monies previously expended are treated as deductions from gross outlays; and interest on the public debt (public issues) is recognized on the accrual basis. Major information sources include accounting data reported by Federal entities, disbursing officers, and Federal Reserve banks.

### TRIAD OF PUBLICATIONS

The *MTS* is part of a triad of Treasury financial reports. The *Daily Treasury Statement* is published each working day of the Federal Government. It provides data on the cash and debt operations of the Treasury based upon reporting of the Treasury account balances by Federal Reserve banks. The *MTS* is a report of Government receipts and outlays, based on agency reporting. The *Combined Statement of Receipts, Outlays, and Balances of the United States Government* is the official publication of the detailed receipts and outlays of the Government. It is published annually in accordance with legislative mandates given to the Secretary of the Treasury.

### DATA SOURCES AND INFORMATION

The Explanatory Notes section of this publication provides information concerning the flow of data into the *MTS* and sources of information relevant to the *MTS*.

Figure 1. Receipts, Outlays, and Surplus/Deficit for February 2025

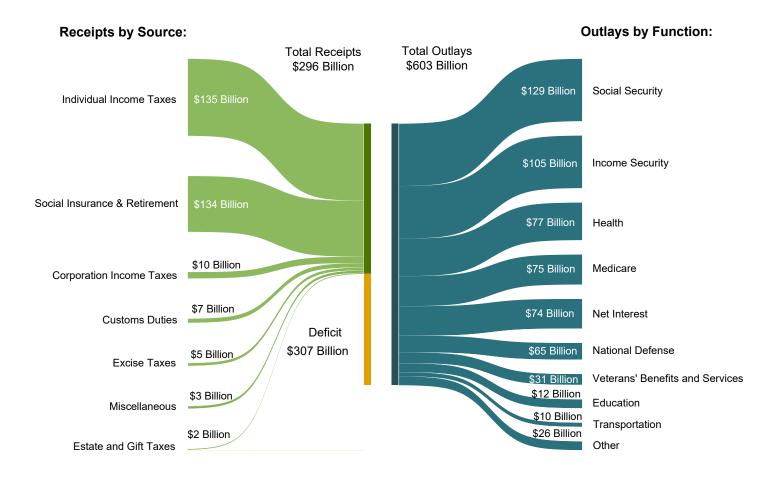


Figure 2. Cumulative Receipts, Outlays, and Surplus/Deficit through Fiscal Year 2025

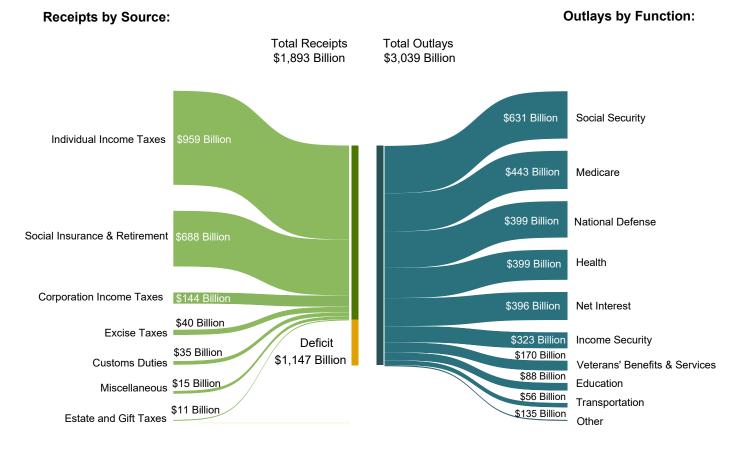


Table 1. Summary of Receipts, Outlays, and the Deficit/Surplus of the U.S. Government, Fiscal Years 2024 and 2025, by Month [\$ millions]

		[t illinoino]						
Period	Receipts	Outlays	Deficit/Surplus (-)					
FY 2024								
October	403,434	469,997	66,564					
November	274,830	588,842	314,012					
December	429,311	558,665	129,354					
January	477,320	499,250	21,930					
February	271,126	567,401	296,275					
March	332,079	568,635	236,556					
April	776,198	566,669	-209,529					
May	323,647	670,778	347,131					
June	466,255	537,220	70,965					
July	330,377	574,119	243,741					
August	306,540	686,620	380,080					
September	526,988	462,298	-64,690					
Year-to-Date	4,918,104	6,750,493	1,832,389					
FY 2025								
October	326,770	584,220	257,450					
November	301,754	668,517	366,763					
December	454,415	541,146	86,732					
January	513,294	641,935	128,640					
February	296,424	603,441	307,017					
Year-to-Date	1,892,657	3,039,259	1,146,602					

Table 2. Summary of Budget and Off-Budget Results and Financing of the U.S. Government, February 2025 and Other Periods
[\$ millions]

Classification	This Month	Current Fiscal Year to Date	Budget Estimates Full Fiscal Year <sup>1</sup>	Comparable Prior Period Year to Date (2024)	Budget Estimates Next Fiscal Year (2026) 1
Total On-Budget and Off-Budget Results:					
Total Receipts	296,424	1,892,657	5,561,646	1,856,020	6,011,381
On-Budget Receipts	194,406	1,388,469	4,255,251	1,369,612	4,644,964
Off-Budget Receipts	102,018	504,189	1,306,395	486,408	1,366,417
Total Outlays	603,441	3,039,259	7,439,295	2,684,155	7,612,734
On-Budget Outlays	477,773	2,483,707	6,035,465	2,160,460	6,124,968
Off-Budget Outlays	125,668	555,552	1,403,830	523,695	1,487,766
Total Surplus (+) or Deficit (-)	-307,017	-1,146,602	-1,877,649	-828,135	-1,601,353
On-Budget Surplus (+) or Deficit (-)	-283,367	-1,095,239	-1,780,214	-790,848	-1,480,004
Off-Budget Surplus (+) or Deficit (-)	-23,650	-51,363	-97,435	-37,287	-121,349
Total On-Budget and Off-Budget Financing	307,017	1,146,602	1,877,649	828,135	1,601,353
Means of Financing:					
Borrowing from the Public	2,586	604,774	1,901,128	1,027,432	1,695,149
Reduction of Operating Cash, Increase (-)	233,443	326,143		-180,210	
By Other Means	70,988	215,685	-23,479	-19,088	-93,796

<sup>1</sup> These estimates are based on the FY 2025 Mid-Session Review, released by the Office of Management and Budget on July 19, 2024.

Note: Details may not add to totals due to rounding.

... No Transactions

Figure 3. Monthly Receipts, Outlays, and Budget Deficit/Surplus of the U.S. Government, Fiscal Years 2024 and 2025

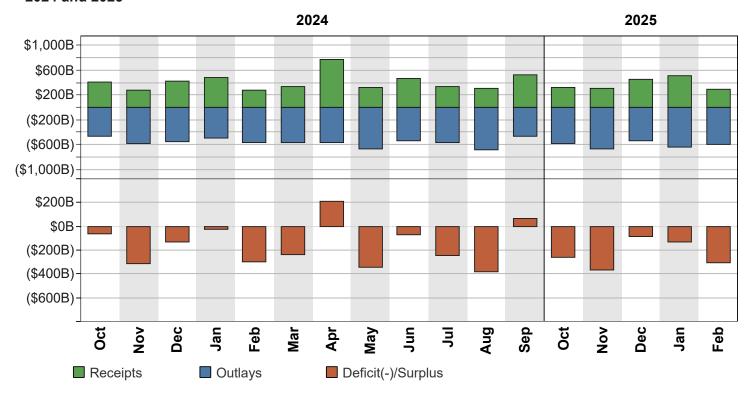
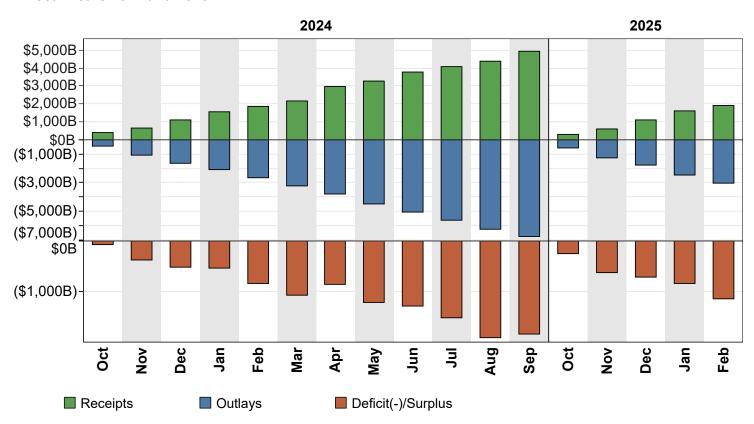


Figure 4. Monthly Receipts, Outlays, and Budget Deficit/Surplus of the U.S. Government, Cumulative, Fiscal Years 2024 and 2025



6

Source data: Table 1

Figure 5. Receipts of the U.S. Government, by Source, Fiscal Year 2025

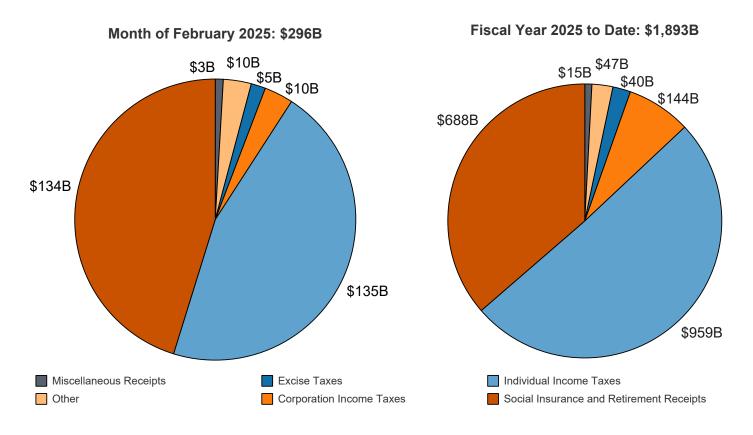
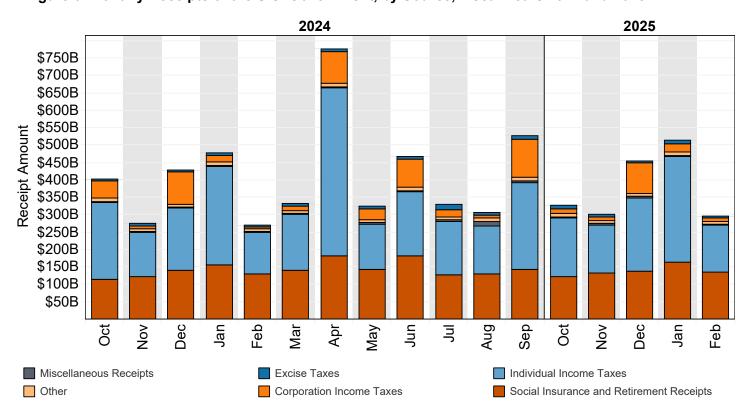


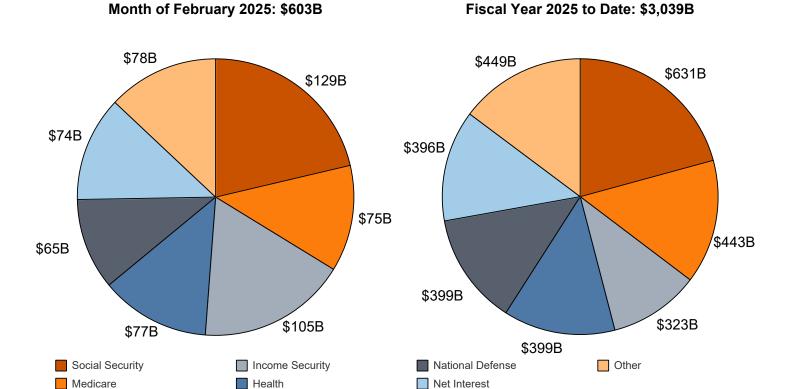
Figure 6. Monthly Receipts of the U.S. Government, by Source, Fiscal Years 2024 and 2025



<sup>&</sup>quot;Other" Includes: Customs Duties and Estate and Gift Taxes

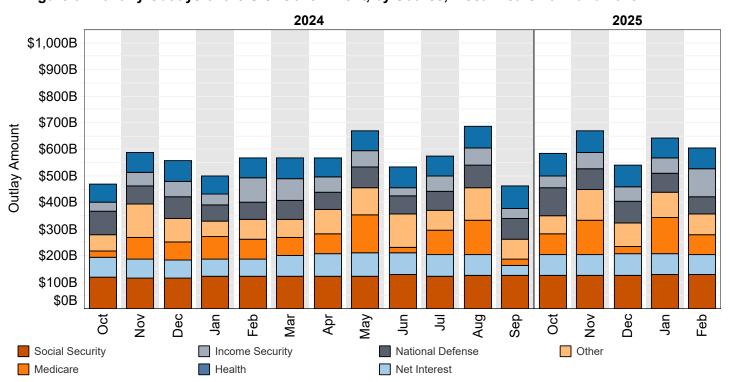
<sup>\*</sup>Disclaimer: Other category is subject to change due to negative balances held.

Figure 7. Outlays of the U.S. Government, by Source, Fiscal Year 2025



\*Disclaimer: Other category is subject to change due to negative balances held.

Figure 8. Monthly Outlays of the U.S. Government, by Source, Fiscal Years 2024 and 2025



"Other" Includes: Administration of Justice, Agriculture, Community and Regional Development, Education, Training, Employment, and Social Services, Energy, General Government, General Science, Space, and Technology, International Affairs, Natural Resources and Environment, Transportation, Undistributed Offsetting Receipts, Veterans' Benefits and Services.

Note: Details may not add to totals due to rounding

Table 3. Summary of Receipts and Outlays of the U.S. Government, February 2025 and Other Periods

[\$ millions] Budget Comparable Current This Estimates Classification Fiscal Year Prior Period Month **Full Fiscal** to Date Year to Date Year **Budget Receipts** Individual Income Taxes 135,400 958,715 928,473 2,686,312 Corporation Income Taxes 9,866 143,783 174,465 702,522 Social Insurance and Retirement Receipts: Employment and General Retirement (Off-Budget) 102,018 504,189 486,408 1,306,395 Employment and General Retirement (On-Budget) 28,936 166,809 159,934 552,154 Unemployment Insurance 2.371 13,475 13.553 52.876 Other Retirement 659 3,512 3,027 8,182 Excise Taxes 4,957 39,915 35,207 115,950 Estate and Gift Taxes 2,258 11,350 13,058 37,018 Customs Duties 7.247 35,412 31,628 63,276 Miscellaneous Receipts 2,712 15,498 10,266 36,961 Total Receipts 296,424 1,892,657 1,856,020 5,561,646 (On-Budget) 194,406 1,388,469 1,369,612 4,255,251 102,018 504,189 486,408 (Off-Budget) 1,306,395 **Budget Outlays** Legislative Branch 599 2,981 2,805 7,636 Judicial Branch 771 4,099 3,758 10,348 Department of Agriculture 15.561 102.700 97.023 228.347 Department of Commerce 5,176 1,344 10,661 33,523 Department of Defense--Military Programs 61,355 379,574 344,113 879,758 Department of Education 157,959 8,141 70,781 71,003 Department of Energy 3,782 22,571 19,880 63,466 Department of Health and Human Services 45,068 802,110 667,090 ,868,528 Department of Homeland Security 10,273 51,408 35,781 88,192 Department of Housing and Urban Development 6.022 28.432 26,999 77,742 Department of the Interior 1,550 9,911 7,238 22,757 Department of Justice 4,146 18,578 17,856 50,967 Department of Labor 6.837 24.854 19,179 62,477 Department of State 1,407 13,165 14,193 37,623 Department of Transportation 8,116 47,265 42,553 130,604 Department of the Treasury: Interest on Treasury Debt Securities (Gross) 85.872 478.046 433.369 1.218.526 73,378 134,883 97,521 417,012 Department of Veterans Affairs 30,819 169,496 122,076 388,623 7,812 Corps of Engineers 576 5.316 4.711 Other Defense Civil Programs 6,214 40,869 26,039 79,245 **Environmental Protection Agency** 1,186 27,033 5,139 39,669 Executive Office of the President -448 -264 603 237 -520 -430 2,434 General Services Administration -311 International Assistance Programs 1,896 10,343 11,896 45,189 National Aeronautics and Space Administration 1,782 10,227 10,316 24,707 National Science Foundation 1,018 3,931 3,471 10,658 Office of Personnel Management 8,924 52,827 52,902 132,456 1,610 Small Business Administration 301 1,070 732 134,036 613,745 1,628,325 Social Security Administration 662,770 Independent Agencies 2,957 10,710 78,396 3,437 38,752 Allowances Undistributed Offsetting Receipts: -10,350 -76,227 -74,533 -169,803 Interest Other -9,175 -80,549 -76,079 -149,887 **Total Outlays** 603,441 3,039,259 2,684,155 7,439,295 (On-Budget) 477,773 2.483.707 2.160.460 6.035.465 125,668 555,552 523,695 (Off-Budget) 1,403,830 Surplus (+) or Deficit (-) -307,017 -1,146,602 -828,135 -1,877,649 -283,367 -790,848 -1,095,239 -1,780,214 (On-Budget) -23,650 -37,287 -97,435 (Off-Budget) -51,363

Note: Details may not add to totals due to rounding.

<sup>1</sup> These estimates are based on the FY 2025 Mid-Session Review, released by the Office of Management and Budget on July 19, 2024.

<sup>...</sup> No Transactions

Table 4. Receipts of the U.S. Government, February 2025 and Other Periods

		[\$ millio	nsj							
		This Month		Current	Fiscal Year	to Date	Prior F	iscal Year to	o Date	
Classification	Gross Receipts	Refunds (Deduct)	Receipts	Gross Receipts	Refunds (Deduct)	Receipts	Gross Receipts	Refunds (Deduct)	Receipts	
Individual Income Taxes										
Withheld	171,602			830,818			772,003			
Presidential Election Campaign Fund	3			4			5			
Other	21,323			231,426			261,865			
Total Individual Income Taxes	192,928	57,527	135,400	1,062,248	103,533	958,715	1,033,873	105,400	928,473	
Corporation Income Taxes	12,062	2,196	9,866	157,965	14,182	143,783	192,258	17,793	174,465	
Social Insurance and Retirement Receipts:			-			-	·			
Employment and General Retirement:										
Federal Old-Age and Survivors Insurance Trust Fund:										
Federal Insurance Contributions Act Taxes	86,674		86,674	422,389		422,389	397,844		397,844	
Self-Employment Contributions Act Taxes	534		534	10,902		10,902	10,790		10,790	
Adjustments Attributable to Prior Years-FICA				-5,355		-5,355	4,315		4,315	
Adjustments Attrbutable to Prior Years-SECA				3,060		3,060	2,840		2,840	
Total Federal Old-Age and Survivors Insurance Trust Fund	87,208		87,208	430,995		430,995	415,788		415,788	
Federal Disability Insurance Trust Fund:										
Federal Insurance Contributions Act Taxes	14,719		14,719	71,727		71,727	67,559		67,559	
Self-Employment Contributions Act Taxes	91		0.4			4.0=0			4 000	
Adjustments Attributable to Prior Years-FICA						000			700	
Adjustments Attributable to Prior Years-SECA				500		500			40.4	
Total Federal Disability Insurance Trust Fund	14,810		14,810			70.400	70,620		70.000	
Federal Hospital Insurance Trust Fund:										
Federal Insurance Contributions Act Taxes	27,959		27,959	157,616		157,616	147,617		147,617	
Self-Employment Contributions Act Taxes	235		005			4,843			4.07.4	
Adjustments Attributable to Prior Years-FICA				070		070			4.000	
Adjustments Attributable to Prior Years-SECA				0.005		0.005	,		0.004	
Total Federal Hospital Insurance Trust Fund	28,194		28,194			163,785			157,153	
Railroad Retirement:		:	==,	,			,		,	
Rail Pension and Supplemental Annuity	417	(**)	417	1,626	-1	1,627	1,449	2	1,447	
Social Security Equivalent Account	325	٠,	325			1,396		3		
Total Employment and General Retirement	130,954						· ·	5		
Unemployment Insurance:	130,934	( )	130,334	070,990	-1	070,990	040,540	3	040,040	
Deposits by States	2,257	•	2,257	9,918		9,918	10,362		10,362	
Federal Unemployment Taxes	119									
Railroad Unemployment Taxes	(**)		/++\							
Total Unemployment Insurance	2,376			13,503				12		
	2,070		2,071	10,000		=====	10,000			
Other Retirement:	653		CE 7	2.504		2 504	2.040		2.040	
Federal Employees' RetirementEmployee Share  Non-Federal Employees Retirement	657 2		2			3,504 9			3,019	
Total Other Retirement	659		659			0.540				
Total Social Insurance and Retirement Receipts	133,989	5	133,985	688,011	27	687,985	662,939	17	662,923	
Excise Taxes:				4= 000	0.040	44 500	44 = 22	2 2 2 4	40.400	
Miscellaneous Excise Taxes	167									
Airport and Airway Trust Fund	1,878									
Highway Trust Fund	3,788									
Black Lung Disability Trust Fund	24									
Total Excise Taxes	5,856									
Estate and Gift Taxes	2,281	23	2,258	11,571	221	11,350	13,611	553	13,058	
Customs Duties	7,675	429	7,247	38,265	2,853	35,412	34,143	2,515	31,628	
Miscellaneous Receipts:										
Deposit of Earnings, Federal Reserve System	847	·	847	2,116		2,116	665		665	
Universal Service Fund	725					0.500	3,465		0.405	
All Other	1,142									
Total Miscellaneous Receipts	2,715	3	2,712	15,506	8	15,498	10,275	9	10,266	
Total Receipts	357,505	61,082	296,424	2,016,965	124,308	1,892,657			1,856,020	
Total On-Budget	255,487									
-			400.040			F04400				
Total Off-Budget	102,018		102,018	504,189		504,189	486,408		486,408	

Note: Details may not add to totals due to rounding.

... No Transactions

(\*\*) Less than absolute value of \$500,000

Table 5. Outlays of the U.S. Government, February 2025 and Other Periods

[\$ millions]									
		This Month		Current	Fiscal Year	to Date	Prior I	Fiscal Year to	o Date
Classification	Gross Outlays	Applicable Receipts	Outlays	Gross Outlays	Applicable Receipts	Outlays	Gross Outlays	Applicable Receipts	Outlays
Legislative Branch:			Į.						
Senate	110	(**)	110	557	1	556	504	. 1	503
House of Representatives	166	(**)	165	874	. 2	872	853	2	85
Joint Items	3		3	11		11	8		
Capitol Police	62		62	316					29
Congressional Budget Office	5		5	27			26		2
Architect of the Capitol	74	` '	74	363			324		
Library of Congress	72		71	358					
Government Publishing Office	23 74		23 74	96 336		000			34
Government Accountability Office United States Tax Court	(		6	29					2
Other Legislative Branch Agencies	7		7	39		00			3
Proprietary Receipts from the Public		_	-2						
Intrabudgetary Transactions	(**)		(**)	-3		-3			-:
TotalLegislative Branch	602			3,004	23	2,981	2,827	21	2,80
Judicial Branch:	-								
Supreme Court of the United States	12		12	63		63	56		50
Courts of Appeals, District Courts, and Other Judicial									
Services	749		749	3,951		3,951	3,538		3,53
Other	38		38	336		336	294		29
Proprietary Receipts from the Public		. 29	-29		64			66	
Intrabudgetary Transactions	1		1	-186			-64		-64
TotalJudicial Branch	800	29	771	4,163	64	4,099	3,824	66	3,758
Department of Agriculture:									
Agricultural Research Service	171		171	786		786	780		780
National Institute of Food and Agriculture:									
Research and Education Activities	84		84	453		453			388
Extension Activities	67		67	274			239		239
Other	13		13	68		68	65 965		65
Animal and Plant Health Inspection Service Food Safety and Inspection Service	295 100		295 100	958 443		958 443	493		965 493
Agricultural Marketing Service	255		251	1,299			1,423		1,408
Risk Management Agency:	200		201	1,200		1,210	1,120	10	1,100
Administrative and Operating Expenses	6		6	27		27	30		30
Federal Crop Insurance Corporation Fund	1,660		1,438	13,823			14,332		8,82
Farm Service Agency:			•				•		
Salaries and Expenses	131		131	453		453	474		474
USDA Supplemental Assistance	3		3	3		3	(**)		(**
Agricultural Disaster Relief Fund	(**		(**)	(**)		(**)	(**)		(**
Commodity Credit Corporation	630	534	96	9,918	1,843		9,236	1,709	7,527
Tobacco Trust Fund	2		2	2		2	(**)		(**
Agricultural Credit Insurance Fund	6	1	5	303	9	294	816	18	798
Other	169		169	580					65
TotalFarm Service Agency	941	534	406	11,260	1,851	9,409	10,591	1,727	8,864
Natural Resources Conservation Service:									
Conservation Operations	83		83	514					442
Farm Security and Rural Investment Programs	257		257	2,125					1,834
Other	38		38	171		00	159		159
Rural Development	61		61	90		90	98		98
Rural Housing Service: Rural Housing Insurance Fund	4	20	10	250	100	150	223	172	5′
Rental Assistance Program	14 151		-16 151	256 714					625
Other	53		53	188		188			153
Rural Utilities Service:		•		100		100	100	•	100
Rural Electrification and Telecommunications Fund	1	(**)	1	31	8	24	56	148	-92
Other	66		65	488					
Foreign Agricultural Service	68		68	731		731	881		88
Food and Nutrition Service:									
Supplemental Nutrition Assistance Program	8,129		8,129	45,196		45,196	45,019		45,019
Child Nutrition Programs			2,330	14,942		44040			14,300
Office (Validion) Tograms	2,330		_,000	,					
Special Supplemental Nutrition Program for Women,	2,330		2,000	,					
-	2,330 565		565	3,399		3,399	2,911		2,91
Special Supplemental Nutrition Program for Women,							2,911 272		2,91 <sup>2</sup> 272 62,502

Table 5. Outlays of the U.S. Government, February 2025 and Other Periods - Continued [\$ millions]

		[\$ millio	ns]							
		This Month		Current	Fiscal Year	to Date	Prior Fiscal Year to Date			
Classification	Gross Outlays	Applicable Receipts	Outlays	Gross Outlays	Applicable Receipts	Outlays	Gross Outlays	Applicable Receipts	Outlays	
Department of Agriculture: - Continued Forest Service:										
National Forest System	160	)	160	946		946	1,109		1,109	
Capital Improvement and Maintenance	9		9	128		128	103		103	
Wildland Fire Management	241		241	2,444		2,444	1,568		1,568	
Forest Service Permanent Appropriations	19		19	102		102	91		9	
Other	224		224	1,035		1,035	1,007		1,007	
TotalForest Service	654		654	4,655		4,655	3,878		3,878	
Other	283		283	2,175	. ,	2,175	4,753	25		
Proprietary Receipts from the Public	-2		-66	-2		-919	-1	637	-638	
Intrabudgetary Transactions	16		16	1,071		1,071	-59		-59	
TotalDepartment of Agriculture	16,417	856	15,561	106,406	3,706	102,700	105,266	8,243	97,023	
Department of Commerce:										
Economic Development Administration	118		118	461		461	391		391	
Bureau of the Census International Trade Administration	124 48		124 48	594 225		594 225	580 236		580 236	
National Oceanic and Atmospheric Administration	508			3,496		3,491	2,575			
National Institute of Standards and Technology	147		147	5,090		5,090	617		617	
National Telecommunications and Information Administration	137		137	857		591	698	283	414	
Other	102	. 5	97	157	29	128	359	25	334	
Proprietary Receipts from the Public		-167	167		-81	81		-37	37	
Intrabudgetary Transactions	1		1	1		1	(**)		(**	
Offsetting Governmental Receipts		` '	(**)			-2		1		
TotalDepartment of Commerce	1,185	-159	1,344	10,882	221	10,661	5,455	279	5,176	
Department of DefenseMilitary Programs:										
Military Personnel:	F 616		F 610	22.460		22.460	20.650		29,650	
Department of the Army Department of the Navy	5,610 4,745		5,610 4,745	33,169 28,848		33,169 28,848	29,650 24,471		29,650	
Department of the Air Force	3,788		3,788	23,161		23,161	18,428		40.40	
Defense Agencies				22,588		22,588	19,874		19,874	
TotalMilitary Personnel	14,143		14,143	107,767		107,767	92,422		92,422	
Operation and Maintenance:										
Department of the Army	6,052	·····	6,052	31,183		31,183	29,551		29,55	
Department of the Navy	6,465		6,465	33,651		33,651	31,049		31,049	
Department of the Air Force	5,874		5,874	31,164		31,164	29,888		29,888	
Defense Agencies	7,206		7,206	42,529		42,529	37,333		37,333	
TotalOperation and Maintenance	25,597		25,597	138,527		138,527	127,821		127,82	
International Reconstruction and Other Assistance:										
Department of the Army							2		2	
Procurement:										
Department of the Army	1,800		1,800	10,898		10,898	10,454		10,454	
Department of the Navy	4,524		4,524	27,026		27,026 25,100	26,086		26,086	
Department of the Air Force Defense Agencies	4,143 710		4,143 710	25,100 6,457		6,457	24,056 3,655		24,056 3,655	
TotalProcurement	11,176		11,176	69,482		69,482	64,251		64,25	
Research, Development, Test, and Evaluation:			,	00,102		00,102	0.,20.		0.,20	
Department of the Army	1,327		1,327	6,513		6,513	7,456		7,456	
Department of the Navy	2,053		2,053	10,199		10,199	10,043		10,043	
Department of the Air Force	4,273		4,273	24,748		24,748	22,526		22,526	
Defense Agencies	2,707		2,707	14,429		14,429	13,323		13,323	
TotalResearch, Development, Test, and Evaluation	10,360		10,360	55,890		55,890	53,349		53,349	
Military Construction:										
Department of the Army	205		205	1,152		1,152	867		867	
Department of the Navy	245		245	1,512		1,512				
Department of the Air Force	245		245	1,508		1,508	1,308		1,308	
Defense Agencies	235		235	1,199		1,199	1,140		1,140	
TotalMilitary Construction	931		931	5,372		5,372	5,022		5,022	
Family Housing:			0-	0.40		0.10	000		000	
Department of the Army	35		35	242		242			208	
Department of the Navy  Department of the Air Force	29		29 26	161 167		161 167	139 162		139 162	
Defense Agencies	4		4	78		78	21		2	
Revolving and Management Funds:				, 0		70	<u>-</u> 1			

Table 5. Outlays of the U.S. Government, February 2025 and Other Periods - Continued [\$ millions]

		This Month		Current	t Fiscal Year	to Date	Prior I	Fiscal Year to	Date
Classification	Gross Outlays	Applicable Receipts	Outlays	Gross Outlays	Applicable Receipts	Outlays	Gross Outlays	Applicable Receipts	Outlays
Department of DefenseMilitary Programs: - Continued									
Department of the Navy	1		1	18	3	18	7		,
Defense Agencies:									
Working Capital Fund	-758		-758	2,330	)	2,330	1,393		1,39
Other	-58		-58	5	5	5	24		2
Trust Funds:									
Department of the Army	1		1	5		5			
Department of the Navy	2		2			12			
Department of the Air Force	(**)		(**)			1	2		
Defense Agencies	46		46	235		235	167		16
Proprietary Receipts from the Public:		/11	-41		48	48		88	-8
Department of the Army Department of the Navy		41 -9			70	-76		122	
Department of the Air Force		15			407	-107		7.4	
Defense Agencies		119			474	-474		546	-54
Intrabudgetary Transactions:						** *		0.0	0.
Department of the Army	-4		-4	-12	<u></u>	-12	-66		-6
Department of the Navy	-4		-4	-24		-24			-1
Department of the Air Force	1		1			-64			
Defense Agencies	-7		-7	-8	3	-8			1
Offsetting Governmental Receipts:									
Department of the Army					. (**)	(**)		(**)	(**
TotalDepartment of DefenseMilitary Programs	61,521	166	61,355	380,184	609	379,574	344,944	831	344,11
Department of Education:									
Office of Elementary and Secondary Education:									
Accelerating Achievement and Ensuring Equity	1,015		1,015	9,134		9,134	7,473		7,47
Impact Aid	(**)		(**)	680	)	680	934		93
Education Improvement Programs	370		370	2,938	3	2,938	2,485		2,48
Other	166		166	13,365	5	13,365	25,437		25,43
TotalOffice of Elementary and Secondary Education	1,551		1,551	26,117		26,117	36,330		36,33
Office of Innovation and Improvement	69		69	638	3	638	490		49
Office of English Language Acquisition	45		45	405	5	405	354		35
Office of Special Education and Rehabilitative Services:									
Special Education	895		895	7,414		7,414	6,989		6,98
Rehabilitation Services and Disability Research	181		181	1,973		1,973	1,678		1,67
Special Institutions for Persons with Disabilities	19		19			134			12
Office of Vocational and Adult Education	126		126	983	3	983	934		93
Office of Postsecondary Education:									
Higher Education	128		128			1,584	1,226		1,22
Other	(**)		(**)	164	` '	164		. ,	8
TotalOffice of Postsecondary Education	128		128	1,748	3 (**)	1,748	1,312	(**)	1,31
Office of Federal Student Aid:									
Student Financial Assistance	4,743		4,743			20,072	15,488		15,48
Student Aid Administration	155		155			1,019			84
Federal Direct Student Loans						10,339	6,595		6,59
Federal Family Education Loans	-4		-4		,	-13			
Other TotalOffice of Federal Student Aid	4.004		4 004	18		18			
	4,894					31,435			
Institute of Education Sciences	61		61			307			29
Departmental Management	54		54			291	274		27
Other	6		6		=0.4	27			
Proprietary Receipts from the Public Intrabudgetary Transactions	2		111			-704 12			-67 -5
• .									
TotalDepartment of Education	8,030	-111	8,141	71,485	704	70,781	71,679	676	71,00
Department of Energy:									
National Nuclear Security Administration:									_
Naval Reactors	137		137			787			73
Weapons Activities	1,455					7,843			7,21
Defense Nuclear Nonproliferation	227		227			1,096	1,075		1,07
Other	40		40	220	)	220	199		19
Environmental and Other Defense Activities:	F7.		F71	0.074		2.071	0.050		0.05
Defense Environmental Cleanup Other Defense Activities	571					3,071	2,856 404		2,85
Other Defense Activities	112		112	486		486	404	• •••••	404

Table 5. Outlays of the U.S. Government, February 2025 and Other Periods - Continued [\$ millions]

[\$ millions]										
		This Month		Current	Fiscal Year	to Date	Prior I	Fiscal Year to	Date Date	
Classification	Gross Outlays	Applicable Receipts	Outlays	Gross Outlays	Applicable Receipts	Outlays	Gross Outlays	Applicable Receipts	Outlays	
Department of Energy: - Continued										
Defense Nuclear Waste Disposal	(**)		(**)	(**)		(**)	(**)		(**	
Energy Programs:										
Science	637		637	3,646		3,646	3,348		3,348	
Energy Supply	192		192	1,139		1,139	988		988	
Energy Efficiency and Renewable Energy	337		337	2,038		2,038	1,403		1,400	
Fossil Energy Research and Development	86		86	395		395	343		343	
Uranium Enrichment Decontamination and Decommissioning										
Fund	63		63	352 67		352	337 50		337 50	
Advanced Technology Vehicles Manufacturing Loan Program Title 17 Innovative Technology Loan Guarantee Program	72		2 72	61		67 61	36			
Other	369		299	2,341		2,212	1,166		1,009	
TotalEnergy Programs	1,759		1,689	10,039		9,910	7,671		7,514	
Power Marketing Administration	475		-119	2,298		227	2,771			
Departmental Administration	40		40	234		234	224			
Proprietary Receipts from the Public		400	-130		505	-525		100		
Intrabudgetary Transactions	-241		-241	-776		-776	-740		-740	
TotalDepartment of Energy	4,576	794	3,782	25,297	2,726	22,571	22,411	2,530	19,880	
Department of Health and Human Services:										
Food and Drug Administration	531	1	530	1,622	4	1,618	1,256	3	1,253	
Health Resources and Services Administration	1,463		1,463	6,560		6,560	5,926		5,926	
Indian Health Service	638		638	5,338		5,338	5,338		5,338	
Centers for Disease Control and Prevention	986		986	5,122		5,122	4,777		4,777	
National Institutes of Health	3,739		3,739	19,436		19,436	18,778			
Substance Abuse and Mental Health Services Administration	855		855	3,686		3,686	3,725			
Agency for Healthcare Research and Quality	36		36	140		140	146		146	
Centers for Medicare and Medicaid Services:										
Grants to States for Medicaid	52,656		52,656	263,306		263,306	248,006			
Payments to Health Care Trust Funds	44,856		44,856	232,878		232,878	199,078			
Children's Health Insurance Fund State Grants and Demonstrations	1,445 66		1,445	8,885 299		8,885 299	7,525 217		7,525 217	
						233	217		217	
Federal Hospital Insurance Trust Fund: Benefit Payments	34,420		34,420	189,918		189,918	158,045		158,045	
Administrative Expenses	460		460	1,734		1,734	1,619		1,619	
TotalFederal Hospital Insurance Trust Fund	34,880		34,880	191,652		191,652	159,664		150.00	
Health Care Fraud and Abuse Control	310		310	1,152		1,152	1,019		1,019	
Federal Supplementary Medical Insurance Trust Fund:			0.0	1,102		.,.02	1,010		.,010	
Benefit Payments	43,712		43,712	249,553		249,553	190.845		190.845	
Administrative Expenses	503		503	1,969		1,969	1,891		1,891	
Medicare Prescription Drugs:				,		,,,,,	,		,	
Benefit Payments	10,949		10,949	74,378		74,378	41,292		41,292	
TotalFederal Supplementary Medical Insurance Trust										
Fund	55,165		55,165	325,900		325,900	234,028		234,028	
Other	-10		-10	6,218		6,218	6,623		6,623	
TotalCenters for Medicare and Medicaid Services	189,367		189,367	1,030,289		1,030,289	856,160		856,160	
Administration for Children and Families:										
Temporary Assistance for Needy Families	1,529		1,529	7,179		7,179	7,539		7,539	
Contingency Fund	88		88	173		173	128		128	
Payments to States for Child Support Enforcement and										
Family Support Programs	426		426	1,859		1,859	1,878		1,878	
Low Income Home Energy Assistance	365		365	2,009		2,009	2,523		2,523	
Refugee and Entrant Assistance	578		578	2,844		2,844	2,679			
Child Care Entitlement to States  Payments to States for the Child Care and Development	218		218	1,677		1,677	1,370		1,370	
Block Grant	806	·	806	4,523		4,523	6,315		6,315	
Social Services Block Grant	148		148	712		712			660	
Children and Families Services Programs	1,305		1,305	6,480		6,480	6,058		6,058	
Payments to States for Foster Care and Adoption	,,,,,,,,,,,,,,,,,,,,,,,,,,,,,,,,,,,,,,,		,			,	7.22		.,	
Assistance	857		857	4,177		4,177	4,006		4,006	
Other	46		46	248		248	226			
TotalAdministration for Children and Families	6,367		6,367	31,882		31,882	33,383			
Administration for Community Living	239		239	1,375		1,375	1,162		1,162	
Departmental Management	785		785	4,811		4,811	6,558		6,558	

Table 5. Outlays of the U.S. Government, February 2025 and Other Periods - Continued [\$ millions]

[\$ millions]										
		This Month		Current	Fiscal Year	to Date	Prior I	iscal Year to	o Date	
Classification	Gross Outlays	Applicable Receipts	Outlays	Gross Outlays	Applicable Receipts	Outlays	Gross Outlays	Applicable Receipts	Outlays	
Department of Health and Human Services: - Continued	1									
Other	245		245	1,440		1,440	556		556	
Proprietary Receipts from the Public		15,341	-15,341		76,354	-76,354		70,857	-70,857	
Intrabudgetary Transactions:  Payments for Health Insurance for the Aged:										
Federal Supplementary Medical Insurance Trust Fund	-44,824		-44,824	-224,864		-224,864	-190.904		-190,904	
Payments for Tax and Other Credits:	,==		,	,		,	,		,	
Federal Hospital Insurance Trust Fund	-33		-33	-8,016		-8,016	-8,179		-8,179	
Other	14		14	-354		-354	-731		-731	
TotalDepartment of Health and Human Services	160,410	15,342	145,068	878,467	76,357	802,110	737,950	70,860	667,090	
Department of Homeland Security:										
Departmental Management and Operations	234		234	1,062		1,062			1,000	
Citizenship and Immigration Services	537		537	2,420		2,420	2,313		2,313	
United States Secret Service Transportation Security Administration	274 855		274 855	1,377 4,306		1,377 4,306	1,241 4,088		1,241 4,088	
Immigration and Customs Enforcement	837		837	3,989		3,989			4,000	
U.S. Customs and Border Protection	1,630			8,466		8,446	9,062			
United States Coast Guard	1,021		1,021	5,819		5,819	5,118		5,118	
National Protection and Programs Directorate	175		175	1,189		1,189	1,211		1,211	
Federal Emergency Management Agency:										
Disaster Relief	4,831			22,594		22,594	12,927		12,927	
National Flood Insurance Fund	1,513			6,757			634			
Other	286			1,252		1,252	977		977	
TotalFederal Emergency Management Agency	6,630			30,603		29,998	14,537			
Science and Technology	68		68	328		328				
Domestic Nuclear Detection Office Other	28 63		28 63	148 259		148 259			162 293	
Proprietary Receipts from the Public		450			000				-501	
Intrabudgetary Transactions	-31		-31	278		278			-28	
Offsetting Governmental Receipts		1,745	-1,745		7,576	-7,576		6,497	-6,497	
TotalDepartment of Homeland Security	12,320	2,046	10,273	60,243	8,835	51,408	43,373	7,592	35,781	
Department of Housing and Urban Development:										
Public and Indian Housing Programs:										
Tenant Based Rental Assistance	3,266		3,266	15,190		15,190	13,459		13,459	
Housing Certificate Fund	(**)		(**)	(**)		(**)	54			
Public Housing Capital Fund	28		28			125			343	
Public Housing Operating Fund  Revitalization of Severely Distressed Public Housing	779		779	3,949		3,949	2,962		2,962	
(Hope VI)	(**)		(**)	(**)		(**)	1		1	
Native American Housing Block Grant	84		84	519		519	386		386	
Other	27					159			121	
TotalPublic and Indian Housing Programs	4,184		4,184	19,943		19,943	17,327		17,327	
Community Planning and Development:										
Housing Opportunities for Persons with AIDS	29		29	198		198				
Community Development Fund Home Investment Partnership Program	747 212		747 212	4,106 834		4,106 834	3,583 535		3,583 535	
Neighborhood Stabilization Program	212		^						1	
Homeless Assistance Grants	250		050	1,488		1,488			1,382	
Other	44		44	233		233			188	
TotalCommunity Planning and Development	1,284		1,284	6,862		6,862	5,872		5,872	
Housing Programs:										
Credit Accounts:						0.5				
FHA-Mutual Mortgage Insurance Fund, Program Account FHA-Mutual Mortgage Insurance Capital Reserve Account	-898		12	-6,376		65			-3,422	
FHA-Mutual Mortgage and Cooperative Housing Insurance	-090		-898	-0,370		-6,376	-3,422		-3,422	
Fund, Liquidating Account	(**)	(**)	(**)	1	1	(**)	1	2	-1	
FHA-General and Special Risk Fund, Liquidating Account	4									
Housing for the Elderly or Handicapped Fund,										
Liquidating Account	(**)							32		
HUD Project-Based Rental Assistance	1,404			6,945		6,945				
Housing for the Elderly	78		78			409			382	
Housing for Persons with Disabilities Other Assisted Housing Programs	23		23	107 17		107 17	96 15		45	
Other Assisted Housing Programs Other	11		10	35						
TotalHousing Programs	636									
				-,_ 10		.,.50	3,.30		3,002	

Table 5. Outlays of the U.S. Government, February 2025 and Other Periods - Continued [\$ millions]

Classification  Department of Housing and Urban Development: - Continued Government National Mortgage Association: Guarantees of Mortgage-Backed Securities Management and Administration Other Proprietary Receipts from the Public: FHA-General and Special Risk Fund Other Intrabudgetary Transactions Offsetting Governmental Receipts TotalDepartment of Housing and Urban Development	Gross Outlays -54 191 41 (**)		-55 191 41	Gross Outlays	Fiscal Year Applicable Receipts	to Date Outlays	Prior F Gross Outlays	iscal Year to Applicable Receipts	Outlays
Department of Housing and Urban Development: - Continued Government National Mortgage Association: Guarantees of Mortgage-Backed Securities Management and Administration Other Proprietary Receipts from the Public: FHA-General and Special Risk Fund Other Intrabudgetary Transactions Offsetting Governmental Receipts	-54 191 41	(**) 	-55 191	Outlays	Receipts	Outlays			Outlays
Government National Mortgage Association: Guarantees of Mortgage-Backed Securities Management and Administration Other Proprietary Receipts from the Public: FHA-General and Special Risk Fund Other Intrabudgetary Transactions Offsetting Governmental Receipts	191 41  (**)		191		2				
Guarantees of Mortgage-Backed Securities Management and Administration Other Proprietary Receipts from the Public: FHA-General and Special Risk Fund Other Intrabudgetary Transactions Offsetting Governmental Receipts	191 41  (**)		191		2				
Management and Administration Other Proprietary Receipts from the Public: FHA-General and Special Risk Fund Other Intrabudgetary Transactions Offsetting Governmental Receipts	191 41  (**)		191		2				
Other Proprietary Receipts from the Public: FHA-General and Special Risk Fund Other Intrabudgetary Transactions Offsetting Governmental Receipts	41  (**)	29		969		-343	-376	3	
Proprietary Receipts from the Public: FHA-General and Special Risk Fund Other Intrabudgetary Transactions Offsetting Governmental Receipts	(**)	29	41			969	940		940
FHA-General and Special Risk Fund Other Intrabudgetary Transactions Offsetting Governmental Receipts	(**)			173		173	144		144
Other Intrabudgetary Transactions Offsetting Governmental Receipts	(**)		-29		98	-98		79	-79
Intrabudgetary Transactions Offsetting Governmental Receipts	(**)	217	-217			-222		201	-201
· · ·			(**)	(**)		(**)	-2		-2
TotalDepartment of Housing and Urban Development		1	-1		7	-7		6	-6
Total Dopartinoit of Housing and Orban Dottolopinoit	6,282	260	6,022	28,847	415	28,432	27,373	374	26,999
Department of the Interior:								:	
Land and Minerals Management:									
Bureau of Land Management:									
Management of Lands and Resources	116		116	545		545	558		558
Other	27		23	224		206	198	21	177
Bureau of Ocean Energy Management	15		15	73		73	71 574		71 574
Office of Surface Mining Reclamation and Enforcement  TotalLand and Minerals Management	48 206		202	804 1,646		804 1,628	1,402	21	1,381
Water and Science:	200		202	1,040	10	1,020	1,402		1,001
Bureau of Reclamation:									
Water and Related Resources	231		231	1,436		1,436	969		969
Other	101	5	96	279		189	216	111	106
Central Utah Project	5		5	11		11	8		8
United States Geological Survey	134		134	714		714	655		655
TotalWater and Science	470	5	465	2,440	90	2,350	1,849	111	1,738
Fish and Wildlife and Parks:									
United States Fish and Wildlife Service	253		253	1,789		1,789	1,554		1,554
National Park Service	363	, ,	363	1,908		1,907	1,761	(**)	1,761
TotalFish and Wildlife and Parks	616	(**)	616	3,697	1	3,697	3,315	(**)	3,315
Indian Affairs:	075		075	1 507	/**\	1 507	1 244	/**\	1 244
Bureau of Indian Affairs and Bureau of Indian Education TotalIndian Affairs	275 275		275 275	1,507 1,507	(**)	1,507 1,507	1,344 1,344	(**)	1,344 1,344
Departmental Offices:	210		210	1,507	( )	1,507	1,044	( )	1,544
Mineral Leasing and Associated Payments	294		294	1,588		1,588	1,763		1,763
Other	35		35	211		211	147		147
Insular Affairs	35		35	661		661	130		130
Office of the Special Trustee for American Indians	8		8	44		44	51		51
Department-Wide Programs	328		328	1,802		1,802	1,512		1,512
TotalDepartmental Offices	700		700	4,306		4,306	3,603		3,603
Other	140		140	909		909	741		741
Proprietary Receipts from the Public			-768			-3,857		4,152	
Intrabudgetary Transactions	-80		-80	-622		-629	-727	5	
TotalDepartment of the Interior	2,327	777	1,550	13,883	3,972	9,911	11,527	4,289	7,238
Department of Justice:						242			2.15
General Administration	196		196	910		910	843		843
Legal Activities and U.S. Marshals:	706		706	2 745		2 745	1 590		1 590
General Legal Activities United States Attorneys	140		706 140	2,745 844		2,745 844	1,580 925		1,580 925
United States Marshals Service	140		140	669		669	721		704
Assets Forfeiture Fund	67		67	632		632	610		610
Other	188		188	1,038		1,038	1,071		1,071
Federal Bureau of Investigation	777		777	4,313		4,313	4,636		4,636
Drug Enforcement Administration	229		229	1,185		1,185	1,221		1,221
Bureau of Alcohol, Tobacco, Firearms, and Explosives	128		128	664		664	688		688
Federal Prison System	751	29	721	3,693	184	3,510	3,600	189	3,411
Office of Justice Programs: State and Local Law Enforcement Assistance	151		151	1,094		1,094	933		933
Community Oriented Policing Services	39		39	1,094		278	155		155
Crime Victims Fund	123		123	926		926	902		000
Other	86		86	520		520	604		00
Other	61		61	235		235	344		0.4
Proprietary Receipts from the Public		11	-11		355	-355		130	
Intrabudgetary Transactions	491		491	-267		-267	-313		-313
Offsetting Governmental Receipts		87	-87			-364		347	
TotalDepartment of Justice	4,273	127	4,146	19,480	902	18,578	18,521	665	17,856

Table 5. Outlays of the U.S. Government, February 2025 and Other Periods - Continued [\$ millions]

[\$ millions]										
		This Month		Current	Fiscal Year	to Date	Prior I	Fiscal Year to	o Date	
Classification	Gross Outlays	Applicable Receipts	Outlays	Gross Outlays	Applicable Receipts	Outlays	Gross Outlays	Applicable Receipts	Outlays	
Department of Labor:										
Employment and Training Administration:										
Training and Employment Services	408		408	1,649		1,649	1,480			
Office of Job Corps	174		174	787		787	756			
Community Service Employment for Older Americans	33		33	169		169	158			
Federal Unemployment Benefits and Allowances	4		4	19		19	56		50	
Federal Additional Unemployment Compensation Program-Recovery Act	13		13	17		17	-231		-23	
State Unemployment Insurance and Employment Service	13		13	17		17	-231		-23	
Operations	170	1	170	164		164	-52		-52	
Payments to the Unemployment Trust Fund				198		198				
Program Administration	12		12			42	54			
Unemployment Trust Fund:										
Federal-State Unemployment Insurance:										
State Unemployment Benefits	3,456		3,456	16,174		16,174	15,332		15,33	
State Administrative Expenses	346		346	1,774		1,774	1,643		1,643	
Federal Administrative Expenses	12		12	242		242	238		23	
Other	(**)		(**)	32		32	37		3	
TotalUnemployment Trust Fund	3,814		3,814	18,222		18,222	17,250		17,25	
Other				(**)		(**)	(**)		(**	
TotalEmployment and Training Administration	4,628		4,628	21,267		21,267	19,470		19,470	
Pension Benefit Guaranty Corporation	1,720	294	1,426	6,127	5,013	1,114	3,423	6,185	-2,763	
Office of Workers' Compensation Programs:	.,		.,	-,	5,0.0	.,	-,:	-,	_,	
Special Benefits	290		290	86		86	9		(	
Energy Employees Occupational Illness Compensation Fund	217		217	1,189		1,189	1,062		1,062	
Special Benefits for Disabled Coal Miners	3		3	15		15	17		17	
Black Lung Disability Trust Fund	17		17	86		86	83		83	
Other	26		26	143		143	139		139	
Wage and Hour Division	25		25	113		113	120		120	
Occupational Safety and Health Administration	45		45	251		251	263			
Mine Safety and Health Administration	29		29	143		143	140			
Bureau of Labor Statistics	59		59	275		275	263			
Departmental Management	103		103	351		351	345		34	
Other  Proprietory Receipts from the Rublic	31		31 -1	147	4	147 -4	148			
Proprietary Receipts from the Public Intrabudgetary Transactions	-61		-61	-323		-323	-115		441	
TotalDepartment of Labor	7,132	295	6,837	29,870	5,017	24,854	25,368	6,189	19,179	
Department of State:										
Administration of Foreign Affairs:	613		613	3.858		3.858	2.700		2.700	
Diplomatic and Consular Programs  Educational and Cultural Exchange Programs	60		60	3,000		3,656	3,706 300		3,706	
Embassy Security, Construction, and Maintenance	140		140	849		849	945		0.41	
Payment to Foreign Service Retirement and Disability	140		140	0+3		0-13	340		J-10	
Fund	37		37	72		72	69		69	
Foreign Service Retirement and Disability Fund	104		104	506		506	493		401	
Other	682		682	3,126		3,126	2,981		2.00	
TotalAdministration of Foreign Affairs	1,636		1,636	8,736		8,736	8,494		8,494	
International Organizations and Conferences	-5		-5	443		443	1,097		1,097	
Global Health and Child Survival	231		231	3,220		3,220	3,916		0.047	
Migration and Refugee Assistance	20		20	1,737		1,737	1,913		4.044	
International Narcotics Control and Law Enforcement	64		64	603		603	679		07/	
Andean Counterdrug Programs							(**)		(**	
Other	106		106	858		858	362		0.0	
Proprietary Receipts from the Public			-603			-2,331				
Intrabudgetary Transactions	-42		-42	-101		-101	-71		-7	
TotalDepartment of State	2,010	603	1,407	15,496	2,331	13,165	16,391	2,198	14,19	
Department of Transportation:			·			<u> </u>				
Office of the Secretary	165		165	914		914	712		712	
Federal Aviation Administration:										
Operations	-776		-776	-786		-786	596		596	
Airport and Airway Trust Fund:										
Grants-In-Aid for Airports	282		282	1,611		1,611	1,921		1,921	

Table 5. Outlays of the U.S. Government, February 2025 and Other Periods - Continued [\$ millions]

		[\$ millio	ns]						
		This Month		Current	Fiscal Year	to Date	Prior I	iscal Year to	Date Date
Classification	Gross Outlays	Applicable Receipts	Outlays	Gross Outlays	Applicable Receipts	Outlays	Gross Outlays	Applicable Receipts	Outlays
Department of Transportation: - Continued									
Facilities and Equipment	236		236	1,190		1,190	1,197		1,197
Research, Engineering, and Development	18		18	95		95	93		93
Trust Fund Share of FAA Operations	1,868		1,868	6,171		6,171	4,429		4,429
TotalAirport and Airway Trust Fund	2,404		2,404	9,068		9,068	7,640		7,640
Other	297	8	289	1,663	76	1,587	1,296	38	1,259
TotalFederal Aviation Administration	1,926	8	1,917	9,945	76	9,870	9,533	38	9,495
Federal Highway Administration:									
Highway Trust Fund:									
Federal-Aid Highways	3,307		3,307	20,395		20,395	19,091		19,091
Other	(**)		(**)	(**)		(**)	1		1
Other Programs	603		603	3,148		3,148	2,772		2,772
TotalFederal Highway Administration	3,910		3,910	23,544		23,544	21,864		21,864
Federal Motor Carrier Safety Administration	83		83	437		437	343		343
National Highway Traffic Safety Administration	113		113	651		651	599		599
Federal Railroad Administration:  Capital and Debt Service Grants to the National Railroad  Passenger Corporation							(**)		(**)
Other	251		251	1,413		1,413	1,039		1,039
TotalFederal Railroad Administration	251		251	1,413		1,413	1,040		1,040
Federal Transit Administration: Formula Grants				(**)		(**)	(**)		(**)
Capital Investment Grants	174		174	1,267		1,267	1,090		1,090
Transit Formula Grants	1,016		1,016	5,420		5,420	4,212		4,212
Other	325		325	3,222		3,222	2,679		2,679
TotalFederal Transit Administration	1,515		1,515	9,909		9,909	7,982		7,982
Maritime Administration	134	1	133	360	5	355	332	3	329
Other	38	(**)	38	260	12	249	254	12	241
Proprietary Receipts from the Public		4.0	-10		76	-76		49	-49
Intrabudgetary Transactions:									
Other	1		1	-1		-1	(**)		(**)
Offsetting Governmental Receipts		(**)	(**)		1	-1		1	-1
TotalDepartment of Transportation	8,135	19	8,116	47,434	169	47,265	42,657	104	42,553
Department of the Treasury:									
Departmental Offices:									
Exchange Stabilization Fund		217	-217	28		-637	112		-532
Housing and Economic Recovery Programs				(**)		(**)	(**)		(**)
ESF - Economic Stabilization Program	(**)		(**)	19		19	1		1
Air Carrier Worker Support	(**)		(**)	-4		-4	1		1
Coronavirus Relief Fund Emergency Capital Investment Program	321		321	678		678	313		313
Emergency Capital Investment Program  Emergency Rental Assistance	45 5		45 5	99 -101		99 -101	222 -224		222 -224
Transportation Services	(**)		(**)	(**)		(**)	10		10
Other	604		604	2,909		2,909	1,262		1,262
Bureau of the Fiscal Service:				_,,,,,		_,,,,,	-,		.,
Payment to the Resolution Funding Corporation				460		460	460		460
Financial Agent Services	125		125	659		659	518		518
Claims, Judgements, and Relief Acts	1,065		1,065	2,921		2,921	760		760
Other	105		105	574		574	524		524
TotalBureau of the Fiscal Service	1,296		1,296	4,614		4,614	2,263	(**)	2,262
Federal Financing Bank Alcohol and Tobacco Tax and Trade Bureau:	-96		-96	-692		-692	-1,003		-1,003
Salaries and Expenses	11		11	60		60	60		60
Internal Revenue Collections for Puerto Rico	29		29	145		145	154		154
Bureau of Engraving and Printing	-5		-5	-25		-25			-14
United States Mint	236	164	72	1,706	1,589	118	1,573	1,653	-80
Internal Revenue Service:									
Taxpayer Services	358		358	1,684		1,684	1,639		1,639
Enforcement	550			2,828		2,828	2,488		2,488
Operations Support	541		541	2,573		2,573	2,542		2,542
Build America Bond Payments, Recovery Act Refundable Premium Tax Credits and Cost Sharing	45		45	638	•••••	638	670		670
Reductions	12,054		12,054	56,356	·····	56,356	44,045		44,045
	12,004		12,004	00,000		00,000	1 7,0-70		1 7,070

Table 5. Outlays of the U.S. Government, February 2025 and Other Periods - Continued [\$ millions]

		[\$ millio	nsj						
		This Month		Current	Fiscal Year	to Date	Prior	Fiscal Year to	Date
Classification	Gross Outlays	Applicable Receipts	Outlays	Gross Outlays	Applicable Receipts	Outlays	Gross Outlays	Applicable Receipts	Outlays
Department of the Treasury: - Continued									
Payment Where Earned Income Credit Exceeds Liability for									
Tax	38,235	5	38,235	39,848		39,848	30,278	3	30,278
Payment Where Child Tax Credit Exceeds Liability for Tax	16,176		16,176	16,776		16,776	13,449		13,449
Payment Where American Opportunity Tax Credit Exceeds	,			,		,	•		
Liability for Tax	951		951	1,046		1,046	801		801
Refunding Internal Revenue Collections, Interest	1,217		1,217	3,664		3,664	2,080		2,080
Other	1,985		1,984	7,758		7,757	1,505		1,504
TotalInternal Revenue Service	72,112			133,171			99,498		99,497
Comptroller of the Currency	124	7	117	539	30	509	573	33	540
Interest on the Public Debt:									
Interest on Treasury Debt Securities (Gross):									
Public Issues (Accrual Basis)	70,859		70,859	380,958		380,958	337,107		337,107
Special Issues (Cash Basis)	15,013		15,013	97,088		97,088	96,262		96,262
TotalInterest on Treasury Debt Securities (Gross)	85,872		85,872	478,046			433,369		433,369
TotalInterest on the Public Debt	85,872		85,872	478,046		478,046	433,369		433,369
Other	16			-679			75		64
Proprietary Receipts from the Public			-871			-3,261			-2,927
Intrabudgetary Transactions	-56	·····	-56	-2,026		-2,026	-2,086	·····	-2,086
TotalDepartment of the Treasury	160,514	1,263	159,250	618,488	5,559	612,929	536,158	5,269	530,889
Department of Veterans Affairs:									
Joint DOD-VA Medical Facility Demonstration Fund	62	2	62	299		299	248	3	248
Veterans Health Administration:									
Veterans Choice Fund, Veterans Health Administration	(**)	)	(**)	(**)		(**)	(**)	)	(**)
Medical Services	6,955	j	6,955	43,321		43,321	45,483	3	45,483
Medical Support and Compliance	927	·····	927	4,937		4,937	4,014		4,014
Medical Facilities	713		713				3,447	·	3,447
Other	128	35	94	746	175	571	1,136	179	957
Benefits Programs:									
Public Enterprise Funds:									
Housing Accounts	(**)	. ,	(**)	(**)		-1	(**)		-1
Other	29			195			437		-296
Compensation and Pensions	18,429		18,429	95,767			57,150		57,150
Readjustment Benefits	1,866			7,966			5,709		5,709
Veterans Housing Benefit Program Fund	305	)	305	1,177		1,177	92	<u> </u>	92
Insurance Funds:  National Service Life	10	)	10	07		07	101		101
Veterans Special Life	18		18 16				121 65		121 50
Other	-1,866			-734					1,384
TotalBenefits Programs	18,796		18,703	104,517		103,976	64,978		64,208
	10,730	- 32	10,700	104,517		100,570	04,570	, ,,	04,200
Departmental Administration: Construction	72	)	72	388		388	387	,	387
Information Technology Systems	442	,	442			0.400	2,222		2,222
General Operating Expenses	(**)		(**)	(**)		(++)	(**)		(**)
Other	3,203		3,203			44 740	2,905		2,905
Proprietary Receipts from the Public:	0,200	,	0,200	11,710	•••••	11,710	2,000	,	2,000
National Service Life		. (**)	(**)		. 2	-2		. 4	-4
Other		200			4 000			4 707	-1,727
Intrabudgetary Transactions	14					•			-64
TotalDepartment of Veterans Affairs	31,312			172,118			124,756		122,076
Corps of Engineers:	3.,312		30,010	,,,,,	-,022	. 30, 130	,,, oc	2,000	,070
Construction	-26	·····	-26	1,783		1,783	1,521		1,521
Operation and Maintenance	301		301	2,249		0.040	2,085		2,085
Flood Control and Coastal Emergencies	67		07	2,249		050			470
Rivers and Harbors Contributed Funds	41		4.4	267		007			248
Other	227		007			4 000	828		828
Proprietary Receipts from the Public		0.0			000			444	-441
Intrabudgetary Transactions	2		2			_			(**)
TotalCorps of Engineers	612		576	5,583					4,711
Other Defense Civil Programs:									
Military Retirement:									
Payment to Military Retirement Fund				154,387		154,387	151,521		151,521
Military Retirement Fund	6,742	2	6,742	39,424		39,424	26,307	·	26,307

Table 5. Outlays of the U.S. Government, February 2025 and Other Periods - Continued [\$ millions]

		[\$ millio	nsj	•	. =	. D	B.:	F' I	
Classification	Gross	This Month Applicable		Gross	Fiscal Year Applicable			Fiscal Year t	o Date
<u> </u>	Outlays	Receipts	Outlays	Outlays	Receipts	Outlays	Gross Outlays	Applicable Receipts	Outlays
Other Defense Civil Programs: - Continued									
Retiree Health Care:									
Payment to Department of Defense Medicare-Eligible Retiree Health Care Fund				14,569		14,569	9,584	ı	9,58
Department of Defense Medicare-Eligible Retiree Health Care Fund	804	ļ	804	5,621		5,621	5,361	l	5,36
Educational Benefits	10		40			70			-
Other	24				·			3	
Proprietary Receipts from the Public									
Intrabudgetary Transactions	-1,364 <b>6,21</b> 6		-1,364	-173,334 <b>40,877</b>		-173,334 <b>40,869</b>			-166,93
TotalOther Defense Civil Programs	6,216		6,214	40,077		40,009	26,050	, II	26,03
Environmental Protection Agency: Science and Technology	66	S	66	313	·····	313	308	3	308
Environmental Programs and Management	284		00.4	1,519		4 540			4 4 7
State and Tribal Assistance Grants	726		726			04.070			0.00
Payment to the Hazardous Substance Superfund				243		243	561		56
Hazardous Substance Superfund	155		155			857			
Other	31			140			91		
Proprietary Receipts from the Public									
Intrabudgetary Transactions Officetting Covernmental Receipts	-60		-60		40				
Offsetting Governmental Receipts  TotalEnvironmental Protection Agency	1,201								
Executive Office of the President:	1,20		1,100	27,213		27,000	3,420	203	
The White House	Ę	j	5	36	·	36	30	)	3(
Office of Management and Budget	12		12						_
Unanticipated Needs	5		5						
Other	30	(**)	30	139	(**)	139	126	····.	120
Proprietary Receipts from the Public		. 500	-500		500	-500		. (**)	(**
Intrabudgetary Transactions	(**			(**)			2		
TotalExecutive Office of the President	52	500	-448	236	500	-264	237	(**)	23
General Services Administration:									
Real Property Activities	-46		-46			-131	-326		
Supply and Technology Activities	-487		-487	-325		400			
General Activities Proprietary Receipts from the Public	29	40			 . 45			) . 20	
Intrabudgetary Transactions			_			_			
TotalGeneral Services Administration	-506								
International Assistance Programs:									
Millennium Challenge Corporation	13	3	13	245	j	245	312	2	31:
International Security Assistance:								:	
Foreign Military Financing Program	1,731		1,731	2,878		2,878	4,008	3	4,008
Economic Support Fund	24		24	5,866		5,866	2,567	·	2,56
Other	42	2	42	534	10	524	565		
TotalInternational Security Assistance	1,797		1,797	9,277	10	9,268	7,141	10	7,13
Multilateral Assistance:									
Other			2			685			
TotalMultilateral Assistance	2		2	685		685	530	)	530
Agency for International Development:									
Development Assistance Program	30		30						00
Assistance for Europe, Eurasia and Central Asia International Disaster Assistance	36		5 36				393		
Operating Expenses	107		107			004	2,772 723		70
Other	50		<b>50</b>			005			
Proprietary Receipts from the Public		_							
Intrabudgetary Transactions	(**		(**)	(**)		(**)			
TotalAgency for International Development	229								
Overseas Private Investment Corporation:									
Overseas Private Investment Corporation Accounts				(**)			(**)	)	
TotalOverseas Private Investment Corporation				(**)		/++\	(**)		/**
Peace Corps	30	-1	31	176	(**)	176	181	(**)	
Proprietary Receipts		. (**)	(**)		. (**)	(**)			
International Monetary Programs				13		13			
Military Sales Program:									

Table 5. Outlays of the U.S. Government, February 2025 and Other Periods - Continued [\$ millions]

Classification Gross Applicable Gross Applicable Gross Applicable			[\$ millio	ıısı						
Image: Continued   Programs - Continued   Programs - Continued   Programs - Continued   Programs - Continued   Saka   S			This Month		Current	Fiscal Year	to Date	Prior I	iscal Year to	Date
Conting   Millary Saltes Trial Fund	Classification		Applicable Receipts	Outlays		Applicable Receipts	Outlays		Applicable Receipts	Outlays
Character   Propertiating Recepts from the Public   Propertiating Recepts and Public   Propertiating Recepts and Public   Propertiating Recepts and Public   Propertiating Recepts and Public   Propertiating Recepts from the Public   Propertiatin	International Assistance Programs: - Continued	<b>-</b>		•						
Propose   19	Foreign Military Sales Trust Fund	3,408		3,408	19,783		19,783	18,927		18,92
Total-Informational Assistance Programs   5,54   3,629   1,809   36,106   2,708   31,104   30,108   1,701   1,701   1,701   1,701   1,701   1,701   1,701   1,701   1,701   1,701   1,701   1,701   1,701   1,701   1,701   1,701   1,701   1,701   1,701   1,701   1,701   1,701   1,701   1,701   1,701   1,701   1,701   1,701   1,701   1,701   1,701   1,701   1,701   1,701   1,701   1,701   1,701   1,701   1,701   1,701   1,701   1,701   1,701   1,701   1,701   1,701   1,701   1,701   1,701   1,701   1,701   1,701   1,701   1,701   1,701   1,701   1,701   1,701   1,701   1,701   1,701   1,701   1,701   1,701   1,701   1,701   1,701   1,701   1,701   1,701   1,701   1,701   1,701   1,701   1,701   1,701   1,701   1,701   1,701   1,701   1,701   1,701   1,701   1,701   1,701   1,701   1,701   1,701   1,701   1,701   1,701   1,701   1,701   1,701   1,701   1,701   1,701   1,701   1,701   1,701   1,701   1,701   1,701   1,701   1,701   1,701   1,701   1,701   1,701   1,701   1,701   1,701   1,701   1,701   1,701   1,701   1,701   1,701   1,701   1,701   1,701   1,701   1,701   1,701   1,701   1,701   1,701   1,701   1,701   1,701   1,701   1,701   1,701   1,701   1,701   1,701   1,701   1,701   1,701   1,701   1,701   1,701   1,701   1,701   1,701   1,701   1,701   1,701   1,701   1,701   1,701   1,701   1,701   1,701   1,701   1,701   1,701   1,701   1,701   1,701   1,701   1,701   1,701   1,701   1,701   1,701   1,701   1,701   1,701   1,701   1,701   1,701   1,701   1,701   1,701   1,701   1,701   1,701   1,701   1,701   1,701   1,701   1,701   1,701   1,701   1,701   1,701   1,701   1,701   1,701   1,701   1,701   1,701   1,701   1,701   1,701   1,701   1,701   1,701   1,701   1,701   1,701   1,701   1,701   1,701   1,701   1,701   1,701   1,701   1,701   1,701   1,701   1,701   1,701   1,701   1,701   1,701   1,701   1,701   1,701   1,701   1,701   1,701   1,701   1,701   1,701   1,701   1,701   1,701   1,701   1,701   1,701   1,701   1,701   1,701   1,701   1,701   1,701   1,701   1,701   1,701   1,701   1,701	Other	4	2	2	69	31	38	59	30	29
Total - International Assistance Programs   5,524   3,629   1,896   34,106   25,763   10,343   32,184   20,287	Proprietary Receipts from the Public		3,554	-3,554		25,452	-25,452		20,012	-20,012
National Aeronautics and Space Administration:	Other	42	? 70	-28	360	229	131	405	168	23
Science   643	TotalInternational Assistance Programs	5,524	3,629	1,896	36,106	25,763	10,343	32,184	20,287	11,89
Science   643	National Aeronautics and Space Administration:									
Persparation	•	643	<b>.</b>	643	3 149		3 149	3 185		3,18
Expolation										37
Consignation   Cons										2,97
Space Operations	•									1.04
Proprietary Receipts from the Public   132   132   155   151   151   1727   1				040						
Propisary Receipts from the Public   "	· · ·									72
Principality parametrions   1,782   1,791   1,782   1,782   1,782   1,782   1,782   1,782   1,782   1,782   1,782   1,782   1,782   1,782   1,782   1,782   1,782   1,782   1,782   1,782   1,782   1,782   1,782   1,782   1,782   1,782   1,782   1,782   1,782   1,782   1,782   1,782   1,782   1,782   1,782   1,782   1,782   1,782   1,782   1,782   1,782   1,782   1,782   1,782   1,782   1,782   1,782   1,782   1,782   1,782   1,782   1,782   1,782   1,782   1,782   1,782   1,782   1,782   1,782   1,782   1,782   1,782   1,782   1,782   1,782   1,782   1,782   1,782   1,782   1,782   1,782   1,782   1,782   1,782   1,782   1,782   1,782   1,782   1,782   1,782   1,782   1,782   1,782   1,782   1,782   1,782   1,782   1,782   1,782   1,782   1,782   1,782   1,782   1,782   1,782   1,782   1,782   1,782   1,782   1,782   1,782   1,782   1,782   1,782   1,782   1,782   1,782   1,782   1,782   1,782   1,782   1,782   1,782   1,782   1,782   1,782   1,782   1,782   1,782   1,782   1,782   1,782   1,782   1,782   1,782   1,782   1,782   1,782   1,782   1,782   1,782   1,782   1,782   1,782   1,782   1,782   1,782   1,782   1,782   1,782   1,782   1,782   1,782   1,782   1,782   1,782   1,782   1,782   1,782   1,782   1,782   1,782   1,782   1,782   1,782   1,782   1,782   1,782   1,782   1,782   1,782   1,782   1,782   1,782   1,782   1,782   1,782   1,782   1,782   1,782   1,782   1,782   1,782   1,782   1,782   1,782   1,782   1,782   1,782   1,782   1,782   1,782   1,782   1,782   1,782   1,782   1,782   1,782   1,782   1,782   1,782   1,782   1,782   1,782   1,782   1,782   1,782   1,782   1,782   1,782   1,782   1,782   1,782   1,782   1,782   1,782   1,782   1,782   1,782   1,782   1,782   1,782   1,782   1,782   1,782   1,782   1,782   1,782   1,782   1,782   1,782   1,782   1,782   1,782   1,782   1,782   1,782   1,782   1,782   1,782   1,782   1,782   1,782   1,782   1,782   1,782   1,782   1,782   1,782   1,782   1,782   1,782   1,782   1,782   1,782   1,782   1,782   1,782   1,782   1,782   1,782   1,782										
Total-National Aeronautics and Space Administration   1,782   10,1782   10,227   10,347   1   1   1   1   1   1   1   1   1										(**
National Science Foundation:										
Research and Related Activities	·									
Belian and Human Resources		751		751	2 075		2 075	2 673		2,673
Proprietiary Receipts from the Public   Control   Cont										530
Propietal Receipts from the Public   (*) (*) (*) (*) (*) (*) (*) (*) (*) (*)										270
Total-Antional Science Foundation   1,018   1,018   3,937   7   3,931   3,484   13   3   10   10   10   10   10   10						7				
Concent Payment for Annutants, Employees Health and Life Insurance Benefits   1,382		1,010	, ,	1,010	0,557		3,331	J,707		5,77
Life Insurance Benefits	· ·									
Postal Service Retiree Health Benefits Fund   9,071   48,588   44,584   4,584   4,584   4,584   4,584   4,584   4,584   4,584   4,584   4,584   4,584   4,584   4,584   4,584   4,584   4,584   4,584   4,584   4,584   4,584   4,584   4,584   4,584   4,584   4,584   4,584   4,584   4,584   4,584   4,584   4,584   4,584   4,584   4,584   4,584   4,584   4,584   4,584   4,584   4,584   4,584   4,584   4,584   4,584   4,584   4,584   4,584   4,584   4,584   4,584   4,584   4,584   4,584   4,584   4,584   4,584   4,584   4,584   4,584   4,584   4,584   4,584   4,584   4,584   4,584   4,584   4,584   4,584   4,584   4,584   4,584   4,584   4,584   4,584   4,584   4,584   4,584   4,584   4,584   4,584   4,584   4,584   4,584   4,584   4,584   4,584   4,584   4,584   4,584   4,584   4,584   4,584   4,584   4,584   4,584   4,584   4,584   4,584   4,584   4,584   4,584   4,584   4,584   4,584   4,584   4,584   4,584   4,584   4,584   4,584   4,584   4,584   4,584   4,584   4,584   4,584   4,584   4,584   4,584   4,584   4,584   4,584   4,584   4,584   4,584   4,584   4,584   4,584   4,584   4,584   4,584   4,584   4,584   4,584   4,584   4,584   4,584   4,584   4,584   4,584   4,584   4,584   4,584   4,584   4,584   4,584   4,584   4,584   4,584   4,584   4,584   4,584   4,584   4,584   4,584   4,584   4,584   4,584   4,584   4,584   4,584   4,584   4,584   4,584   4,584   4,584   4,584   4,584   4,584   4,584   4,584   4,584   4,584   4,584   4,584   4,584   4,584   4,584   4,584   4,584   4,584   4,584   4,584   4,584   4,584   4,584   4,584   4,584   4,584   4,584   4,584   4,584   4,584   4,584   4,584   4,584   4,584   4,584   4,584   4,584   4,584   4,584   4,584   4,584   4,584   4,584   4,584   4,584   4,584   4,584   4,584   4,584   4,584   4,584   4,584   4,584   4,584   4,584   4,584   4,584   4,584   4,584   4,584   4,584   4,584   4,584   4,584   4,584   4,584   4,584   4,584   4,584   4,584   4,584   4,584   4,584   4,584   4,584   4,584   4,584   4,584   4,584   4,584   4,584   4,584   4,584   4,584   4,58		4.000		4 000	0.500		0.500	0.470		0.47
Divid Service Retirement and Disability Fund   1,000   1,000   1,000   1,000   1,000   1,000   1,000   1,000   1,000   1,000   1,000   1,000   1,000   1,000   1,000   1,000   1,000   1,000   1,000   1,000   1,000   1,000   1,000   1,000   1,000   1,000   1,000   1,000   1,000   1,000   1,000   1,000   1,000   1,000   1,000   1,000   1,000   1,000   1,000   1,000   1,000   1,000   1,000   1,000   1,000   1,000   1,000   1,000   1,000   1,000   1,000   1,000   1,000   1,000   1,000   1,000   1,000   1,000   1,000   1,000   1,000   1,000   1,000   1,000   1,000   1,000   1,000   1,000   1,000   1,000   1,000   1,000   1,000   1,000   1,000   1,000   1,000   1,000   1,000   1,000   1,000   1,000   1,000   1,000   1,000   1,000   1,000   1,000   1,000   1,000   1,000   1,000   1,000   1,000   1,000   1,000   1,000   1,000   1,000   1,000   1,000   1,000   1,000   1,000   1,000   1,000   1,000   1,000   1,000   1,000   1,000   1,000   1,000   1,000   1,000   1,000   1,000   1,000   1,000   1,000   1,000   1,000   1,000   1,000   1,000   1,000   1,000   1,000   1,000   1,000   1,000   1,000   1,000   1,000   1,000   1,000   1,000   1,000   1,000   1,000   1,000   1,000   1,000   1,000   1,000   1,000   1,000   1,000   1,000   1,000   1,000   1,000   1,000   1,000   1,000   1,000   1,000   1,000   1,000   1,000   1,000   1,000   1,000   1,000   1,000   1,000   1,000   1,000   1,000   1,000   1,000   1,000   1,000   1,000   1,000   1,000   1,000   1,000   1,000   1,000   1,000   1,000   1,000   1,000   1,000   1,000   1,000   1,000   1,000   1,000   1,000   1,000   1,000   1,000   1,000   1,000   1,000   1,000   1,000   1,000   1,000   1,000   1,000   1,000   1,000   1,000   1,000   1,000   1,000   1,000   1,000   1,000   1,000   1,000   1,000   1,000   1,000   1,000   1,000   1,000   1,000   1,000   1,000   1,000   1,000   1,000   1,000   1,000   1,000   1,000   1,000   1,000   1,000   1,000   1,000   1,000   1,000   1,000   1,000   1,000   1,000   1,000   1,000   1,000   1,000   1,000   1,000   1,000   1,000   1,000		· · · · · · · · · · · · · · · · · · ·			· · · · · · · · · · · · · · · · · · ·					6,178
Employees Life Insurance Fund         274         1,344         -1,069         1,416         2,923         -1,507         1,533         2,672           Employees and Retired Employees Health Benefits Fund         5,157         6,040         -884         29,761         29,311         450         27,708										1,866
Employees and Retired Employees Health Benefits Fund         5,157         6,040         -884         29,761         29,311         450         28,774         27,085           Other         23										
Chiefe   23										
Proprietary Receipts from the Public   ("") ("") ("")   ("")   ("")   ("")   ("")   ("")   ("")   ("")   ("")   ("")   ("")   ("")   ("")   ("")   ("")   ("")   ("")   ("")   ("")   ("")   ("")   ("")   ("")   ("")   ("")   ("")   ("")   ("")   ("")   ("")   ("")   ("")   ("")   ("")   ("")   ("")   ("")   ("")   ("")   ("")   ("")   ("")   ("")   ("")   ("")   ("")   ("")   ("")   ("")   ("")   ("")   ("")   ("")   ("")   ("")   ("")   ("")   ("")   ("")   ("")   ("")   ("")   ("")   ("")   ("")   ("")   ("")   ("")   ("")   ("")   ("")   ("")   ("")   ("")   ("")   ("")   ("")   ("")   ("")   ("")   ("")   ("")   ("")   ("")   ("")   ("")   ("")   ("")   ("")   ("")   ("")   ("")   ("")   ("")   ("")   ("")   ("")   ("")   ("")   ("")   ("")   ("")   ("")   ("")   ("")   ("")   ("")   ("")   ("")   ("")   ("")   ("")   ("")   ("")   ("")   ("")   ("")   ("")   ("")   ("")   ("")   ("")   ("")   ("")   ("")   ("")   ("")   ("")   ("")   ("")   ("")   ("")   ("")   ("")   ("")   ("")   ("")   ("")   ("")   ("")   ("")   ("")   ("")   ("")   ("")   ("")   ("")   ("")   ("")   ("")   ("")   ("")   ("")   ("")   ("")   ("")   ("")   ("")   ("")   ("")   ("")   ("")   ("")   ("")   ("")   ("")   ("")   ("")   ("")   ("")   ("")   ("")   ("")   ("")   ("")   ("")   ("")   ("")   ("")   ("")   ("")   ("")   ("")   ("")   ("")   ("")   ("")   ("")   ("")   ("")   ("")   ("")   ("")   ("")   ("")   ("")   ("")   ("")   ("")   ("")   ("")   ("")   ("")   ("")   ("")   ("")   ("")   ("")   ("")   ("")   ("")   ("")   ("")   ("")   ("")   ("")   ("")   ("")   ("")   ("")   ("")   ("")   ("")   ("")   ("")   ("")   ("")   ("")   ("")   ("")   ("")   ("")   ("")   ("")   ("")   ("")   ("")   ("")   ("")   ("")   ("")   ("")   ("")   ("")   ("")   ("")   ("")   ("")   ("")   ("")   ("")   ("")   ("")   ("")   ("")   ("")   ("")   ("")   ("")   ("")   ("")   ("")   ("")   ("")   ("")   ("")   ("")   ("")   ("")   ("")   ("")   ("")   ("")   ("")   ("")   ("")   ("")   ("")   ("")   ("")   ("")   ("")   ("")   ("")   ("")			,							1,689
Postal Service Contributions   (*)   (*)   3-303   3-303   3-357   3-357   3-357   3-357   3-357   3-357   3-357   3-357   3-357   3-357   3-357   3-357   3-357   3-357   3-357   3-357   3-357   3-357   3-357   3-357   3-357   3-357   3-357   3-357   3-357   3-357   3-357   3-357   3-357   3-357   3-357   3-357   3-357   3-357   3-357   3-357   3-357   3-357   3-357   3-357   3-357   3-357   3-357   3-357   3-357   3-357   3-357   3-357   3-357   3-357   3-357   3-357   3-357   3-357   3-357   3-357   3-357   3-357   3-357   3-357   3-357   3-357   3-357   3-357   3-357   3-357   3-357   3-357   3-357   3-357   3-357   3-357   3-357   3-357   3-357   3-357   3-357   3-357   3-357   3-357   3-357   3-357   3-357   3-357   3-357   3-357   3-357   3-357   3-357   3-357   3-357   3-357   3-357   3-357   3-357   3-357   3-357   3-357   3-357   3-357   3-357   3-357   3-357   3-357   3-357   3-357   3-357   3-357   3-357   3-357   3-357   3-357   3-357   3-357   3-357   3-357   3-357   3-357   3-357   3-357   3-357   3-357   3-357   3-357   3-357   3-357   3-357   3-357   3-357   3-357   3-357   3-357   3-357   3-357   3-357   3-357   3-357   3-357   3-357   3-357   3-357   3-357   3-357   3-357   3-357   3-357   3-357   3-357   3-357   3-357   3-357   3-357   3-357   3-357   3-357   3-357   3-357   3-357   3-357   3-357   3-357   3-357   3-357   3-357   3-357   3-357   3-357   3-357   3-357   3-357   3-357   3-357   3-357   3-357   3-357   3-357   3-357   3-357   3-357   3-357   3-357   3-357   3-357   3-357   3-357   3-357   3-357   3-357   3-357   3-357   3-357   3-357   3-357   3-357   3-357   3-357   3-357   3-357   3-357   3-357   3-357   3-357   3-357   3-357   3-357   3-357   3-357   3-357   3-357   3-357   3-357   3-357   3-357   3-357   3-357   3-357   3-357   3-357   3-357   3-357   3-357   3-357   3-357   3-357   3-357   3-357   3-357   3-357   3-357   3-357   3-357   3-357   3-357   3-357   3-357   3-357   3-357   3-357   3-357   3-357   3-357   3-357   3-357   3-357   3-357   3-357   3-357   3-357   3		23								100
Postal Service Contributions			. (^^)	(^^)		(^^)	(^^)		1	-1
Civil Service Retirement and Disability Fund:   Other   4   -4   -19   -19   -18   -17   -17   -17   -17   -17   -17   -17   -17   -17   -17   -17   -17   -17   -17   -17   -17   -17   -17   -17   -17   -17   -17   -17   -17   -17   -17   -17   -17   -17   -17   -17   -17   -17   -17   -17   -17   -17   -17   -17   -17   -17   -17   -17   -17   -17   -17   -17   -17   -17   -17   -17   -17   -17   -17   -17   -17   -17   -17   -17   -17   -17   -17   -17   -17   -17   -17   -17   -17   -17   -17   -17   -17   -17   -17   -17   -17   -17   -17   -17   -17   -17   -17   -17   -17   -17   -17   -17   -17   -17   -17   -17   -17   -17   -17   -17   -17   -17   -17   -17   -17   -17   -17   -17   -17   -17   -17   -17   -17   -17   -17   -17   -17   -17   -17   -17   -17   -17   -17   -17   -17   -17   -17   -17   -17   -17   -17   -17   -17   -17   -17   -17   -17   -17   -17   -17   -17   -17   -17   -17   -17   -17   -17   -17   -17   -17   -17   -17   -17   -17   -17   -17   -17   -17   -17   -17   -17   -17   -17   -17   -17   -17   -17   -17   -17   -17   -17   -17   -17   -17   -17   -17   -17   -17   -17   -17   -17   -17   -17   -17   -17   -17   -17   -17   -17   -17   -17   -17   -17   -17   -17   -17   -17   -17   -17   -17   -17   -17   -17   -17   -17   -17   -17   -17   -17   -17   -17   -17   -17   -17   -17   -17   -17   -17   -17   -17   -17   -17   -17   -17   -17   -17   -17   -17   -17   -17   -17   -17   -17   -17   -17   -17   -17   -17   -17   -17   -17   -17   -17   -17   -17   -17   -17   -17   -17   -17   -17   -17   -17   -17   -17   -17   -17   -17   -17   -17   -17   -17   -17   -17   -17   -17   -17   -17   -17   -17   -17   -17   -17   -17   -17   -17   -17   -17   -17   -17   -17   -17   -17   -17   -17   -17   -17   -17   -17   -17   -17   -17   -17   -17   -17   -17   -17   -17   -17   -17   -17   -17   -17   -17   -17   -17   -17   -17   -17   -17   -17   -17   -17   -17   -17   -17   -17   -17   -17   -17   -17   -17   -17   -17   -17   -17   -17   -17   -17   -17   -17   -17		(44)		(44)						
Other		(^^)		(^^)	-303		-303	-357		-357
Total—Office of Personnel Management   16,309   7,384   8,924   85,061   32,234   52,827   82,660   29,759	•				40		10	4.0		4.6
Small Business Administration:   Salaries and Expenses   -510     -510   -215     -215   365   (")   Susiness Loans Program   1 (")   1   82 (")   81   83 (")   Susiness Loans Program   712 (")   712   1,100 (")   1,100   172 (")   (")   Other   9   2   7   136   14   122   191   11   11   11   1   1   1   1										-18
Salaries and Expenses   -510	-	16,309	7,384	8,924	85,061	32,234	52,827	82,660	29,759	52,902
Business Loans Program										
Disaster Loans Program   712	·								( )	365
Other			, ,			` ,				
Proprietary Receipts from the Public	-									172
Intrabudgetary Transactions		9			136					
TotalSmall Business Administration   357   56   301   1,085   15   1,070   759   27										
Social Security Administration:           Payments to Social Security Trust Funds         26										
Payments to Social Security Trust Funds   26	TotalSmall Business Administration	357	56	301	1,085	15	1,070	759	27	732
Supplemental Security Income Program   5,682     5,682   33,498     33,498   22,230										
Federal Old-Age and Survivors Insurance Trust Fund (Off-Budget):   Benefit Payments	Payments to Social Security Trust Funds	26		26	29,511		29,511	27,300		27,300
(Off-Budget):       Benefit Payments       115,022	Supplemental Security Income Program	5,682		5,682	33,498		33,498	22,230		22,230
Coff-Budget :   Benefit Payments	Federal Old-Age and Survivors Insurance Trust Fund									
Benefit Payments       115,022										
Administrative Expenses         228		115.022	!	115.022	562.881		562.881	526.193		526,193
TotalFederal Old-Age and Survivors Insurance Trust Fund (Off-Budget)         115,250	·									1,923
Fund (Off-Budget)         115,250          115,250         564,675         528,116            Federal Disability Insurance Trust Fund (Off-Budget):           Benefit Payments         13,157          13,157         65,056          65,056         63,508            Administrative Expenses         242          242         1,200          1,200         938            TotalFederal Disability Insurance Trust Fund (Off-Budget)         13,399          13,399         66,256          66,256         64,446            Other         1          1         76          76         67            Proprietary Receipts from the Public:          294         -294          1,480         -1,480          1,105           Off-Budget          294         -294          11         -11          10           Intrabudgetary Transactions:          294         -294          11         -11          10	·				.,. 00		.,. 30	.,.20		.,
Pederal Disability Insurance Trust Fund (Off-Budget):   Benefit Payments		115 250	)	115 250	564 675		564 675	528 116		528,116
Benefit Payments       13,157        13,157       65,056        63,508          Administrative Expenses       242        242       1,200        1,200       938          TotalFederal Disability Insurance Trust Fund (Off-Budget)       13,399        13,399       66,256        66,256       64,446          Other       1        1       76        76       67          Proprietary Receipts from the Public:        294       -294        1,480       -1,480        1,105         Off-Budget        2       -2        11       -11        10         Intrabudgetary Transactions:	, , ,	. 10,200		5,250	35 1,010		33 7,07 0	3_3,170		525,110
Administrative Expenses         242          242         1,200         938            TotalFederal Disability Insurance Trust Fund (Off-Budget)         13,399          13,399         66,256          66,256         64,446            Other         1          1         76          76         67            Proprietary Receipts from the Public:          294         -294          1,480         -1,480          1,105           Off-Budget          2         -2          11         -11          10           Intrabudgetary Transactions:	, , ,	10 1F7		12 157	SE DES		SE OES	62 500		63,508
TotalFederal Disability Insurance Trust Fund           (Off-Budget)         13,399          13,399         66,256          66,256         64,446            Other         1          1         76          76         67            Proprietary Receipts from the Public:          294         -294          1,480         -1,480          1,105           Off-Budget          2         -2          11         -11          10           Intrabudgetary Transactions:	·									
(Off-Budget)         13,399          13,399         66,256          66,256         64,446            Other         1          1         76          76         67            Proprietary Receipts from the Public:          294         -294          1,480         -1,480          1,105           Off-Budget          2         -2          11         -11          10           Intrabudgetary Transactions:	·			242	1,200		1,200	938		938
Other         1          1         76          76         67            Proprietary Receipts from the Public:          294         -294          1,480         -1,480          1,105           Off-Budget          2         -2          11         -11          10           Intrabudgetary Transactions:	•	40.000	1	12 200	66.050		SE OFO	64.440		61.14
Proprietary Receipts from the Public:         On-Budget        294       -294        1,480       -1,480        1,105         Off-Budget        2       -2        11       -11        10         Intrabudgetary Transactions:						-				64,446
On-Budget          294         -294          1,480         -1,480          1,105           Off-Budget          2         -2          11         -11          10           Intrabudgetary Transactions:          2         -2          11         -11          10		1		1	76		76	67		67
Off-Budget          2         -2          11         -11          10           Intrabudgetary Transactions:          2         -2          11         -11          10	<u> </u>									
Intrabudgetary Transactions:	· ·									
• .			. 2	-2		11	-11		10	-10
Off-Budget' -2626 -29,75529,755 -27,299										
	Off-Budget 1	-26		-26	-29,755		-29,755	-27,299		-27,299
TotalSocial Security Administration 134,332 296 134,036 664,261 1,491 662,770 614,860 1,115	TotalSocial Security Administration	134,332	296	134,036	664,261	1,491	662,770	614,860	1,115	613,745

Table 5. Outlays of the U.S. Government, February 2025 and Other Periods - Continued [\$ millions]

		[\$ millio	ns]						
		This Month		Current	Fiscal Year	to Date	Prior I	Fiscal Year to	Date
Classification	Gross Outlays	Applicable Receipts	Outlays	Gross Outlays	Applicable Receipts	Outlays	Gross Outlays	Applicable Receipts	Outlays
Independent Agencies									
United States Agency for Global Media	47		47	385		385	375		37
Bureau of Consumer Financial Protection	68		68	2,352		2,352			28
Corporation for National and Community Service	145		145	597		596	508		50
Corporation for Public Broadcasting				534		534	525		52
District of Columbia:									
Courts	28	3	28	141		141	141		14
General and Special Payments	23		23	369	45	324	277	50	22
Equal Employment Opportunity Commission	33	3 (**)	32	207	' 2	206	199	1	19
Export-Import Bank of the United States	-6	····	-6	20	(**)	20	12	(**)	1
Federal Communications Commission:									
Universal Service Fund	751		751	3,697	·	3,697	3,622		3,62
Other	193	3 2	191	1,084	11	1,073	5,290	10	5,28
Federal Deposit Insurance Corporation:					:				
Deposit Insurance Fund	-50	)	-50	-8,957		-8,957	58,448		58,44
FSLIC Resolution Fund	(**)	) 3	-3	(**)	) 24	-24	(**)	22	-2
TotalFederal Deposit Insurance Corporation	-50		-53	-8,956	5 24	-8,980	58,448	22	58,42
Federal Drug Control Programs	40	)	40	137	,	137	120		12
Federal Housing Finance Agency	28		00	155		155			4.5
Institute of Museum and Library Services	43			148		148			
Intelligence Community Management Account	57			241		241	225		
Legal Services Corporation				253	3	253	245		24
National Archives and Records Administration	42	2 (**)	41	234	. 7	227	207	11	19
National Credit Union Administration	27	7 112	-85	243	3 770	-527	272	836	-56
National Endowment for the Arts	42	2 (**)	42	118	3 (**)	118	91	(**)	9
National Endowment for the Humanities	21		21	103	3 (**)	103	79	(**)	7:
National Labor Relations Board	24	1 (**)	24	132	2 (**)	132	115	(**)	11:
Nuclear Regulatory Commission	79	91	-12	425	403	22	371	392	-2
Postal Service:									
Off-Budget:									
Public Enterprise Funds	6,129	6,343	-215	47,642		-860	52,122	,	6
Other				123		123			11
Other	527	·····	527	983	3 (**)	983			
Railroad Retirement Board:									
Federal Windfall Subsidy	1		1	2		2			
Federal Payments to the Railroad Retirement Accounts	1		1	425	·	425	420		42
Railroad Unemployment Insurance Trust Fund:									
Benefit Payments	5		5	35		35			2
Transfer To Administrative Funds	2		2			8			
Other	(**)	)	(**)	(**)		(**)	(**)		(**
Rail Industry Pension Fund:									
Benefit Payments	491		491	2,423		2,423			
OASDI Certifications	(**	7	(**)	-1		-1			4
Transfer to Administrative Funds	7		7			40			
Other	(**)	)	(**)	(**)	)	(**)	1		
National Railroad Retirement Investment Trust:		•	4	20		26	27		2
Administrative Expenses	2	·	4	26	i	20	21		2
Transfers to the Railroad Retirement Trust Funds from the National Railroad Retirement Investment Trust	148	)	148	713	,	713	381		38
	140	3	140	713	3	713	301		30
Railroad Social Security Equivalent Benefit Account:  Benefit Payments	721		721	3,574		3,574	3,533		3,53
Transfer To Administrative Funds	721		_						3,33
Other	2	,	8			12			
Proprietary Receipts from the Public		F70							
Intrabudgetary Transactions:		. 0/0	575		. 112	112		1,102	1,13
Other	-148	3	-148	-1,139	)	-1,139	-802		-80
TotalRailroad Retirement Board	1,241								
Securities and Exchange Commission	174		174	· · · · · · · · · · · · · · · · · · ·		1,076			
Smithsonian Institution	113					511	556		1,28
Tennessee Valley Authority	4,995	, ,			. ,	1,235			55 51
Other	4,995								
		-							
TotalIndependent Agencies	15,034	12,077	2,957	83,055	72,345	10,710	152,535	74,139	78,39

Table 5. Outlays of the U.S. Government, February 2025 and Other Periods - Continued [\$ millions]

		[\$ million	nsj			1			
Classification	2::	This Month			Fiscal Year	to Date		iscal Year to	Date
Classification	Gross Outlays	Applicable Receipts	Outlays	Gross Outlays	Applicable Receipts	Outlays	Gross Outlays	Applicable Receipts	Outlays
La distribute d'Officettie e Passinte									
Undistributed Offsetting Receipts: Other Interest		1	-1	-3	i	-3	-4	(**)	-4
Employer Share, Employee Retirement:		<del>-</del>			:				
Department of Health and Human Services:									
Federal Hospital Insurance Trust Fund:									
Federal Employer Contributions	-417		-417	-2,146		-2,146	-1,957		-1,957
Postal Service Employer Contributions Department of State:	-6′	l	-61	-346		-346	-327		-327
Foreign Service Retirement and Disability Fund	-36	····	-36	-192	· · · · · · · · · · · · · · · · · · ·	-192	-182		-182
Other Defense Civil Programs:		, ,,,,,,		.02		.02	.02		.02
Military Retirement Fund	-1,908	3	-1,908	-31,824		-31,824	-30,109		-30,109
Department of Defense Medicare-Eligible Retiree Health									
Care Fund				-11,377		-11,377	-10,837		-10,837
Office of Personnel Management: Civil Service Retirement and Disability Fund	-4,174	1	-4,174	-22,454		-22,454	-20,672		-20,672
Social Security Administration:	7,17	r	7,177	22,707		22,404	20,012		20,072
Federal Old-Age and Survivors Insurance Trust Fund:									
Federal Employer Contributions	-1,739		-1,739	-8,297		-8,297	-7,659		-7,659
Federal Disability Insurance Trust Fund:									
Federal Employer Contributions	-295		-295	-1,408		-1,408	-1,300		-1,300
Other TotalEmployer Share, Employee Retirement	-8,630		-8,630	-1 -78,045		-1 -78,045	-73,044		-73,044
Interest Received by Trust Funds:			0,000	7 3,0 73		10,040	7 0,0 14		7 0,0-14
Judicial Branch:									
Judicial Survivors Annuity Fund	-6	····.	-6	-12	·	-12	-11		-11
Department of Health and Human Services:									
Federal Hospital Insurance Trust Fund	-116		-116	-4,033		-4,033	-2,759		-2,759
Federal Supplementary Medical Insurance Trust Fund	-91	l	-91	-1,835		-1,835	-1,941		-1,941
Department of Homeland Security:  Oil Spill Liability Trust Fund	-29	)	-29	-167		-167	-155		-155
Other	-23		-23	-107		-67	-31		-31
Department of Labor:									
Unemployment Trust Fund	-16	3	-16	-1,366		-1,366	-1,078		-1,078
Department of State:									
Foreign Service Retirement and Disability Fund	(**	)	(**)	-368		-368	-295		-295
Department of Transportation: Airport and Airway Trust Fund	-12	)	-12	-259	·	-259	-217		-217
Highway Trust Fund	-309		-309	-1,760		-1,760	-2,609		-2,609
Department of Veterans Affairs:				,		,	,		,
National Service Life Insurance Fund	(**	)	(**)	-7		-7	-11		-11
United States Government Life Insurance Fund	(**		(**)	(**)		(**)	(**)		(**)
Corps of Engineers	-66	j	-66	-238		-238	-262		-262
Other Defense Civil Programs: Military Retirement Fund	-8,890	)	-8,890	-15,915	i	-15,915	-19,023		-19,023
Educational Benefits Fund	-3		-3			-7	-6		
Armed Forces Retirement Home	-1		-1	-3		-3	-4		-4
Environmental Protection Agency	-20	)	-20	-41		-41	-127		-127
Office of Personnel Management:				44700		44700	40.001		40.00
Civil Service Retirement and Disability Fund Social Security Administration:				-14,720		-14,720	-12,991		-12,991
Federal Old-Age and Survivors Insurance Trust Fund	-637	7	-637	-32,196	i	-32,196	-30,733		-30,733
Federal Disability Insurance Trust Fund	-67		-67	-2,975		-2,975	-2,051		-2,051
Independent Agencies:									
Railroad Retirement Board	-(		-6			-32	-21		-21
Other	-7 54		-7 51			-31	-27		-27
Other TotalInterest Received by Trust Funds	-5 <sup>2</sup>		-51 -10,350	-195 -76,227		-195 -76,227	-182 -74,533		-182 -74,533
Rents and Royalties on the Outer Continental Shelf Lands	-10,330	. 544	-10,330		0.504	-2,501	-1-4,000	3,032	
TotalUndistributed Offsetting Receipts	-18,981		-19,525	-154,275		-156,776	-147,581		
Total Outlays	650,799		603,441	3,288,856		3,039,259	2,926,155		2,684,155
Total On-Budget	518,785		477,773			2,483,707	2,350,395		2,160,460
Total Off-Budget	132,014	•	125,668	604,065		555,552	575,760		523,695
Total Surplus (+) or Deficit (-)		-,0	-307,017	•	,	-1,146,602	,. ••	,- 30	-828,135
Total On-Budget			-283,367			-1,095,239			-790,848
Total Off-Budget			-23,650			-51,363			-37,287
			20,000			0.,000			5.,201

## Table 5. Outlays of the U.S. Government, February 2025 and Other Periods - Continued [\$ millions]

### **MEMORANDUM**

Receipts Offset Against Outlays (In Millions)

	Current Fiscal Year to Date	Comparable Period Prior Fiscal Year
Proprietary Receipts	123,156	111,658
Intrabudgetary Transactions	594,869	548,247
Governmental Receipts	8,371	7,286
Total Receipts Offset Against Outlays	726,396	667,191

<sup>1</sup> Includes FICA and SECA tax credits, non-contributory military service credits, special benefits for the aged and credit for the unnegotiated OASI benefit

Note: Details may not add to totals due to rounding.

<sup>...</sup> No Transactions

<sup>(\*\*)</sup> Less than absolute value of \$500,000

Table 6. Means of Financing the Deficit or Disposition of Surplus by the U.S. Government, February 2025 and Other Periods [\$ millions]

Assets and Liabilities Directly Related to	(-) denote	let Transactions es net reduction of ty or asset accour	either		ccount Balances irrent Fiscal Year	
Budget Off-Budget Activity	This Month	Fiscal Year	to Date	Beginni	ng of	Close of
		This Year	Prior Year	This Year	This Month	This Month
Liability Accounts:						
Borrowing from the Public:						
Treasury Securities, Issued Under General Financing Authorities:						
Debt Held by the Public	2,902	607,098	1,050,148	28,307,311	28,911,508	28,914,410
Intragovernmental Holdings	-4,185	147,151	253,602	7,157,362	7,308,698	7,304,513
Total Treasury Securities Outstanding	-1,283	754,249	1,303,749	35,464,674	36,220,207	36,218,923
Plus Premium on Treasury Securities	-733	-3,435	4,373	70,546	67,844	67,111
Less Discount on Treasury Securities	1,440	29,757	64,674	325,726	354,044	355,483
Total Treasury Securities Net of Premium and Discount	-3,456	721,057	1,243,448	35,209,493	35,934,006	35,930,550
Agency Securities, Issued Under Special Financing Authorities (See						
Schedule B; for Other Agency Borrowing, See Schedule C)	80	452	528	20,265	20,638	20,718
Total Federal Securities	-3,376	721,510	1,243,976	35,229,758	35,954,643	35,951,268
Deduct:						
Federal Securities Held as Investments of Government Accounts						
(See Schedule D)	-4,116	143,021	252,024	7,138,959	7,286,096	7,281,981
Less Discount on Federal Securities Held as Investments of						
Government Accounts	1,846	26,286	35,480	108,514	132,954	134,800
Net Federal Securities Held as Investments of Government						
Accounts	-5,961	116,736	216,544	7,030,445	7,153,142	7,147,181
Total Borrowing from the Public	2,586	604,774	1,027,432	28,199,313	28,801,501	28,804,087
Accrued Interest Payable to the Public	-41,567	-17,658	-24,344	134,069	157,978	116,411
Allocations of Special Drawing Rights	594	-5,441	1,445	155,795	149,760	150,354
Uninvested Balances, Deposit Funds	110,502	262,594	-3,361	33,700	185,792	296,294
Miscellaneous Liability Accounts (Includes Checks Outstanding Etc.)	4,789	6,648	14,744	38,838	40,698	45,487
Total Liability Accounts	76,903	850,917	1,015,916	28,561,716	29,335,729	29,412,633
Asset Accounts (Deduct)						
Cash and Monetary Assets:						
U.S. Treasury Operating Cash:						
Federal Reserve Account <sup>1</sup>	-233,443	-326,143	180,210	885,725	793,025	559,582
Balance	-233,443	-326,143	180,210	885,725	793,025	559,582
Special Drawing Rights:						
Total Holdings	1,003	-5,041	3,602	172,895	166,851	167,854
SDR Certificates Issued to Federal Reserve Banks		-5,000		-10,200	-15,200	-15,200
Balance	1,003	-10,041	3,602	162,695	151,651	152,654
Reserve Position on the U.S. Quota in the IMF:						
U.S. Subscription to International Monetary Fund:						
Direct Quota Payments				111,629	111,629	111,629
Maintenance of Value Adjustments  Letter of Credit Issued to IMF	430 -240	-3,931	1,045	942	-3,419	-2,989
Dollar Deposits with the IMF	(**)	-1,192 (**)	-1,585 89	-81,066 -279	-82,018 -278	-82,258 -278
Receivable/Payable (-) for Interim Maintenance of Value	( )	( )	09	-219	-270	-270
Adjustments	-323	2,961	-756	-2,493	791	468
Balance	-133	-2,162	-1,207	28,733	26,704	26,571
Loans to International Monetary Fund			-79	(**)	(**)	(**)
Other Cash and Monetary Assets	-189	-817	-273	25,986	25,358	25,169
Total Cash and Monetary Assets	-232,762	-339,163	182,252	1,103,139	996,738	763,977
·	-232,102	-339,103	102,232	1,105,139	990,738	103,977
Non-Federal Securities of the National Railroad Retirement Investment Trust	450	105	470	26.424	2F 480	25.000
Net Activity, Guaranteed Loan Financing (See Schedule E)	-90	-195 800	470 3,703	26,131 109,710	25,480 110,600	25,936 110,510
Net Activity, Direct Loan Financing (See Schedule E)	3,708	47,273	1,911	1,505,907	1,549,472	1,553,180
Miscellaneous Asset Accounts	-35	-152	-269	1,303,907	-103	-139
Total Asset Accounts	-228,723	-291,436	188,067	2,744,901	2,682,187	2,453,464
Excess of Liabilities (+) or Assets (-)	305,626	1,142,353	827,849	25,816,815	26,653,542	26,959,168
Transactions Not Applied to Current Year's Surplus or Deficit (See Schedule A for Details)	1,391	4,249	286		2,858	4,249
Total Budget and Off-Budget Federal Entities (Financing of Deficit (+)						
or Disposition of Surplus (-))	307,017	1,146,602	828,135	25,816,815	26,656,400	26,963,417

<sup>1</sup> Major sources of information used to determine Treasury's operating cash balance include Federal Reserve Banks, Treasury Regional Finance Centers, Internal Revenue Service Centers, various electronic systems, and information on the Public Debt. Information is presented on a modified cash basis. Deposits are

reflected as received and withdrawals are reflected as processed.

Note: Details may not add to totals due to rounding.

<sup>...</sup> No Transactions

<sup>(\*\*)</sup> Less than absolute value of \$500,000

Table 6. Schedule A-Analysis of Change in Excess of Liabilities of the U.S. Government, February 2025 and Other Periods [\$ millions]

	I	Fiscal Yea	r to Date
Classification	This Month	This Year	Prior Year
Excess of Liabilities Beginning of Period:			
Based on Composition of Unified Budget in Preceding Period	26,653,542	25,816,815	23,869,621
Adjustments During Current Fiscal Year for Changes in Composition of Unified Budget:			
Revisions by Federal Agencies to the Prior Budget Results			119,216
Excess of Liabilities Beginning of Period (Current Basis)	26,653,542	25,816,815	23,988,837
Budget Surplus (-) or Deficit:			
Based on Composition of Unified Budget in Prior Fiscal Year	307,017	1,146,602	828,135
Total Surplus (-) or Deficit (Table 2)	307,017	1,146,602	828,135
Total-On-Budget (Table 2)	283,367	1,095,239	790,848
Total-Off-Budget (Table 2)	23,650	51,363	37,287
Transactions Not Applied to Current Year's Surplus or Deficit:			
Premium/Discount on Buyback of U.S. Treasury Securities	-1,284	-5,219	
Other	-107	970	-286
Total-Transactions Not Applied to Current Year's Surplus or Deficit	-1,391	-4,249	-286
Excess of Liabilities Close of Period	26,959,168	26,959,168	24,816,686

... No Transactions

Table 6. Schedule B-Securities Issued by Federal Agencies Under Special Financing Authorities, February 2025 and Other Periods [\$ millions]

Classification	(-) denotes net reduct liability accounts		Account Balances Current Fiscal Year			
Classification This Mor	Month Fiscal Ye	ar to Date	Beginn	ning of	Close of	
THIS MICH	This Year	Prior Year	This Year	This Month	This Month	

Tennessee Valley Authority	80	452	536	20.247	20.619	20.699
National Archives and Records Administration				(**)	(**)	(**)
Independent Agencies: Federal Communications Commission				(**)	(**)	(**)
Architect of the Capitol			-8	(**)	(**)	(**)
Legislative Branch:						
Obligations Not Guaranteed by the United States, Issued By:						
Federal Housing Administration				19	19	19
Department of Housing and Urban Development:						
Obligations Guaranteed by the United States, Issued By:						

Note: Details may not add to totals due to rounding.

... No Transactions

(\*\*) Less than absolute value of \$500,000

Table 6. Schedule C (Memorandum)-Federal Agency Borrowing Financed Through the Issue of Treasury Securities, February 2025 and Other Periods

		Transactions		Account Balances Current Fiscal Year				
Classification		Fiscal Yea	r to Date	Beginn		Close of		
	This Month	This Year	Prior Year	This Year	This Month	This Month		
Borrowing from the US Treasury:								
Department of Agriculture:								
Office of the Secretary:								
Food Supply Chain and Agriculture Pandemic Response		26			26	2		
Farm Service Agency:								
Commodity Credit Corporation	179	1,996	-4,679	13,920	15,736	15,91		
Agricultural Credit Insurance Fund	592	1,619	1,171	19,191	20,218	20,81		
Farm Storage Facility Loans		77	169	1,858	1,935	1,93		
Rural Housing Service:			0.40		21.212	24.22		
Rural Housing Insurance	75	483	649	21,404	21,812	21,88		
Rural Community Facility Loans Fund	345	607	424	12,940	13,202	13,54		
Rural Business - Cooperative Service: Rural Business and Industry Loans	116	116		147	147	26		
Rural Development Loan Fund	1	4	6	261	264	26		
Rural Economic Development Loan Fund	5	25	23	259	278	28		
Renewable Energy Guaranteed Loan Account		1		31	32	3		
Rural Microenterprise Investment Loans	1	1	1	42	42			
Biorefinery Assistance Loan Account				230	230	23		
Rural Utilities Service:								
Rural Water and Waste Disposal Fund	91	451	500	15,197	15,557	15,64		
Rural Electrification and Telecommunications Fund	538	1,700	653	10,998	12,160	12,69		
Rural Telephone Bank				56	56	5		
Distance Learning and Telemedicine Program	1	33	43	605	637	63		
Foreign Agricultural Service				199	199	19		
Department of Commerce:								
National Oceanic and Atmospheric Administration:								
Fisheries Finance	1	7	98	446	452	45		
Department of DefenseMilitary Programs:								
Family Housing Improvement Loans				1,739	1,739	1,73		
Defense Agencies				259	259	25		
Department of Education:								
College Housing and Academic Facilities Loans	(**)	(**)		1	1			
Historically Black College and University Capital Financing				07	07	,		
Fund		 EC E24	72 206	1 107 201	37	1 164 23		
Federal Direct Student Loans Teach Grant Loans	6,748	56,534	73,396 10	1,107,801 576	1,157,586 592	1,164,33 59		
Temporary Student Loan Purchase Authority		-27	-204	18,557	18,530	18,53		
Federal Family Education Loans				28,355	28,355	28,35		
Department of Energy:	******		******	20,000	20,333	20,00		
Bonneville Power Administration Fund	-176	164	-44	5,961	6,301	6,12		
Western Area Power Administration - Recovery Act				76	76	7		
Title 17 Innovative Technology Loans		3	5	724	727	72		
Department of Health and Human Services:								
Consumer Operated and Oriented Plan				387	387	38		
Consumer Operated and Oriented Plan Program Contingency Fund				100	100	10		
Department of Homeland Security:								
National Flood Insurance Fund	2,000	2,000		20,525	20,525	22,52		
Disaster Assistance Loan Fund	1	3	2	7	9	1		
Department of Housing and Urban Development:								
Public and Indian Housing Programs:								
Low-Rent Public Housing - Loans and Other Expenses				32	32	3		
Native Hawaiian Housing Loans		(**)	1	6	6			
Housing Programs:								
Emergency Homeowners' Relief Fund				1	1			
Federal Housing Administration				127,298	127,298	127,29		
Home Ownership Preservation Equity Fund				7	7			
Green Retrofit Program for Multifamily Housing-Recovery Act	65	76		266	277	34		
Department of the Interior:								
Bureau of Indian Affairs and Bureau of Indian Education				(**)	(**)	(*		
Bureau of Reclamation Loan Fund			/**\	23	23	2		
Assistance to American Samoa Loan Fund		(**)	(**)	6	6			

Table 6. Schedule C (Memorandum)-Federal Agency Borrowing Financed Through the Issue of Treasury Securities, February 2025 and Other Periods - Continued

	[\$ millio	nia]	ı	Assessmt Balances			
Classification		Transactions	r to Data	С	Account Balances current Fiscal Year		
Giassillation	This Month	Fiscal Yea This Year	r to Date Prior Year	Beginn This Year	This Month	Close of This Month	
Borrowing from the US Treasury: - Continued		·	·		·		
Department of Labor:					4 000		
Black Lung Disability Trust Fund				4,969	4,969	4,969	
Department of State:		2	4	-	7	-	
Repatriation Loans		2	1	5	7	7	
Department of Transportation: Federal Highway Administration:							
Transportation Infrastructure Finance and Innovation Fund	55	1,831	530	19,800	21,576	21,631	
Federal Railroad Administration:	55	1,001	330	13,000	21,070	21,00	
Railroad Rehabilitation and Improvement Loan Fund	37	495	366	2,460	2,918	2,955	
Other				(**)	(**)	(**	
Maritime Administration:				( )	( )		
Maritime Guaranteed Loan (Title XI) Fund				5	5	Ę	
Maritime Guaranteed Loan (Title XI) FFB Financing Account				8	8	8	
Department of the Treasury:							
Departmental Offices:							
Community Development Financial Institutions Fund	5	9	1	110	114	119	
Temporary Credit and Liquidity Program				927	927	927	
Small Business Lending Financing Fund				31	31	31	
ESF - Economic Stabilization Program		-1,498	-6,778	5,698	4,201	4,201	
Federal Financing Bank Revolving Fund	1,171	32,638	45,113	177,292	208,760	209,931	
Department of Veterans Affairs:							
Veterans Housing Benefit Program Fund	2,000	4,411	128	861	3,272	5,272	
Native American Veteran Housing Fund		9	8	97	106	106	
Vocational Rehabilitation Loan Fund		1	1	1	1	1	
Environmental Protection Agency:							
Water Infrastructure Finance and Innovation Loan Program	177	1,261	2,745	6,882	7,965	8,142	
International Assistance Programs:							
International Security Assistance:	4.044	5.004	4.045	4.045	5.005	7.000	
Foreign Military Loan Program	1,944	5,884	1,945	1,945	5,885	7,829	
Military Debt Reduction		•••••		41	41	41	
Agency for International Development:		495		275	770	770	
Development Credit Authority Loan Fund International Monetary Programs		3,641			3,641	3,641	
United States International Development Finance Corporation	145	1,120	676	12,314	13,289	13,434	
Small Business Administration:	140	1,120	070	12,014	10,200	10,40-	
Business Loan Fund	106	90	68	2,792	2,776	2,882	
Disaster Loan Fund	2,000	-2,169	-1,185	261,870	257,702	259,702	
Independent Agencies:	_,	_,	.,				
Export-Import Bank of the United States	45	50	164	11,200	11,206	11,250	
Presidio Trust				250	250	250	
Railroad Retirement Board:							
Social Security Equivalent Benefit Account	323	2,064	2,082	4,605	6,346	6,669	
Other:							
Borrowing from the US Treasury - Other				1	1	1	
Total Borrowing from the US Treasury	18,598	116,253	118,090	1,924,971	2,022,626	2,041,224	
Borrowing from the Federal Financing Bank:							
Department of Agriculture:							
Rural Utilities Service:							
Rural Electrification and Telecommunications Fund	382	569	338	54,332	54,519	54,901	
Department of Education:							
Historically Black College and University Capital Financing							
Fund	40	120	32	547	628	668	
Department of Energy:							
Advanced Technology Vehicles Manufacturing Loans		10,632	832	1,971	12,604	12,604	
Title 17 Innovative Technology Loans	711	1,125	-250	14,965	15,379	16,090	
Department of Health and Human Services:							
Health Maintenance Organization Loan and Loan Guarantee Fund				(**)	(**)	(**	
· · · · · · · · · · · · · · · · · · ·							
g g							
regeral Housing Administration			15		2 02 4	2,840	
·			-15	(**)	(**)		

Table 6. Schedule C (Memorandum)-Federal Agency Borrowing Financed Through the Issue of Treasury Securities, February 2025 and Other Periods - Continued

		Transactions		Account Balances Current Fiscal Year			
Classification		Fiscal Yea	r to Date	Beginn	Close of		
	This Month	This Year	Prior Year	This Year	This Month	This Month	
Borrowing from the Federal Financing Bank: - Continued							
Maritime Administration:							
Maritime Guaranteed Loan (Title XI) FFB Financing Account		-4	-4	317	313	313	
Department of the Treasury:							
Departmental Offices:							
Community Development Financial Institutions Fund	31	94	13	1,324	1,387	1,418	
Department of Veterans Affairs:							
Guaranteed Transitional Housing Loans for Homeless Veterans		(**)	(**)	4	4	4	
International Assistance Programs:							
Agency for International Development:							
Sovereign Credit Direct Loan Financing Account		20,000			20,000	20,000	
Independent Agencies:							
Federal Deposit Insurance Corporation							
FDIC (acting in its capacity as Receiver)			43,333	93,333	93,333	93,333	
National Credit Union Administration			1				
Postal Service			500	15,000	15,000	15,000	
Total Borrowing from the Federal Financing Bank	1,170	32,554	44,781	184,616	216,000	217,171	

Note: Details may not add to totals due to rounding.

Note: This table includes lending by the Federal Financing Bank accomplished by the purchase of agency financial assets, by the acquisition of agency debt securities, and by direct loans on behalf of an agency. The Federal Financing Bank borrows from Treasury and issues its own securities and in turn may loan

these funds to agencies in lieu of agencies borrowing directly through Treasury or issuing their own securities.

... No Transactions

(\*\*) Less than absolute value of \$500,000

Table 6. Schedule D-Investments of Federal Government Accounts in Federal Securities, February 2025 and Other Periods
[\$ millions]

	[\$ milli	ions]				
Classification	Net I	Purchases or Sale	s (-)		ies Held as Invest urrent Fiscal Yea	
Glassinsalish	This Month	Fiscal Yea		Beginn		Close of
		This Year	Prior Year	This Year	This Month	This Month
Federal Funds:		455	0.4	205	005	004
Department of Agriculture Department of Commerce	-55	-155 2	-24 2	385	285 2	230
Department of Commerce  Department of DefenseMilitary Programs:		2	2		2	•
Defense Cooperation Account				9	9	
Department of Energy	1,477	3,845	968	70,364	72,732	74,20
Department of Health and Human Services		23,840	20,857		23,840	23,84
Department of Homeland Security		-4,948	408	4,948		
Department of Housing and Urban Development:						
Housing Programs:						
Federal Housing Administration Fund	899	4,883	3,388	155,941	159,925	160,82
Government National Mortgage Association:	0.4	4.064	2.020	22.405	25.002	OF 4.44
Guarantees of Mortgage-Backed Securities  Department of the Interior	84 11,846	1,961 1,102	2,038 1,718	23,185 31,072	25,062 20,328	25,14 32,17
Department of Justice	-400	-524	76	3,475	3,351	2,95
Department of Labor	-525	2,442	3,879	63,366	66,334	65,80
Department of State:		_, <b>_</b>	-,5			
Foreign Service Retirement and Disability Fund	4	16	19	412	423	427
Other				20	20	20
Department of Transportation	-46	-1	-15	2,586	2,631	2,586
Department of the Treasury	-22	6,897	-830	18,774	25,692	25,671
Department of Veterans Affairs:	(**)					
Veterans Reopened Insurance Fund	(**)	-2	-3	25	24	23
National Service Life Insurance	7 62	284	17 322	64 4,225	101 4,448	108 4,509
Servicemen'S Group Life Insurance Fund Other Defense Civil Programs:	62	204	322	4,225	4,440	4,50
Uniformed Services Retiree Health Care Fund	551	24,604	26,613	386,778	410,830	411,38
International Assistance Programs	74	314	228	6,753	6,993	7,067
Office of Personnel Management:				-,	-,	,
Postal Service Contributions	-73	-1,633	-1,510	28,197	26,636	26,564
Independent Agencies:						
Federal Deposit Insurance Corporation:						
Deposit Insurance Fund	-20	9,313	-16,531	88,950	98,283	98,263
FSLIC Resolution Fund	3	19	22	983	998	1,002
Federal Housing Finance Agency National Credit Union Administration	-24 201	56 880	53 648	178 23.886	257	234
Postal Service	-360	-474	-248	19,447	24,565 19,332	24,766 18,973
Other	-300		-240	13,447	19,552	10,97
Treasury Securities	332	249	604	13,289	13,205	13,537
Other	58	2,580	2,359	1,859	4,380	4,438
Total Treasury Securities	14,073	75,592	45,059	949,172		1,024,764
Total Federal Funds	14,073	75,592	45,059	949,172	1,010,690	1,024,764
Trust Funds:		,	•	-	, ,	, ,
Legislative Branch:						
Library of Congress	1	(**)	1	66	65	66
United States Tax Court	(**)	(**)	(**)	14	14	14
Other	(**)	1	2	34	35	34
Judicial Branch:						
Judicial Retirement Funds	-1	93	76	2,169	2,262	2,26
Department of Agriculture	(**)	1	•••••	6	6	(
Department of DefenseMilitary Programs:	/**\	/**\	4	25	25	0.
Voluntary Separation Incentive Fund Other	(**)	(**) -207	-1	1 191	35 965	39 97
Department of Health and Human Services:	9	-207	-44	1,181	900	974
Federal Supplementary Medical Insurance Trust Fund	5,230	-26,166	26,182	164,412	133,016	138,246
Other	-6,102	-10,725	10,810	239,600	234,977	228,87
Department of Homeland Security	43	315	346	12,480	12,753	12,79
Department of the Interior	8	47	60	743	782	790
Department of Labor:						
Unemployment Trust Fund	1,516	-4,514	-2,198	88,030	81,999	83,516
Other	3	-25	-4	77	49	52
Department of State:		450		04.501	04.750	04.70
Foreign Service Retirement and Disability Fund	-25	153	76	21,581	21,759	21,734

Table 6. Schedule D-Investments of Federal Government Accounts in Federal Securities, February 2025 and Other Periods - Continued [\$ millions]

Classification	Net F	urchases or Sales	s (-)		es Held as Invest urrent Fiscal Year		
Glassification	T1 : 14 (1	Fiscal Yea	r to Date	Beginn	ing of	Close of	
	This Month	This Year	Prior Year	This Year	This Month	This Month	
Trust Funds: - Continued							
Other			-2	49	49	49	
Department of Transportation:							
Airport and Airway Trust Fund	-859	-1,915	808	16,677	15,621	14,762	
Highway Trust Fund	-72	-4,922	-2,188	96,549	91,699	91,628	
Department of the Treasury	-137	-532	-568	4,719	4,323	4,186	
Department of Veterans Affairs:							
General Post Fund, National Homes			-30	120	120	120	
National Service Life Insurance	-17	-78	-107	586	525	508	
United States Government Life Insurance Fund	(**)	(**)	(**)	1	1	•	
Veterans Special Life Insurance Fund	-16	-49	-50	663	631	614	
Corps of Engineers	274	1,074	1,090	10,527	11,326	11,600	
Other Defense Civil Programs:							
Military Retirement Fund	3,976	185,743	217,863	1,599,141	1,780,907	1,784,884	
Other	-5	-43	-55	937	900	894	
Environmental Protection Agency	37	167	623	13,166	13,296	13,333	
National Aeronautics and Space Administration		1	1	16	16	16	
Office of Personnel Management:							
Civil Service Retirement and Disability Fund							
Treasury Securities		-20,039	-7,953	1,072,349	1,052,309	1,052,309	
Employees Life Insurance Fund	1,033	1,455	1,209	55,035	55,457	56,490	
Employees and Retired Employees Health Benefits Fund	830	-697	-1,973	23,768	22,241	23,07	
Social Security Administration:							
Federal Old-Age and Survivors Insurance Trust Fund	-25,666	-64,279	-47,443	2,582,205	2,543,592	2,517,926	
Federal Disability Insurance Trust Fund	1,774	12,139	10,240	177,775	188,140	189,914	
Independent Agencies:	,		,	,	,	,	
Harry S Truman Scholarship Foundation		19	30	35	53	50	
Japan-United States Friendship Commission			-1	35	35	35	
Railroad Retirement Board							
Treasury Securities	-15	600	17	2,876	3,491	3,476	
Agency Securities		-2		3	1	0,	
Other		_					
Treasury Securities	-9	-183	150	2,129	1,955	1,946	
Total Treasury Securities	-18,189	67,431	206,965	6,189,784	6,275,405	6,257,216	
Total Agency Securities		-2		3	1	5,25.,210	
Total Trust Funds	-18,189	67,429	206,965	6,189,788	6,275,406	6,257,217	
Grand Total	-4,116	143,021	252,024	7,138,959	7,286,096	7,281,98	

Note: Details may not add to totals due to rounding.

Note: Investments are in Treasury securities unless otherwise noted.

<sup>...</sup> No Transactions

<sup>(\*\*)</sup> Less than absolute value of \$500,000

Table 6. Schedule E-Net Activity, Guaranteed and Direct Loan Financing, February 2025 and Other Periods [\$ millions]

Classification

Other

**Net Transactions** 

(-) denotes net reduction of

asset accounts

Account Balances Current Fiscal Year

-19

-19

		Final Va	4 - Data	Beginning of			
	This Month	Fiscal Year This Year	Prior Year	This Year	This Month	Close of This Month	
		Tills Teal	FIIOI Teal	Tills Teal	THIS WORLD		
uaranteed Loan Financing Activity:							
Department of Agriculture:							
Office of the Secretary:							
Food Supply Chain and Agriculture Pandemic Response		26	-6	-28	-2	-2	
Farm Service Agency:		20		20	_	_	
Commodity Credit Corporation Export Fund	-1	-36	-32	27	-8	-9	
Agricultural Credit Insurance Fund	-2	313	-49	-197	118		
Natural Resources Conservation Service:							
Agricultural Resource Conservation Demonstration Program				(**)	(**)	(**	
Rural Housing Service:				. ,			
Rural Community Facility Loans	-2	-2	-3	1	1	-1	
Rural Housing Insurance Fund	-20	-44	-45	2,425	2,401	2,38	
Rural Business - Cooperative Service:							
Rural Business and Industry Loans	34	67	-50	29	62	96	
Renewable Energy Guaranteed Loan Account	-4	-4	-4	19	19		
Biorefinery Assistance Loan Account	-1	-8	-1	91	83		
Rural Utilities Service:							
Rural Water and Waste Disposal Fund		(**)	(**)	-25	-25	-25	
Department of Commerce:		( )	( )				
General Administration:							
Emergency Oil, Gas, and Steel Account				5	5	5	
Department of DefenseMilitary Programs				-28	-28		
Department of Education:							
Office of Student Financial Assistance:							
Federal Family Education Loans	-222	-645	-705	-19,319	-19,742	-19,964	
Department of Energy:				-,-		-,	
Title 17 Innovative Technology Loans	(**)	-1		-83	-83	-83	
Tribal Energy Direct Loan Financing Account	(**)	-1		-1	-2		
Department of Health and Human Services:	( )						
Health Resources and Services Administration:							
Health Center Loans			(**)	-2	-2	-2	
Health Education Assitance Loans				-70	-70		
Department of Housing and Urban Development:							
Public and Indian Housing Programs:							
Indian Housing Loans	1	-1	-4	-47	-48	-48	
Native Hawaiian Housing Loans	(**)	(**)	(**)	(**)	(**)	(**)	
Community Planning and Development:	( )	( )	( )	( )	( )	( )	
Community Development Loans		(**)	-1	-2	-2	-2	
Housing Programs:		( )					
FHA-Mutual Mortgage Insurance Loans	-1,180	-6,324	-415	92,118	86,975	85,795	
FHA-General and Special Risk Fund	-162	-973	793	13,974	13,163		
Home Ownership Preservation Entity Fund	(**)	(**)	(**)	4	4		
Government National Mortgage Association:	( )	( )	( )				
Guarantees of Mortgage-Backed Securities	-457	-2,353	-2,276	1,148	-748	-1,205	
Department of the Interior:		_,	_,_,	.,		,,,,,,,,,,,,,,,,,,,,,,,,,,,,,,,,,,,,,,,	
Bureau of Indian Affairs and Bureau of Indian Education	(**)	(**)	(**)	-58	-58	-58	
Department of Transportation:	( )	( )	( )	00			
Federal Highway Administration:							
Transportation Infrastructure Finance and Innovation Fund				(**)	(**)	(**)	
Maritime Administration:	******		******	( )	( )		
Maritime Guaranteed Loan (Title XI) Fund	(**)	(**)	(**)	-176	-176	-176	
Department of the Treasury:	( )	( )	( )	170	170	170	
Departmental Offices:							
Air Transportation Stabilization Fund				(**)	(**)	(**	
Troubled Assets Insurance Financing Fund	•••••	•••••		(**)	(**)		
Department of Veterans Affairs:				( )	( )		
Veterans Benefits Administration:							
Veterans Benefits Administration.  Veterans Housing Benefit Program Fund	-25	-363	-356	-8,417	-8,755	-8,780	
International Assistance Programs:	-20	-303	-330	-0,417	-0,755	-0,700	
Other		-19			10	-10	

-19

Table 6. Schedule E-Net Activity, Guaranteed and Direct Loan Financing, February 2025 and Other Periods - Continued [\$ millions]

Classification		Net Transactions notes net reduction asset accounts	on of	Account Balances Current Fiscal Year		,	
	T1: 14	Fiscal Yea	ar to Date	Beginr	ning of	Close of	
	This Month	This Year	Prior Year	This Year	This Month	This Month	
Guarantood Loan Financing Activity: - Continued							
Guaranteed Loan Financing Activity: - Continued  Agency for International Development:							
Ukraine Export Credit Insurance Fund				-267	-267	-267	
Loan Guarantees to Israel				-895	-895	-895	
Urban and Environmental Credit Guaranteed Loans				-38	-38	-38	
Microenterprise and Small Enterprise Development				(**)	(**)	(**)	
Development Credit Authority Loan Fund				-99	-99	-99	
Tunisia Loan Fund				-614	-614	-614	
Overseas Private Investment Corporation				278	278	278	
United States International Development Finance Corporation	-19	-86	-299	-280	-347	-366	
Microenterprise and Small Enterprise Development				(**)	(**)	(**)	
Urban and Environmental Credit		1	3	18	19	19	
Small Business Administration:	000	007	070	F4 700	50.470	50.075	
Business Loan Fund Independent Agencies:	-203	-937	-872	-51,738	-52,472	-52,675	
Export-Import Bank of the United States	-29	-169	-624	-5,982	-6,122	-6,151	
Net Activity, Guaranteed Loan Financing	-2,291	-11,556	-4,943	21,769	12,504	10,213	
	-2,231	-11,550	-4,943	21,709	12,304	10,213	
Direct Loan Financing Activity:  Department of Agriculture:							
Farm Service Agency:							
Agricultural Credit Insurance Fund	143	91	87	17,201	17,149	17,292	
Farm Storage Facility Loans	-1	10	55	1,450	1,461	1,460	
Rural Housing Service:							
Rural Community Facility Loans Fund	286	323	27	12,141	12,178	12,464	
Rural Housing Insurance Fund	-40	-152	1	16,264	16,153	16,113	
Multifamily Housing Revitalization Loan Account				524	524	524	
Rural Business - Cooperative Service:							
Rural Business and Industry Loan Fund	(**)	(**)	(**)	(**)	(**)	(**)	
Rural Development Loan Fund	(**)	-5	-7	235	230	230	
Rural Economic Development Loan Fund	1	6	7	221	226	227	
Rural Microenterprise Investment Loans Rural Utilities Service:	(**)	(**)	-1	37	37	37	
Rural Water and Waste Disposal Loans	41	191	186	13.609	13.760	13,801	
Rural Electrification and Telecommunications Fund	879	2,038	1,167	61,239	62,398	63,277	
Rural Telephone Bank	(**)	-1	-1	42	42	41	
Distance Learning and Telemedicine Program	-4	9	16	550	563	559	
Rural Development Insurance Fund				1,065	1,065	1,065	
Foreign Agricultural Service:							
P.L. 480 Direct Loan Fund	-2	-16	-23	174	160	158	
International Debt Reduction		-31	-23	-151	-182	-182	
Department of Commerce:							
National Oceanic and Atmospheric Administration:							
Fisheries Finance	-2	-20	85	340	323	320	
Department of DefenseMilitary Programs	-10	-62	-47	1,993	1,941	1,931	
Department of Education:							
Office of Postsecondary Education:		(44)	(44)	,	,		
College Housing and Academic Facilities Loans		(**)	(**)	1	1	1	
Historically Black College and University Capital Financing	40	120	20	474	EE 4	FO	
Fund Office of Student Financial Assistance:	40	120	32	474	554	594	
Federal Direct Student Loans	-5,776	-40,507	-42,816	827,555	792,825	787,048	
Teach Grant Loans	-5,776	-40,507	-42,616	458	432	430	
Temporary Student Loan Purchase Authority	-85	-182	-1,581	23,990	23,892	23,808	
Department of Energy:	30	102	1,001	20,000	20,002	20,000	
Advanced Technology Vehicles Manufacturing Loans	14	10,561	-43	662	11,210	11,224	
Title 17 Innovative Technology Loans	686	1,093	-151	15,294	15,701	16,387	
Department of Health and Human Services:							
Consumer Operated and Oriented Plan	-4	-30	-4	63	37	33	
Consumer Operated and Oriented Plan Program Contingency Fund	-1	-34	-4	49	16	15	
Department of Homeland Security:							
Disaster Assistance Loan Fund	-7	-27	-9	-126	-145	-152	

Table 6. Schedule E-Net Activity, Guaranteed and Direct Loan Financing, February 2025 and Other Periods - Continued
[\$ millions]

Classification		Net Transactions notes net reductio asset accounts	n of	Account Balances Current Fiscal Year			
		Fiscal Yea	r to Date	Beginn	ing of	Close of	
	This Month	This Year	Prior Year	This Year	This Month	This Month	
Direct Loan Financing Activity: - Continued							
Department of Housing and Urban Development:							
Housing Programs:							
Emergency Homeowners' Relief Fund	(**)	-1	-1	(**)	-1	-	
FHA-Mutual Mortgage Insurance Loans				(**)	(**)	(**	
FHA-General and Special Risk Fund	6	18	-16	3,193	3,205	3,21	
Green Retrofit Program for Multifamily Housing Fund	(**)	2	(**)	12	15	1:	
Department of the Interior:							
Bureau of Reclamation				24	24	2	
Bureau of Indian Affairs and Bureau of Indian Education		(**)	(**)	(**)	(**)	(**	
Assistance to American Samoa Loan Fund				6	6		
Department of State:							
Administration of Foreign Affairs:							
Repatriation Loans	(**)	-1	2	(**)	-1	=	
Department of Transportation:							
Federal Highway Administration:							
Transportation Infrastructure Finance and Innovation Fund	54	975	80	16,270	17,191	17,24	
Tiger Tifia Loan Fund		-1	-1	60	59	5	
Federal Railroad Administration:							
Railroad Rehabilitation and Improvement Loan Fund	37	438	324	1,985	2,387	2,42	
Maritime Administration:							
Maritime Guaranteed Loan (Title XI) FFB Financing Account		-4	-4	314	310	310	
Department of the Treasury:							
Departmental Offices:							
Community Development Financial Institutions Fund	35	100	10	1,415	1,480	1,51	
GSE Mortgage-Backed Securities Purchase Program				4,613	4,613	4,61	
Temporary Credit and Liquidity Program	-6	-35	-71	899	870	86	
Troubled Asset Relief Program		(**)	(**)	(**)	(**)	(**	
Small Business Lending Program		-1	-1	-107	-109	-10	
ESF - Economic Stabilization Program	-9	-1,271	-7,111	5,126	3,864	3,85	
Bureau of the Fiscal Service		·		(**)	(**)	(**	
Department of Veterans Affairs:				( )		,	
Veterans Benefits Administration:							
Veterans Housing Benefit Program Fund	922	3,314	-2	-408	1,985	2,90	
Native American Veteran Housing Fund	(**)	1	(**)	71	71	7	
Transitional Housing Loans	(**)	(**)	(**)	-1	-1	-	
Vocational Rehabilitation Loan Fund	(**)	(**)	(**)	(**)	(**)	(**	
Environmental Protection Agency:	( )	( )	( )	( )	( )	· · · · · · · · · · · · · · · · · · ·	
Water Infrastructure Finance and Innovation Loan Program	-5	-42	2,725	5,903	5,867	5,86	
International Assistance Programs:	3	72	2,720	0,000	5,007	5,00	
International Security Assistance:							
Foreign Military Loan Program		-3	-309	-51	-54	-5	
Military Debt Reduction	*****			41	41	4	
Agency for International Development:	*****			41	41	4	
International Debt Reduction				-172	-172	-17	
	*****	 494	(**)	275	769		
Development Credit Authority Loan Fund							
Sovereign Credit Direct Loan Financing Account		19,465		2 002	19,465	19,46	
Overseas Private Investment Corporation		2 616		2,902	2,902	2,902	
International Monetary Programs	-25	3,616		-278	3,363	3,338	

United States International Development Finance Corporation

International Debt Reduction

Export-Import Bank of the United States

Federal Communications Commission: Spectrum Auction Loan Fund

Net Activity, Direct Loan Financing

Small Business Administration: Business Loan Fund

Disaster Loan Fund

Independent Agencies:

Note: Federal credit programs provide benefits to the public in the form of direct loans and loan guarantees. This table reflects cash transactions and balances of the nonbudgetary financing fund accounts that result from the disbursement of loans, collection of fees, repayment of principal, sale of collateral, interest, and subsidy received from the credit program accounts at

net present value in accordance with the Credit Reform Act of 1990. Unreimbursed costs such as administrative expenses and subsidy payments are reported on a cash basis and included within each program's budgetary totals in Table 5.

131

-39

-18

-409

-56,925

-9,132

7,831

-266

111

246,852

1,296,780

4,804

8,126

-305

94

239,283

1,292,242

4,346

8,137

-305

90

237,393

1,287,526

4,348

307

-39

-21

-9,459

-456

-9,254

11

-4

.....

-1,890

-4,717

<sup>...</sup> No Transactions

<sup>(\*\*)</sup> Less than absolute value of \$500,000

Table 7. Receipts and Outlays of the U.S. Government by Month, Fiscal Year 2025

rable 7. Receipts and Gallays of the C					millions	]								
Classification	Oct.	Nov.	Dec.	Jan.	Feb.	March	April	May	June	July	Aug.	Sept.	Fiscal Year to Date	Co para Per Prior
Receipts:		•							·	•			į į	
Individual Income Taxes	168,035	138,455	211,691	305,135	135,400	)							958,715	92
Corporation Income Taxes	12,872	9,338	87,272	24,436	9,866	3							143,783	17
Social Insurance and Retirement Receipts:														
Employment and General Retirement	118,430	128,211											670,998	64
Unemployment Insurance	3,149		364	,									13,475	
Other Retirement	708			842									3,512	
Excise Taxes	10,458		6,407										39,915	
Estate and Gift Taxes	2,777	2,244	1,639										11,350	
Customs Duties	7,297		6,814										35,412	
Miscellaneous Receipts	3,044	3,946 <b>301,754</b>	3,322										15,498	
TotalReceipts This Year													1,892,657	
(On-Budget)		207,036											1,388,469	
(Off-Budget)	87,611	94,718	98,809	121,033	102,018	3							504,189	
TotalReceipts Prior Year	403,434	274,830	429,311	477,320	271,126	5								1,85
(On-Budget)	321,848	186,993	327,107	360,321	173,343	3								1,36
(Off-Budget)		87,837				-								48
· ·	====				07,700	Í								
outlays: Legislative Branch	633	625	520	604	599	1							2,981	
Judicial Branch	801	754	790										4,099	
Department of Agriculture:	001	7.54	130	303	771								4,033	
Commodity Credit Corporation	3,338	2,098	1,858	685	96	;							8,076	
Foreign Agricultural Service	304	199	72										731	
Other	21,161	19,925	18,883										93,894	8
Department of Commerce	1,266		2,392										10,661	
Department of DefenseMilitary Programs:					-,-									
Military Personnel	46,416	18,829	14,499	13,880	14,143	·							107,767	g
Operation and Maintenance	27,741												138,527	
International Reconstruction and Other	27,7 11	27,000	20,100	20,101	20,007								100,021	
Assistance														
Procurement	12,674												69,482	6
Research, Development, Test, and Evaluation	9,861	,	,	10,765									55,890	
Military Construction	1,142		1,578										5,372	
Family Housing	133	134	117	170	94	ļ							648	
Revolving and Management Funds	1,517	-463	468	1,646	-814	ļ.							2,353	
Other	-333	302	-147	-156	-131								-464	
Total Department of DefenseMilitary Programs	99,151	72,329	78,783	67,956	61,355	5							379,574	34
Department of Education	22,563	9,370	10,720	19,987	8,141								70,781	7
Department of Energy	4,961												22,571	1
Department of Health and Human Services:														
National Institutes of Health	4,283	3,906	3,953	3,554	3,739	)							19,436	1
Centers for Medicare and Medicaid Services:														
Grants to States for Medicaid	53,141	51,161	55,128	51,220	52,656	6							263,306	24
Federal Hospital Insurance Trust Fund	34,733	50,079	19,968	51,992	34,880	)							191,652	15
Federal Supplementary Medical Insurance														
Trust Fund	56,164	92,823	22,708	99,040	55,165	5							325,900	23
Other	46,180	50,289	47,792	58,504	46,667	7							249,431	21
Administration for Children and Families	6,341	6,255	6,102	6,816	6,367	,							31,882	3
Other	-49,165	-53,311	-56,219	-66,396	-54,406	i i							-279,496	-24
Department of Homeland Security	9,707	9,552	12,141	9,735	10,273	3							51,408	3
Department of Housing and Urban Development	5,515		6,308										28,432	
Department of the Interior	1,530		1,766										9,911	
Department of Justice	2,868	3,332	4,566	3,667	4,146	6							18,578	1
Department of Labor:														
Unemployment Trust Fund	3,284		3,704										18,222	1
Other	-3,485												6,631	
Department of State	3,065	2,927	3,348	2,418	1,407								13,165	1
Department of Transportation:														
Highway Trust Fund	5,087		4,412										20,396	
Other	4,681	4,894	6,940	5,546	4,809	,							26,869	2
Department of the Treasury:	04.000	96 500	120.760	02.024	0E 070								479.040	40
Interest on Treasury Debt Securities (Gross)	81,998	00,593	139,762	83,821	85,872								478,046	43

Table 7. Receipts and Outlays of the U.S. Government by Month, Fiscal Year 2025 - Continued

1460 15,5 14 173 14,5 181 1,2 1847 7,1 119 5,7 32 204 1873 2,3 1873 2,3 1874 2,3 187	50 15,588 14 12 73 14,568 31 1,23 147 7,196 19 5,766 32 5 04 5 04 5 02 23 08 1,79 140 -1,292 66 2,526	17,651 730 7,780 1,930 57 50 507 169 956	18,429 17 12,373 576 6,214 1,186 -448 -520								134,883 95,767 85	97,52
1460 15,5 14 173 14,5 181 1,2 1847 7,1 119 5,7 32 204 1873 2,3 1873 2,3 1874 2,3 187	50 15,588 14 12 73 14,568 31 1,23 147 7,196 19 5,766 32 5 04 5 04 5 02 23 08 1,79 140 -1,292 66 2,526	15,886 21 17,651 730 7,780 1,930 57 50 507 169 956	18,429 17 12,373 576 6,214 1,186 -448 -520								95,767 85	
14 14,573 14,581 1,281 1,281 1,281 1,281 1,281 1,281 1,281 1,281 1,281 1,281 1,281 1,281 1,281 1,281 1,281 1,281 1,281 1,281 1,281 1,281 1,281 1,281 1,281 1,281 1,281 1,281 1,281 1,281 1,281 1,281 1,281 1,281 1,281 1,281 1,281 1,281 1,281 1,281 1,281 1,281 1,281 1,281 1,281 1,281 1,281 1,281 1,281 1,281 1,281 1,281 1,281 1,281 1,281 1,281 1,281 1,281 1,281 1,281 1,281 1,281 1,281 1,281 1,281 1,281 1,281 1,281 1,281 1,281 1,281 1,281 1,281 1,281 1,281 1,281 1,281 1,281 1,281 1,281 1,281 1,281 1,281 1,281 1,281 1,281 1,281 1,281 1,281 1,281 1,281 1,281 1,281 1,281 1,281 1,281 1,281 1,281 1,281 1,281 1,281 1,281 1,281 1,281 1,281 1,281 1,281 1,281 1,281 1,281 1,281 1,281 1,281 1,281 1,281 1,281 1,281 1,281 1,281 1,281 1,281 1,281 1,281 1,281 1,281 1,281 1,281 1,281 1,281 1,281 1,281 1,281 1,281 1,281 1,281 1,281 1,281 1,281 1,281 1,281 1,281 1,281 1,281 1,281 1,281 1,281 1,281 1,281 1,281 1,281 1,281 1,281 1,281 1,281 1,281 1,281 1,281 1,281 1,281 1,281 1,281 1,281 1,281 1,281 1,281 1,281 1,281 1,281 1,281 1,281 1,281 1,281 1,281 1,281 1,281 1,281 1,281 1,281 1,281 1,281 1,281 1,281 1,281 1,281 1,281 1,281 1,281 1,281 1,281 1,281 1,281 1,281 1,281 1,281 1,281 1,281 1,281 1,281 1,281 1,281 1,281 1,281 1,281 1,281 1,281 1,281 1,281 1,281 1,281 1,281 1,281 1,281 1,281 1,281 1,281 1,281 1,281 1,281 1,281 1,281 1,281 1,281 1,281 1,281 1,281 1,281 1,281 1,281 1,281 1,281 1,281 1,281 1,281 1,281 1,281 1,281 1,281 1,281 1,281 1,281 1,281 1,281 1,281 1,281 1,281 1,281 1,281 1,281 1,281 1,281 1,281 1,281 1,281 1,281 1,281 1,281 1,281 1,281 1,281 1,281 1,281 1,281 1,281 1,281 1,281 1,281 1,281 1,281 1,281 1,281 1,281 1,281 1,281 1,281 1,281 1,281 1,281 1,281 1,281 1,281 1,281 1,281 1,281 1,281 1,281 1,281 1,281 1,281 1,281 1,281 1,281 1,281 1,281 1,281 1,281 1,281 1,281 1,281 1,281 1,281 1,281 1,281 1,281 1,281 1,281 1,281 1,281 1,281 1,281 1,281 1,281 1,281 1,281 1,281 1,281 1,281 1,281 1,281 1,281 1,281 1,281 1,281 1,281 1,281 1,281 1,281 1,281 1,281 1,281 1,281 1,281 1,281 1,281 1,281 1,281 1,281 1,281 1,281 1,281 1,281 1	14 1: 73 14,569 31 1,23 147 7,190 19 5,760 32 5- 04 5 02 2: 08 1,79 40 -1,29: 66 2,520	21 17,651 730 7,780 1,930 57 50 507 169 956	17 12,373 576 6,214 1,186 -448 -520								85	E7 4F/
14 14,573 14,581 1,281 1,281 1,281 1,281 1,281 1,281 1,281 1,281 1,281 1,281 1,281 1,281 1,281 1,281 1,281 1,281 1,281 1,281 1,281 1,281 1,281 1,281 1,281 1,281 1,281 1,281 1,281 1,281 1,281 1,281 1,281 1,281 1,281 1,281 1,281 1,281 1,281 1,281 1,281 1,281 1,281 1,281 1,281 1,281 1,281 1,281 1,281 1,281 1,281 1,281 1,281 1,281 1,281 1,281 1,281 1,281 1,281 1,281 1,281 1,281 1,281 1,281 1,281 1,281 1,281 1,281 1,281 1,281 1,281 1,281 1,281 1,281 1,281 1,281 1,281 1,281 1,281 1,281 1,281 1,281 1,281 1,281 1,281 1,281 1,281 1,281 1,281 1,281 1,281 1,281 1,281 1,281 1,281 1,281 1,281 1,281 1,281 1,281 1,281 1,281 1,281 1,281 1,281 1,281 1,281 1,281 1,281 1,281 1,281 1,281 1,281 1,281 1,281 1,281 1,281 1,281 1,281 1,281 1,281 1,281 1,281 1,281 1,281 1,281 1,281 1,281 1,281 1,281 1,281 1,281 1,281 1,281 1,281 1,281 1,281 1,281 1,281 1,281 1,281 1,281 1,281 1,281 1,281 1,281 1,281 1,281 1,281 1,281 1,281 1,281 1,281 1,281 1,281 1,281 1,281 1,281 1,281 1,281 1,281 1,281 1,281 1,281 1,281 1,281 1,281 1,281 1,281 1,281 1,281 1,281 1,281 1,281 1,281 1,281 1,281 1,281 1,281 1,281 1,281 1,281 1,281 1,281 1,281 1,281 1,281 1,281 1,281 1,281 1,281 1,281 1,281 1,281 1,281 1,281 1,281 1,281 1,281 1,281 1,281 1,281 1,281 1,281 1,281 1,281 1,281 1,281 1,281 1,281 1,281 1,281 1,281 1,281 1,281 1,281 1,281 1,281 1,281 1,281 1,281 1,281 1,281 1,281 1,281 1,281 1,281 1,281 1,281 1,281 1,281 1,281 1,281 1,281 1,281 1,281 1,281 1,281 1,281 1,281 1,281 1,281 1,281 1,281 1,281 1,281 1,281 1,281 1,281 1,281 1,281 1,281 1,281 1,281 1,281 1,281 1,281 1,281 1,281 1,281 1,281 1,281 1,281 1,281 1,281 1,281 1,281 1,281 1,281 1,281 1,281 1,281 1,281 1,281 1,281 1,281 1,281 1,281 1,281 1,281 1,281 1,281 1,281 1,281 1,281 1,281 1,281 1,281 1,281 1,281 1,281 1,281 1,281 1,281 1,281 1,281 1,281 1,281 1,281 1,281 1,281 1,281 1,281 1,281 1,281 1,281 1,281 1,281 1,281 1,281 1,281 1,281 1,281 1,281 1,281 1,281 1,281 1,281 1,281 1,281 1,281 1,281 1,281 1,281 1,281 1,281 1,281 1,281 1,281 1,281 1,281 1,281 1,281 1,281 1,281 1,281 1,281 1,281 1,281 1,281 1	14 1: 73 14,569 31 1,23 147 7,190 19 5,760 32 5- 04 5 02 2: 08 1,79 40 -1,29: 66 2,520	21 17,651 730 7,780 1,930 57 50 507 169 956	17 12,373 576 6,214 1,186 -448 -520								85	E7 454
373 14,5 981 1,2 984 7,1 119 5,7 32 204 204 205 206 206 206 206 206 206 206 206	73 14,569 31 1,23 47 7,199 19 5,769 32 56 04 5 73 2,359 02 23 98 1,79 40 -1,292	17,651 730 7,780 1,930 57 50 507 169 956	12,373 576 6,214 1,186 -448 -520									57,150
981 1,2 647 7,1 119 5,7 32 204 673 2,3 502 998 1,7 -40 -1,2 966 2,5 728 8 8334 10,2	31 1,23 47 7,194 19 5,766 32 54 04 5 73 2,355 02 25 98 1,79 40 -1,295 66 2,526	730 7,780 1,930 57 50 507 169 956	576 6,214 1,186 -448 -520 1,797									117
547 7,119 5,7 32 32 204 5673 2,3 502 660 2,5 666 2,5 728 8	47 7,194 19 5,764 32 5,4 04 5 73 2,355 02 2: 98 1,79 40 -1,29; 66 2,526	7,780 1,930 57 50 507 169 956	6,214 1,186 -448 -520 1,797								73,644	64,809
119 5,7 32 204 673 2,3 602 998 1,7 -40 -1,2 966 2,5 728 8	19 5,766 32 54 04 5 73 2,355 02 2: 98 1,79 40 -1,29 66 2,526	1,930 57 50 507 169 956	1,186 -448 -520 1,797								5,316	4,71
32 204 573 2,3 502 098 1,7 -40 -1,2 066 2,5 728 8 334 10,2	32 5- 54 5 73 2,355 50 2 25 598 1,79 40 -1,29 566 2,526	57 50 507 169 956	-448 -520 1,797								40,869	26,039
204 673 2,3 502 998 1,7 -40 -1,2 966 2,5 728 8 8334 10,2	73 2,355 72 23 98 1,79 40 -1,292 66 2,526	507 507 169 956	-520 1,797								27,033	5,139
573 2,3 502 998 1,7 -40 -1,2 966 2,5 728 8 334 10,2	73 2,355 02 23 98 1,79 40 -1,292 66 2,528	507 169 956	1,797								-264	237
502 098 1,7 -40 -1,2 066 2,5 728 8	02 23 98 1,79 40 -1,292 66 2,528	169 956	,								-311	-430
502 098 1,7 -40 -1,2 066 2,5 728 8	02 23 98 1,79 40 -1,292 66 2,528	169 956	,									
098 1,7 -40 -1,2 066 2,5 728 8 334 10,2	98 1,79 40 -1,29 66 2,52	956	2								9,268	7,13
-40 -1,2 066 2,5 728 8 334 10,2	40 -1,292 66 2,528										685	530
066 2,5 728 8 334 10,2	66 2,528	1.046	226								5,456	4,563
066 2,5 728 8 334 10,2	66 2,528	-1,040	-129								-5,066	-32
728 8 334 10,2			1,782								10,227	10,316
334 10,2		,	,								3,931	3,47
,	34 10,292										52,827	52,902
	,										1,070	732
											.,	
348 111,2	18 111,23	114,839	115,250								564,675	528,116
10.0		40.054	40.000								00.050	04.44
											66,256	64,446
											31,840	21,182
											-8,957	58,448
-4	-4 -9	-4	-3								-24	-2
254 -1,6	54 -1,628	882	-215								-860	6
		62									123	119
		455									983	
			75								1,235	516
160 2,6	60 2,64	3,692	2,622								18,211	19,269
520 -8,3	20 -8,336	-9,831	-8,630								-78,045	-73,044
	12 -57,200		-10,350								-76,227	-74,533
											-2,501	-3,032
-1	-1 - <sup>-</sup>	-1	-1								-3	-4
17 5/1 1	17 5/1 1/1	6/1 025	602 441								3,039,259	
	17 541,140											
	37 453,67										2,483,707	
80 87,4	30 87,47°	111,673	125,668								555,552	
63 -86,7	63 -86,732	-128,640	-307,017								-1,146,602	
01 -98.0	01 -98,069	-138.000	-283.367								-1,095,239	
	32 11,33	-	-23,650								-51,363	
UZ 11,3												4 007 424
OF 40.0												
	42 558,66	499,250	567,401									2,684,15
	32 475,05	395,230	448,054									2,160,46
342 558,6	10 83,60	104,020	119,347									523,69
342 558,6 132 475,0												-828,13
342 558,6 132 475,0 710 83,6												
342 558,6 132 475,0 710 83,6 012 -129,3												-790,848 -37,28
-	3,84 5,13 3,7 4,0 3,13	3,842 558,665 5,132 475,059 3,710 83,606 4,012 -129,354 3,139 -147,952	3,842 558,665 499,250 5,132 475,059 395,230 3,710 83,606 104,020 4,012 129,354 -21,930 3,139 147,952 -34,910	8,842 558,665 499,250 567,401 5,132 475,059 395,230 448,054 3,710 83,606 104,020 119,347 4,012 -129,354 -21,930 -296,275 3,139 -147,952 -34,910 -274,711	48,271     70,451     2,586       3,842     558,665     499,250     567,401       5,132     475,059     395,230     448,054       3,710     83,606     104,020     119,347       4,012     -129,354     -21,930-296,275       3,139     -147,952     -34,910-274,711       5,873     18,598     12,979     -21,564	3,842 558,665 499,250 567,401 5,132 475,059 395,230 448,054 3,710 83,606 104,020 119,347 4,012-129,354 -21,930-296,275 3,139-147,952 -34,910-274,711	3,842 558,665 499,250 567,401 5,132 475,059 395,230 448,054 3,710 83,606 104,020 119,347 4,012-129,354 -21,930-296,275 3,139-147,952 -34,910-274,711	3,842 558,665 499,250 567,401 5,132 475,059 395,230 448,054 3,710 83,606 104,020 119,347 4,012 -129,354 -21,930 -296,275 3,139 -147,952 -34,910 -274,711	3,842 558,665 499,250 567,401 5,132 475,059 395,230 448,054 3,710 83,606 104,020 119,347 4,012 -129,354 -21,930 -296,275 3,139 -147,952 -34,910 -274,711	3,842 558,665 499,250 567,401 5,132 475,059 395,230 448,054 3,710 83,606 104,020 119,347 4,012 -129,354 -21,930 -296,275 3,139 -147,952 -34,910 -274,711	3,842 558,665 499,250 567,401 5,132 475,059 395,230 448,054 3,710 83,606 104,020 119,347 4,012-129,354 -21,930-296,275 3,139-147,952 -34,910-274,711	3,842 558,665 499,250 567,401 5,132 475,059 395,230 448,054 3,710 83,606 104,020 119,347 4,012 -129,354 -21,930 -296,275 3,139 -147,952 -34,910 -274,711

... No Transactions

Table 8. Trust Fund Impact on Budget Results and Investment Holdings as of February 28, 2025
[\$ millions]

Classification		This Month	<del>-</del>	Fis	cal Year to D	Date		s Held as Inv rent Fiscal Y	
	Pagainta	Outlovo	Excess	Pagainta	Outlovo	Excess		ning of	Close of
	Receipts	Outlays	Excess	Receipts	Outlays	EXCESS	This Year	This Month	This Month
Trust Receipts, Outlays, and Investments Held:									
Airport and Airway	1,887	2,451	-564	6,724	9,244	-2,520	16,677	15,621	14,762
Black Lung Disability	24	17	7	134	86	48			
Federal Disability Insurance	15,175	13,399	1,776	78,392	66,256	12,136	177,775	188,140	189,914
Federal Employees Life and Health		-1,953	1,953		-1,057	1,057	78,803	77,698	79,561
Federal Employees Retirement	4,925	9,192	-4,267	41,503	46,196	-4,694	1,096,112	1,076,345	1,076,319
Federal Hospital Insurance	29,507	35,190	-5,684	182,888	192,803	-9,915	234,960	230,263	224,115
Federal Old-Age and Survivors Insurance	89,609	115,250	-25,640	500,438	564,675	-64,237	2,582,205	2,543,592	2,517,926
Federal Supplementary Medical Insurance	59,566	55,165	4,402	298,364	325,900	-27,536	164,412	133,016	138,246
Hazardous Substance Superfund	184	155	29	1,034	857	177	11,534	11,597	11,617
Highways	4,065	4,486	-421	20,485	26,720	-6,235	96,549	91,699	91,628
Military Advances	3,554	3,408	147	25,452	19,783	5,669			
Military Retirement	10,797	6,742	4,055	202,126	39,424	162,702	1,599,141	1,780,907	1,784,884
Railroad Retirement	1,470	1,382	88	4,962	6,798	-1,836	2,879	3,492	3,477
Unemployment	2,448	3,821	-1,373	15,162	18,265	-3,103	88,030	81,999	83,516
Veterans Life Insurance	1	34	-34	9	135	-126	1,250	1,157	1,123
All Other Trust	883	466	417	3,851	3,085	766	39,460	39,879	40,130
Total Trust Fund Receipts and Outlays and Investments									
Held from Table 6-D	224,096	249,205	-25,109	1,381,523	1,319,170	62,353	6,189,788	6,275,406	6,257,217
Less: Interfund Transactions	83,977	83,977		665,662	665,662				
Trust Fund Receipts and Outlays on the Basis of									
Tables 4 & 5	140,119	165,227	-25,109	715,862	653,508	62,353			
Total Federal Fund Receipts and Outlays	156,389	438,297	-281,908	1,177,221	2,386,176	-1,208,955			
Less: Interfund Transactions	84	84		425	425				
Federal Fund Receipts and Outlays on the Basis of									
Table 4 & 5	156,305	438,213	-281,908	1,176,796	2,385,751	-1,208,955			
Net Budget Receipts & Outlays	296,424	603,441	-307,017	1,892,657	3,039,259	-1,146,602			

Note: Interfund receipts and outlays are transactions between Federal funds and trust funds such as Federal payments and contributions, and interest and profits on investments in Federal securities. They have no net effect on overall budget

receipts and outlays since the receipt side of such transactions is offset against budget outlays. In this table, Interfund receipts are shown as an adjustment to arrive at total receipts and outlays of trust funds respectively.

Table 9. Summary of Receipts by Source, and Outlays by Function of the U.S. Government, February 2025 and Other Periods [\$ millions]

[\$ millions]											
Classification	This Month	Fiscal Year to Date	Comparable Period Prior Fiscal Year								
Receipts											
Individual Income Taxes	135,400	958,715	928,473								
Corporation Income Taxes	9,866	143,783	174,465								
Social Insurance and Retirement Receipts:											
Employment and General Retirement	130,954	670,998	646,343								
Unemployment Insurance	2,371	13,475	13,553								
Other Retirement	659	3,512	3,027								
Excise Taxes	4,957	39,915	35,207								
Estate and Gift Taxes	2,258	11,350	13,058								
Customs Duties	7,247	35,412	31,628								
Miscellaneous Receipts	2,712	15,498	10,266								
Total	296,424	1,892,657	1,856,020								
Net Outlays											
National Defense	64,588	398,764	362,991								
International Affairs	3,152	23,418	26,230								
General Science, Space, and Technology	3,363	17,386	16,769								
Energy	1,160	9,744	5,435								
Natural Resources and Environment	4,283	49,282	22,773								
Agriculture	2,832	26,629	24,537								
Commerce and Housing Credit	627	-883	67,558								
Transportation	9,678	56,034	50,422								
Community and Regional Development	8,921	39,923	21,762								
Education, Training, Employment, and Social Services	12,012	87,529	85,761								
Health	77,387	398,733	369,261								
Medicare	75,035	442,720	324,139								
Income Security	105,319	323,394	273,219								
Social Security	128,646	630,676	592,553								
Veterans Benefits and Services	30,870	169,636	122,297								
Administration of Justice	6,643	34,568	34,310								
General Government	3,934	15,811	9,823								
Net Interest	74,165	396,441	350,388								
Undistributed Offsetting Receipts	-9,174	-80,546	-76,075								
Total	603,441	3,039,259	2,684,155								

### **Explanatory Notes**

### 1. Flow of Data into Monthly Treasury Statement

The Monthly Treasury Statement (MTS) is assembled from data in the central accounting system. The major sources of data include monthly accounting reports by Federal entities and disbursing officers, and daily reports from the Federal Reserve banks. These reports detail accounting transactions affecting receipts and outlays of the Federal Government and off-budget Federal entities, and their related effect on the assets and liabilities of the U.S. Government. Information is presented in the MTS on a modified cash basis.

### 2. Notes on Receipts

Receipts included in the report are classified into the following major categories: (1) budget receipts and (2) offsetting collections (also called applicable receipts). Budget receipts are collections from the public that result from the exercise of the Government's sovereign or governmental powers, excluding receipts offset against outlays. These collections, also called governmental receipts, consist mainly of tax receipts (including social insurance taxes), receipts from court fines, certain licenses, and deposits of earnings by the Federal Reserve System. Refunds of receipts are treated as deductions from gross receipts.

Offsetting collections are from other Government accounts or the public that are of a business-type or market-oriented nature. They are classified into two major categories: (1) offsetting collections credited to appropriations or fund accounts, and (2) offsetting receipts (i.e., amounts deposited in receipt accounts). Collections credited to appropriation or fund accounts normally can be used without appropriation action by Congress. These occur in two instances: (1) when authorized by law, amounts collected for materials or services are treated as reimbursements to appropriations and (2) in the three types of revolving funds (public enterprise, intra governmental, and trust); collections are netted against spending, and outlays are reported as the net amount.

Offsetting receipts in receipt accounts cannot be used without being appropriated. They are subdivided into two categories: (1) proprietary receipts - these collections are from the public and they are offset against outlays by agency and by function, and (2) intra governmental funds - these are payments into receipt accounts from Governmental appropriation or fund accounts. The transactions may be intrabudgetary when the payment and receipt both occur within the budget or from receipts from off-budget Federal entities in those cases where payment is made by a Federal entity whose budget authority and outlays are excluded from the budget totals.

Intrabudgetary transactions are subdivided into three categories: (1) interfund transactions, where the payments are from one fund group (either Federal funds or trust funds) to a receipt account in the other fund group; (2) Federal intrafund transactions, where the payments and receipts both occur within the Federal fund group; and (3) trust intrafund transactions, where the payments and receipts both occur within the trust fund group.

Offsetting receipts are generally deducted from budget authority and outlays by function, by subfunction, or by agency. There are four types of receipts, however, that are deducted from budget totals as undistributed offsetting receipts. They are: (1) agencies' payments (including payments by off-budget Federal entities) as employers into employees retirement funds, (2) interest received by trust funds, (3) rents and royalties on the Outer Continental Shelf lands, and (4) other interest (i.e., interest collected on Outer Continental Shelf money in deposit funds when such money is transferred into the budget).

#### 3. Notes on Outlays

Outlays are generally accounted for on the basis of checks issued, electronic funds transferred, or cash payments made. Certain outlays do not require issuance of cash or checks. An example is charges made against appropriations for that part of employees' salaries withheld for taxes or savings bond allotments - these are counted as payments to the employee and credits for whatever purpose the money was withheld. Outlays are stated net of offsetting collections (including receipts of revolving and management funds) and of refunds. Interest on the public debt (public issues) is recognized on the accrual basis. Federal credit programs subject to the Federal Credit Reform Act of 1990 use the cash

basis of accounting and are divided into two components. The portion of the credit activities that involve a cost to the Government (mainly subsidies) is included within the budget program accounts. The remaining portion of the credit activities are in non-budget financing accounts. Outlays of off-budget Federal entities are excluded by law from budget totals. However, they are shown separately and combined with the on-budget outlays to display total Federal outlays.

#### 4. Processing

The data on payments and collections are reported by account symbol into the central accounting system. In turn, the data are extracted from this system for use in the preparation of the MTS.

There are two major checks which are conducted to assure consistency of the data reported:

- 1. Verification of payment data. The monthly payment activity reported by Federal entities on the Statements of Transactions is compared to the payment activity of Federal entities as reported by disbursing officers.
- 2. Verification of collection data. Reported collections appearing on Statements of Transactions are compared to deposits as reported by Federal Reserve Banks.

### 5. Other Sources of Information About Federal Government Financial Activities

- A Glossary of Terms Used in the Federal Budget Process, 2005 (Available from the U.S. Government Accountability Office, at calling 202-512-6000. This glossary provides a basic reference document of standardized definitions of terms used by the Federal Government in the budget making process).
- Daily Treasury Statement (Available on the internet at https://fiscaldata.treasury.gov/datasets/daily-treasury-statement/ operating-cash-balance). The Daily Treasury Statement is published each working day of the Federal Government and provides data on the cash and debt operations of the Treasury.
- Monthly Statement of the Public Debt of the United States (Available
  on the internet at https://fiscaldata.treasury.gov/datasets/
  monthly-statement-public-debt/summary-of-treasury-securitiesoutstanding). This publication provides detailed information
  concerning the public debt.
- Treasury Bulletin (Available from GPO, Washington, D.C. 20401 on a subscription or single copy and on the internet at https://www.fiscal.treasury.gov/reports-statements/treasurybulletin/). Quarterly, contains a mix of narrative, tables, and charts on Treasury issues, Federal financial operations, international statistics, and special reports.
- Budget of the United States Government, Fiscal Year 20\_\_ (Available from GPO, Washington, D.C. 20401 on a subscription basis only and on the internet at https://www.govinfo.gov/app/collection/budget).
   This publication is a single volume which provides budget information and contains:
  - Appendix, The Budget of the United States Government, FY 20  $\,$
  - The United States Budget in Brief, FY 20
  - Analytical Perspectives
  - Historical Tables
- Combined Statement of Receipts, Outlays, and Balances of the United States Government (Available from Bureau of the Fiscal Service, U.S. Department of Treasury, Washington, D.C. 20227 and on the internet at https://www.fiscal.treasury.gov/reportsstatements/combined-statement/). This report includes budgetary results at the summary level and presents individual receipt and appropriation accounts at the detail level.

### **Scheduled Release**

The release date for the March 2025 Statement will be 2:00 p.m. EST April 10, 2025.

Internet service subscribers can access the current issue of the Monthly Treasury Statement through the Bureau of the Fiscal Service's website:

 $http://www.fiscal.treasury.gov/fsreports/rpt/mthTreasStmt/mthTreasStmt\_home.htm$