# Monthly Treasury Statement

### **Receipts and Outlays of the United States Government**

For Fiscal Year 2024 Through February 29, 2024, and Other Periods





#### Highlight

February has been a deficit month 58 times out of 70 fiscal years as February is the first full month of the annual individual tax filing season and generally contains elevated individual tax refund levels, while also not containing a major corporate or individual tax due date.

#### Contents

| Summary                                | Page 5  |
|--|---------|
| Receipts                               | Page 10 |
| Outlays                                | Page 11 |
| Means of Financing                     | Page 25 |
| Receipts/Outlays by Month              | Page 35 |
| Federal Trust Funds/ Securities        | _       |
| Receipts by Source/Outlays by Function | -       |
| Explanatory Notes                      | Page 39 |

#### Introduction

The Monthly Treasury Statement of Receipts and Outlays of the United States Government (MTS) is prepared by the Bureau of the Fiscal Service, Department of the Treasury and, after approval by the Fiscal Assistant Secretary of the Treasury, is normally released on the 8th workday of the month following the reporting month. The publication is based on data provided by Federal entities, disbursing officers, and Federal Reserve banks.

#### **AUDIENCE**

The *MTS* is published to meet the needs of those responsible for or interested in the cash position of the Treasury, those who are responsible or interested in the Government's budget results; and individuals and businesses whose operations depend upon or are related to the Government's financial operations.

#### **DISCLOSURE STATEMENT**

This statement summarizes the financial activities of the Federal Government and off-budget Federal entities conducted in accordance with the Budget of the U.S. Government, i.e., receipts and outlays of funds, the surplus or deficit, and the means of financing the deficit or disposing of the surplus. Information is presented on a modified cash basis; receipts are accounted for on the basis of collections; refunds of receipts are treated as deductions from gross receipts; revolving and management fund receipts, reimbursements and refunds of monies previously expended are treated as deductions from gross outlays; and interest on the public debt (public issues) is recognized on the accrual basis. Major information sources include accounting data reported by Federal entities, disbursing officers, and Federal Reserve banks.

#### TRIAD OF PUBLICATIONS

The *MTS* is part of a triad of Treasury financial reports. The *Daily Treasury Statement* is published each working day of the Federal Government. It provides data on the cash and debt operations of the Treasury based upon reporting of the Treasury account balances by Federal Reserve banks. The *MTS* is a report of Government receipts and outlays, based on agency reporting. The *Combined Statement of Receipts, Outlays, and Balances of the United States Government* is the official publication of the detailed receipts and outlays of the Government. It is published annually in accordance with legislative mandates given to the Secretary of the Treasury.

#### DATA SOURCES AND INFORMATION

The Explanatory Notes section of this publication provides information concerning the flow of data into the *MTS* and sources of information relevant to the *MTS*.

Figure 1. Receipts, Outlays, and Surplus/Deficit for February 2024

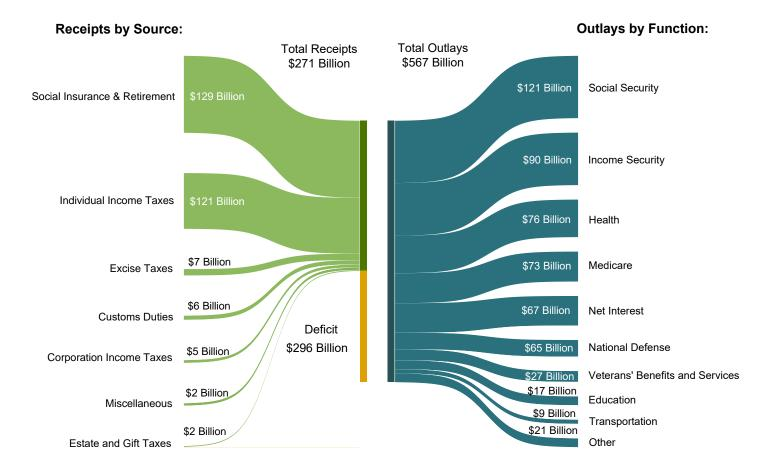


Figure 2. Cumulative Receipts, Outlays, and Surplus/Deficit through Fiscal Year 2024

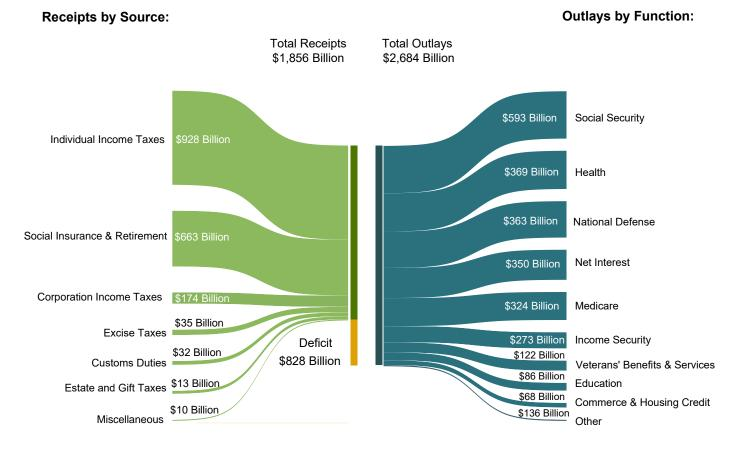


Table 1. Summary of Receipts, Outlays, and the Deficit/Surplus of the U.S. Government, Fiscal Years 2023 and 2024, by Month [\$ millions]

Receipts Outlays Period Deficit/Surplus (-) FY 2023 October 318,500 406,374 87,874 November 252,111 500,646 248,535 539,943 454,942 December 85,001 January 447,288 486,072 38,784 February 262,114 524,548 262,434 March 313,240 691,675 378,435 April 638,520 462,340 -176,181 May 307,487 547,835 240,348 June 418,317 646,085 227,768 496,943 220,782 July 276,161 August 283,130 193,875 -89,256 September 467,474 638,189 170,715 Year-to-Date 4,439,285 6,134,525 1,695,240 FY 2024 October 403,434 469,997 66,564 314,012 November 274 830 588 842 December 429,311 558,665 129,354 January 477,320 499,250 21,930 February 271,126 567,401 296,275 Year-to-Date 1,856,020 2,684,155 828,135

Note: Details may not add to totals due to rounding.

Table 2. Summary of Budget and Off-Budget Results and Financing of the U.S. Government, February 2024 and Other Periods
[\$ millions]

| Classification                            | This<br>Month | Current<br>Fiscal Year<br>to Date | Budget<br>Estimates Full<br>Fiscal Year <sup>1</sup> | Comparable<br>Prior Period<br>Year to Date<br>(2023) | Budget<br>Estimates<br>Next Fiscal<br>Year (2025) 1 |
|---|---------------|-----------------------------------|--|--|---|
| Total On-Budget and Off-Budget Results:   |               |                                   |  |  |   |
| Total Receipts                            | 271,126       | 1,856,020                         | 5,027,559  | 1,734,955  | 5,413,903   |
| On-Budget Receipts                        | 173,343       | 1,369,612                         | 3,820,223  | 1,278,484  | 4,158,921   |
| Off-Budget Receipts                       | 97,783        | 486,408                           | 1,207,336  | 456,471  | 1,254,982   |
| Total Outlays                             | 567,401       | 2,684,155                         | 6,904,768  | 2,457,583  | 7,111,012   |
| On-Budget Outlays                         | 448,054       | 2,160,460                         | 5,593,840  | 1,983,269  | 5,711,778   |
| Off-Budget Outlays                        | 119,347       | 523,695                           | 1,310,928  | 474,314  | 1,399,234   |
| Total Surplus (+) or Deficit (-)          | -296,275      | -828,135                          | -1,877,209   | -722,627   | -1,697,109  |
| On-Budget Surplus (+) or Deficit (-)      | -274,711      | -790,848                          | -1,773,617   | -704,784   | -1,552,857  |
| Off-Budget Surplus (+) or Deficit (-)     | -21,564       | -37,287                           | -103,592   | -17,843  | -144,252  |
| Total On-Budget and Off-Budget Financing  | 296,275       | 828,135                           | 1,877,209  | 722,627  | 1,697,109   |
| Means of Financing:                       |               |                                   |  |  |   |
| Borrowing from the Public                 | 302,366       | 1,027,432                         | 1,664,030  | 290,650  | 1,816,794   |
| Reduction of Operating Cash, Increase (-) | 28,382        | -180,210                          |  | 220,989  |   |
| By Other Means                            | -34,473       | -19,088                           | 213,179  | 210,989  | -119,685  |

<sup>1</sup> These estimates are based on the FY 2024 Mid-Session Review, released by the Office of Management and Budget on July 28, 2023.

Note: Details may not add to totals due to rounding.

... No Transactions

Figure 3. Monthly Receipts, Outlays, and Budget Deficit/Surplus of the U.S. Government, Fiscal Years 2023 and 2024

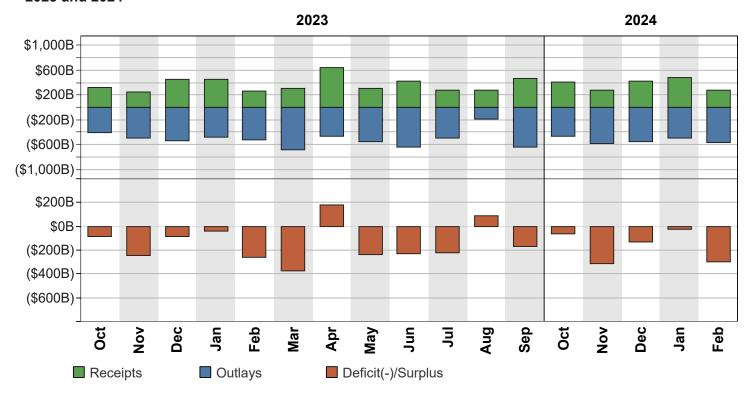
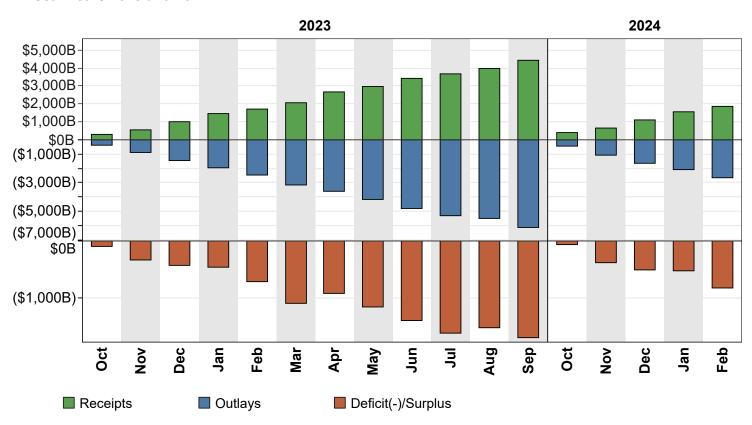


Figure 4. Monthly Receipts, Outlays, and Budget Deficit/Surplus of the U.S. Government, Cumulative, Fiscal Years 2023 and 2024



6

Source data: Table 1

Figure 5. Receipts of the U.S. Government, by Source, Fiscal Year 2024

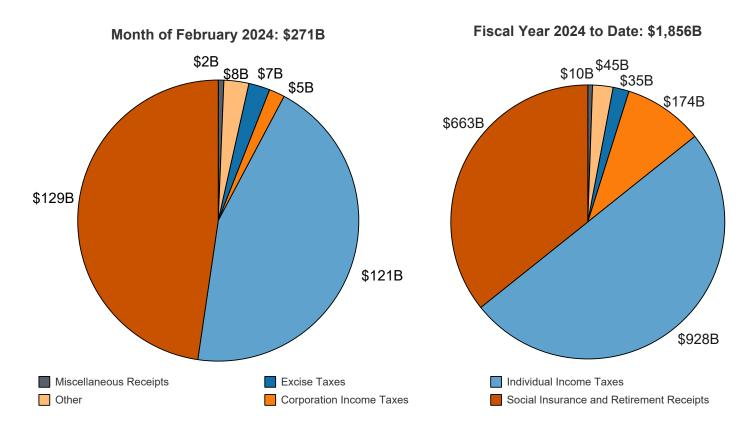
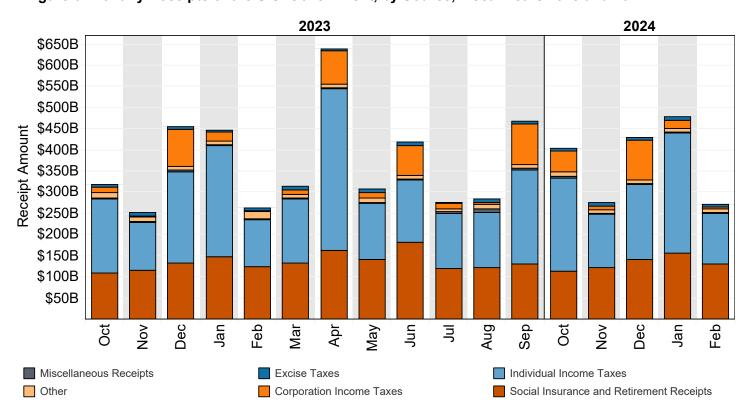


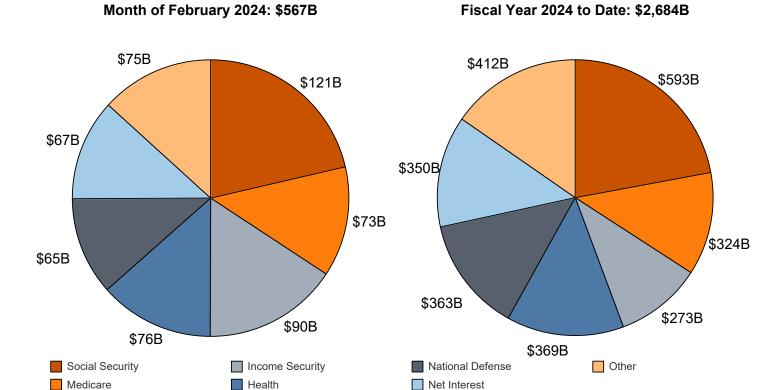
Figure 6. Monthly Receipts of the U.S. Government, by Source, Fiscal Years 2023 and 2024



<sup>&</sup>quot;Other" Includes: Customs Duties and Estate and Gift Taxes

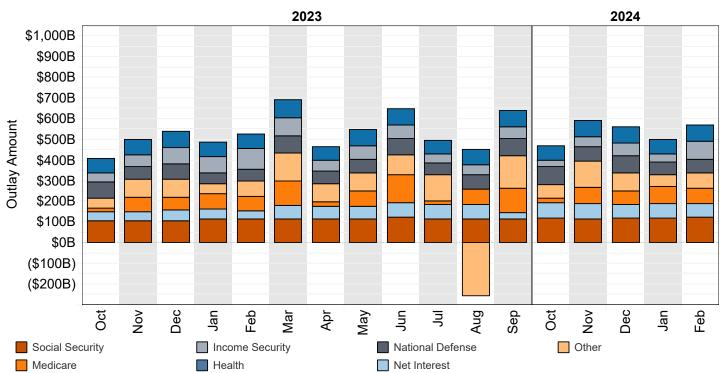
<sup>\*</sup>Disclaimer: Other category is subject to change due to negative balances held.

Figure 7. Outlays of the U.S. Government, by Source, Fiscal Year 2024



\*Disclaimer: Other category is subject to change due to negative balances held.

Figure 8. Monthly Outlays of the U.S. Government, by Source, Fiscal Years 2023 and 2024



"Other" Includes: Administration of Justice, Agriculture, Community and Regional Development, Education, Training, Employment, and Social Services, Energy, General Government, General Science, Space, and Technology, International Affairs, Natural Resources and Environment, Transportation, Undistributed Offsetting Receipts, Veterans' Benefits and Services.

Note: Details may not add to totals due to rounding

Table 3. Summary of Receipts and Outlays of the U.S. Government, February 2024 and Other Periods

[\$ millions] Budget Comparable Current This Estimates Classification Fiscal Year Prior Period Month **Full Fiscal** to Date Year to Date Year **Budget Receipts** Individual Income Taxes 120,884 928,473 878,864 2,355,223 Corporation Income Taxes 4,888 174,465 128,507 663,613 Social Insurance and Retirement Receipts: Employment and General Retirement (Off-Budget) 97,783 486,408 456,471 1,207,336 Employment and General Retirement (On-Budget) 27,736 159,934 152,106 505,882 13,553 Unemployment Insurance 3,078 15.836 52.744 Other Retirement 612 3,027 2,662 7,592 Excise Taxes 6,675 35,207 32,374 108,069 Estate and Gift Taxes 1,550 13,058 18,779 29,594 Customs Duties 6,208 31,628 35.074 60,641 Miscellaneous Receipts 1,712 10,266 14,283 36,865 Total Receipts 271,126 1,856,020 1,734,955 5,027,559 (On-Budget) 173,343 1,369,612 1,278,484 3,820,223 97,783 486,408 456,471 (Off-Budget) 1,207,336 **Budget Outlays** Legislative Branch 524 2,805 2,835 7,396 Judicial Branch 720 3,758 3 547 10,220 Department of Agriculture 16.819 97.023 114.182 232.584 Department of Commerce 5,176 20,356 804 4,772 Department of Defense--Military Programs 61,335 344,113 306,874 848,565 Department of Education 13,696 183,694 71,003 86,087 Department of Energy 3,872 19,880 11,448 58,538 Department of Health and Human Services 44,219 667,090 642,291 710,722 Department of Homeland Security 7,070 35,781 36,588 99,793 Department of Housing and Urban Development 5.406 26,999 23,817 80.307 Department of the Interior 1,261 7,238 6,073 25,765 Department of Justice 3,523 17,856 17,035 51,359 Department of Labor 5.277 19.179 54,052 76.630 Department of State 2,979 14,193 12,505 36,833 Department of Transportation 8,127 42,553 40,513 125,315 Department of the Treasury: Interest on Treasury Debt Securities (Gross) 76.162 433.369 306.648 1.002.503 53,616 97,521 125,199 438,826 Department of Veterans Affairs 27,217 122,076 104,865 324,204 702 3,690 8,316 Corps of Engineers 4,711 Other Defense Civil Programs 6,178 26,039 25,024 72,668 **Environmental Protection Agency** 994 5,139 3,810 38,625 Executive Office of the President 53 658 237 199 -300 -430 252 General Services Administration -551 International Assistance Programs 866 11,896 15,449 33,070 National Aeronautics and Space Administration 1,779 10,316 10,081 25,898 National Science Foundation 727 3,471 3,244 10,652 Office of Personnel Management 9,674 52,902 50,314 129,377 1,906 Small Business Administration 732 920 72 126,328 613,745 560,899 ,518,317 Social Security Administration Independent Agencies 4,022 78,396 17,108 30,307 13,974 Allowances Undistributed Offsetting Receipts: -7,234 -74,533 -66,837 -163,356 Interest Other -9,087 -76,079 -65,100 -149,506 **Total Outlays** 567,401 2,684,155 2,457,583 6,904,768 (On-Budget) 448.054 2.160.460 1.983.269 5.593.840 119,347 523,695 474,314 (Off-Budget) 1,310,928 Surplus (+) or Deficit (-) -296,275 -828,135 -722,627 -1,877,209 -274,711 -704,784 -790,848 -1,773,617 (On-Budget) -21,564 -37,287 -17,843 -103,592 (Off-Budget)

Note: Details may not add to totals due to rounding.

<sup>1</sup> These estimates are based on the FY 2024 Mid-Session Review, released by the Office of Management and Budget on July 28, 2023.

<sup>...</sup> No Transactions

Table 4. Receipts of the U.S. Government, February 2024 and Other Periods

|  |                   | [\$ millio          | nsj      |                   |                     |           |                   |                     |           |
|--|-------------------|---------------------|----------|-------------------|---------------------|-----------|-------------------|---------------------|-----------|
|  |                   | This Month          | _        | Current           | Fiscal Year         | to Date   | Prior F           | iscal Year to       | Date      |
| Classification   | Gross<br>Receipts | Refunds<br>(Deduct) | Receipts | Gross<br>Receipts | Refunds<br>(Deduct) | Receipts  | Gross<br>Receipts | Refunds<br>(Deduct) | Receipts  |
| Individual Income Taxes                                  |                   |                     |          |                   |                     |           |                   |                     |           |
| Withheld   | 161,970           | )                   |          | 772,003           |                     |           | 762,300           |                     |           |
| Presidential Election Campaign Fund                      | 3                 |                     |          | 5                 |                     |           | 6                 |                     |           |
| Other  | 16,583            |                     |          | 261,865           |                     |           | 236,193           |                     |           |
| Total Individual Income Taxes                            | 178,557           | 57,672              | 120,884  | 1,033,873         | 105,400             | 928,473   | 998,498           | 119,634             | 878,864   |
| Corporation Income Taxes                                 | 9,187             | 4,299               | 4,888    | 192,258           | 17,793              | 174,465   | 144,525           | 16,018              | 128,507   |
| Social Insurance and Retirement Receipts:                |                   |                     |          |                   |                     |           |                   |                     |           |
| Employment and General Retirement:                       |                   |                     |          |                   |                     |           |                   |                     |           |
| Federal Old-Age and Survivors Insurance Trust Fund:      |                   |                     |          |                   |                     |           |                   |                     |           |
| Federal Insurance Contributions Act Taxes                | 83,057            |                     | 83,057   | 397,844           |                     | 397,844   | 372,214           |                     | 372,214   |
| Self-Employment Contributions Act Taxes                  | 532               | !                   | 532      | 10,790            |                     | 10,790    | 9,741             |                     | 9,741     |
| Adjustments Attributable to Prior Years-FICA             |                   |                     |          | 4,315             |                     | 4,315     | 10,188            |                     | 10,188    |
| Adjustments Attrbutable to Prior Years-SECA              |                   |                     |          |                   |                     | 2,840     |                   |                     | -1,948    |
| Total Federal Old-Age and Survivors Insurance Trust Fund | 83,589            |                     | 83,589   | 415,788           |                     | 415,788   | 390,195           |                     | 390,195   |
| Federal Disability Insurance Trust Fund:                 |                   | ,                   |          |                   |                     |           |                   |                     |           |
| Federal Insurance Contributions Act Taxes                | 14,104            |                     |          |                   |                     | 67,559    |                   |                     | 63,207    |
| Self-Employment Contributions Act Taxes                  | 90                |                     | 90       | 1,832             |                     | 1,832     | 1,654             |                     | 1,654     |
| Adjustments Attributable to Prior Years-FICA             |                   |                     |          |                   |                     | 738       |                   |                     | 1,727     |
| Adjustments Attributable to Prior Years-SECA             |                   |                     |          |                   |                     | 491       |                   |                     | -312      |
| Total Federal Disability Insurance Trust Fund            | 14,194            |                     | 14,194   | 70,620            |                     | 70,620    | 66,276            |                     | 66,276    |
| Federal Hospital Insurance Trust Fund:                   |                   | ,                   |          |                   |                     |           |                   |                     |           |
| Federal Insurance Contributions Act Taxes                | 26,752            | !                   | 26,752   | 147,617           |                     | 147,617   | 142,246           |                     | 142,246   |
| Self-Employment Contributions Act Taxes                  | 243               |                     | 243      | 4,974             |                     | 4,974     | 4,387             |                     | 4,387     |
| Adjustments Attributable to Prior Years-FICA             |                   |                     |          | 1,868             |                     | 1,868     |                   |                     | 2,510     |
| Adjustments Attributable to Prior Years-SECA             |                   |                     |          |                   |                     | 2,694     |                   |                     | -374      |
| Total Federal Hospital Insurance Trust Fund              | 26,995            |                     | 26,995   | 157,153           |                     | 157,153   | 148,770           |                     | 148,770   |
| Railroad Retirement:                                     |                   |                     |          |                   |                     |           |                   |                     |           |
| Rail Pension and Supplemental Annuity                    | 396               | ( )                 | 396      | 1,449             | 2                   | 1,447     | 1,609             | -8                  | 1,617     |
| Social Security Equivalent Account                       | 345               | (**)                | 345      | 1,337             | 3                   | 1,334     | 1,708             | -11                 | 1,719     |
| Total Employment and General Retirement                  | 125,519           | (**)                | 125,519  | 646,348           | 5                   | 646,343   | 608,558           | -19                 | 608,577   |
| Unemployment Insurance:                                  |                   |                     |          |                   |                     |           |                   |                     |           |
| Deposits by States                                       | 2,414             |                     | 2,414    | 10,362            |                     | 10,362    | 12,821            |                     | 12,821    |
| Federal Unemployment Taxes                               | 665               | 2                   | 663      | 3,061             | 12                  | 3,049     | 2,859             | 34                  | 2,826     |
| Railroad Unemployment Taxes                              | 1                 |                     |          |                   |                     | 141       |                   |                     | 190       |
| Total Unemployment Insurance                             | 3,081             | 2                   | 3,078    | 13,565            | 12                  | 13,553    | 15,870            | 34                  | 15,836    |
| Other Retirement:  |                   |                     |          |                   |                     |           |                   |                     |           |
| Federal Employees' RetirementEmployee Share              | 611               |                     | 611      | 3,019             |                     | 3,019     | 2,653             |                     | 2,653     |
| Non-Federal Employees Retirement                         | 2                 | ·····               | 2        | 8                 |                     | 8         | 9                 |                     | 9         |
| Total Other Retirement                                   | 612               |                     | 612      | 3,027             |                     | 3,027     | 2,662             |                     | 2,662     |
| Total Social Insurance and Retirement Receipts           | 129,212           | . 2                 | 129,210  | 662,939           | 17                  | 662,923   | 627,090           | 15                  | 627,075   |
| Excise Taxes:  |                   |                     |          |                   |                     |           |                   |                     |           |
| Miscellaneous Excise Taxes                               | 2,281             | 648                 | 1,633    | 14,563            | 2,364               | 12,199    | 12,184            | 3,133               | 9,051     |
| Airport and Airway Trust Fund                            | 1,311             |                     | 1,311    | 7,085             |                     | 7,085     | 9,619             | 11                  | 9,609     |
| Highway Trust Fund                                       | 3,733             | 31                  | 3,702    | 15,944            | 135                 | 15,809    | 13,755            | 136                 | 13,619    |
| Black Lung Disability Trust Fund                         | 29                |                     | 29       | 114               |                     | 114       | 96                |                     | 96        |
| Total Excise Taxes                                       | 7,354             | 679                 | 6,675    | 37,706            | 2,499               | 35,207    | 35,653            | 3,279               | 32,374    |
| Estate and Gift Taxes                                    | 1,770             | 220                 | 1,550    | 13,611            | 553                 | 13,058    | 19,599            | 820                 | 18,779    |
| Customs Duties   | 6,752             | 543                 | 6,208    | 34,143            | 2,515               | 31,628    | 38,153            | 3,079               | 35,074    |
| Miscellaneous Receipts:                                  |                   |                     |          |                   |                     |           |                   |                     |           |
| Deposit of Earnings, Federal Reserve System              |                   |                     |          | 665               |                     | 665       | 508               |                     | 508       |
| Universal Service Fund                                   | 711               |                     |          |                   |                     | 0.40=     | 3,241             |                     | 0.044     |
| All Other  | 1,002             | ! 1                 | 1,001    | 6,145             | 9                   | 6,137     | 10,538            | 4                   | 10,534    |
| Total Miscellaneous Receipts                             | 1,713             | 1                   | 1,712    | 10,275            | 9                   | 10,266    | 14,287            | 4                   | 14,283    |
| Total Receipts   | 334,543           | 63,417              | 271,126  | 1,984,805         | 128,785             | 1,856,020 | 1,877,805         | 142,849             | 1,734,955 |
| Total On-Budget  | 236,760           |                     |          |                   |                     |           |                   |                     |           |
| Total Off-Budget   | 97,783            |                     | 07.700   |                   |                     | 486,408   |                   |                     | 456,471   |
|  | 51,100            |                     | 0.,100   | 100,400           |                     | 100,400   | 100,411           |                     | ,411      |

Note: Details may not add to totals due to rounding.

... No Transactions

(\*\*) Less than absolute value of \$500,000

Table 5. Outlays of the U.S. Government, February 2024 and Other Periods [\$ millions]

|   |                  | [\$ millio             | ns]     |                  |                        |          |                  |                        |          |
|---|------------------|------------------------|---------|------------------|------------------------|----------|------------------|------------------------|----------|
|   |                  | This Month             |         | Current          | Fiscal Year            | to Date  | Prior I          | Fiscal Year to         | o Date   |
| Classification  | Gross<br>Outlays | Applicable<br>Receipts | Outlays | Gross<br>Outlays | Applicable<br>Receipts | Outlays  | Gross<br>Outlays | Applicable<br>Receipts | Outlays  |
| Legislative Branch:   | •                |                        |         |                  |                        |          |                  |                        |          |
| Senate  | 99               | 9 1                    | 98      | 504              | 1                      | 502      | 478              | 1                      | 477      |
| House of Representatives  | 155              | 5 (**)                 | 155     | 853              | 2                      | 851      | 804              | . 1                    | 802      |
| Joint Items   | 1                | 1                      | 1       | 8                |                        | 8        | 9                |                        | 9        |
| Capitol Police  | 56               |                        | 56      | 291              |                        | 291      | 262              |                        |          |
| Congressional Budget Office   | 5                |                        | 5       |                  |                        | 26       |                  |                        |          |
| Architect of the Capitol  | 45               | . ,                    | 45      | 324              |                        |          |                  |                        |          |
| Library of Congress   | 66               |                        | 66      | 354              |                        |          | 321              |                        |          |
| Government Publishing Office  | 19               |                        |         | 66               |                        | 66       |                  |                        |          |
| Government Accountability Office United States Tax Court              | 71               |                        | 71      | 346              |                        | 346      |                  |                        | 322      |
| Other Legislative Branch Agencies                                     | 5                | 5                      | 5<br>6  |                  |                        | 23<br>36 |                  |                        | 23<br>25 |
| Proprietary Receipts from the Public                                  |                  | _                      |         |                  |                        |          |                  |                        |          |
| Intrabudgetary Transactions   | (**              |                        | (**)    | -3               |                        | -12      |                  |                        | -6       |
| TotalLegislative Branch   | 529              |                        |         | 2,827            |                        | 2,805    |                  |                        |          |
| Judicial Branch:  |                  | , ,                    |         |                  |                        | 2,000    | 2,001            |                        | =        |
| Supreme Court of the United States                                    | 9                | <b>)</b>               | 9       | 56               | <b>.</b>               | 56       | 48               |                        | 48       |
| Courts of Appeals, District Courts, and Other Judicial                |                  | <i></i>                | 3       | 30               |                        | 30       | 70               |                        | 70       |
| Services  | 695              | 5                      | 695     | 3,538            |                        | 3,538    | 3,997            |                        | 3,997    |
| Other   | 38               |                        | 38      |                  |                        | 294      | 399              |                        | 399      |
| Proprietary Receipts from the Public                                  |                  | 00                     |         |                  | 00                     |          |                  | 70                     |          |
| Intrabudgetary Transactions   | (**)             |                        | (**)    | -64              |                        | -64      | -819             |                        | 0.10     |
| TotalJudicial Branch  | 742              |                        |         | 3,824            |                        | 3,758    | 3,625            |                        |          |
| Department of Agriculture:  |                  |                        |         | ,                |                        | •        | ,                |                        |          |
| Agricultural Research Service   | 149              | ····.                  | 149     | 780              | )                      | 780      | 699              |                        | 699      |
| National Institute of Food and Agriculture:                           |                  |                        |         |                  |                        |          |                  |                        |          |
| Research and Education Activities                                     | 75               | 5                      | 75      | 388              |                        | 388      | 347              | ·                      | 347      |
| Extension Activities  | 36               |                        | 36      | 239              |                        | 239      | 230              |                        | 230      |
| Other   | 18               |                        | 18      | 65               |                        | 65       | 56               |                        | 56       |
| Animal and Plant Health Inspection Service                            | 193              | 3                      | 193     | 965              |                        | 965      | 795              |                        | 795      |
| Food Safety and Inspection Service                                    | 105              | 5                      | 105     | 493              |                        | 493      | 481              |                        | 481      |
| Agricultural Marketing Service  | 253              | 3                      | 253     | 1,406            |                        | 1,406    | 885              |                        | 885      |
| Risk Management Agency:   |                  |                        |         |                  |                        |          |                  |                        |          |
| Administrative and Operating Expenses                                 | 6                | ·                      | 6       | 30               |                        | 30       | 29               |                        | 29       |
| Federal Crop Insurance Corporation Fund                               | 1,980            | 104                    | 1,876   | 14,332           | 5,511                  | 8,821    | 15,554           | 5,064                  | 10,490   |
| Farm Service Agency:  |                  |                        |         |                  |                        |          |                  |                        |          |
| Salaries and Expenses   | 126              | ····                   | 126     | 474              |                        | 474      | 261              |                        | 261      |
| USDA Supplemental Assistance  |                  |                        |         | (**)             |                        | (**)     |                  |                        |          |
| Agricultural Disaster Relief Fund                                     | (**              |                        | (**)    | (**)             |                        | (**)     | (**)             |                        |          |
| Commodity Credit Corporation  | 683              | 3 573                  |         | 9,236            |                        | 7,527    | 9,028            |                        | ,        |
| Tobacco Trust Fund  | (**)             | )                      | (**)    | (**)             |                        | (**)     | (**)             |                        | (**)     |
| Agricultural Credit Insurance Fund                                    | 54               |                        |         |                  |                        |          |                  |                        |          |
| Other   | 12               |                        | 12      |                  |                        | 65       |                  |                        | 53       |
| TotalFarm Service Agency  | 874              | 1 586                  | 288     | 10,591           | 1,727                  | 8,864    | 10,520           | 1,748                  | 8,772    |
| Natural Resources Conservation Service:                               |                  |                        |         |                  |                        |          |                  |                        |          |
| Conservation Operations   | 103              |                        | 103     | 442              |                        | 442      |                  |                        |          |
| Farm Security and Rural Investment Programs                           | 302              |                        |         |                  |                        | 1,834    |                  |                        |          |
| Other   | 34               |                        |         | 159              |                        | 159      |                  |                        |          |
| Rural Development   | 61               | l                      | 61      | 98               |                        | 98       | -139             |                        | -139     |
| Rural Housing Service:  |                  |                        | •       |                  |                        |          | 400              | 450                    | .=.      |
| Rural Housing Insurance Fund  | 13               |                        |         |                  |                        |          | 438              |                        |          |
| Rental Assistance Program   | 133              |                        |         | 625              |                        | 625      |                  |                        |          |
| Other   | 33               | 3                      | 33      | 153              |                        | 153      | 125              |                        | 125      |
| Rural Utilities Service:  | ,                | ) /**\                 |         |                  | 140                    |          | 200              |                        | 400      |
| Rural Electrification and Telecommunications Fund Other               | 70               | 2 (**)<br>) (**)       | 70      | 56<br>415        |                        |          | 220<br>353       |                        |          |
| Foreign Agricultural Service  | 97               | •                      | 07      |                  |                        | 881      | 899              |                        | 000      |
|   |                  | ······                 | 31      | 001              |                        | 001      | 099              |                        | 098      |
| Food and Nutrition Service: Supplemental Nutrition Assistance Program | 8,417            | 7                      | 8,417   | 45,019           |                        | 45,019   | 66,153           |                        | 66,153   |
| Child Nutrition Programs  | 2,768            |                        | 2,768   |                  |                        | 14,300   | 13,387           |                        | 40.00    |
| Special Supplemental Nutrition Program for Women,                     | 2,700            | 3                      | 2,100   | 1-7,500          |                        | 17,500   | 10,007           |                        | 10,007   |
| Infants, and Children (WIC)   | 620              | )                      | 620     | 2,911            |                        | 2,911    | 2,704            |                        | 2,704    |
| Other   | 61               |                        | 0.4     | 272              |                        | 272      |                  |                        | 000      |
| TotalFood and Nutrition Service                                       | 11,866           |                        | 44.000  | 62,502           |                        | 62,502   |                  |                        | 00.500   |
|   |                  |                        |         |                  |                        |          |                  |                        |          |

Table 5. Outlays of the U.S. Government, February 2024 and Other Periods - Continued [\$ millions]

| Professional System   192  |  |                  | [\$ millio | ns]     |         |             |         |         |               |         |
|--|--|------------------|------------|---------|---------|-------------|---------|---------|---------------|---------|
| Page-strainest of Agricultures - Centitused   Page-strainest of Ag |  |                  | This Month |         | Current | Fiscal Year | to Date | Prior I | iscal Year to | Date    |
| Professional System   192  | Classification                                     | Gross<br>Outlays |            | Outlays |         |             | Outlays |         |               | Outlays |
| National Florated System   192   192   1,100   1,100   0,00   0 | Department of Agriculture: - Continued             |                  |            |         |         |             |         |         |               |         |
| Capital Improvement and Maintenance   13   |  | 400              |            | 400     | 4.400   |             | 4 400   | 000     |               | 000     |
| Winkinson Fliew Relangement         142         1.668         1.568         1.568         1.569         1.569         0.64         6         6         6         6         6         6         6         6         6         6         6         6         6         6         6         6         6         6         6         7         7.50         7         7         7         7         7         7         7         7         7         7         7         7         7         3         3         3         3         2         3         2         3  | ,  |                  |            |         |         |             | 400     |         |               |         |
| Forces Service Permanent Appropriations  | · · ·  |                  |            |         |         |             | 4 500   |         |               |         |
| Define   | -  |                  |            |         |         |             |         |         |               |         |
| Total Formers  |  |                  |            |         |         |             |         |         |               |         |
| Proprietary Receipts from the Public   1"   12   | TotalForest Service                                | 534              |            | 534     | 3,878   |             | 3,878   | 3,289   |               | 3,28    |
| Proprietary Receipts from the Public   1"   12   | Other  | 691              | 3          | 688     | 4,770   | 40          | 4,730   | 1,878   | 40            | 1,83    |
| Peach   Peac | Proprietary Receipts from the Public               | (**)             | 12         | -12     |         |             |         |         | 704           |         |
| Department of Commerce:  | Intrabudgetary Transactions                        |                  |            | -85     | -59     |             | -59     | 36      |               | 3       |
| Economic Development Administration  | TotalDepartment of Agriculture                     | 17,540           | 721        | 16,819  | 105,266 | 8,243       | 97,023  | 121,929 | 7,747         | 114,18  |
| Economic Development Administration  | Department of Commerce:                            |                  |            |         |         |             |         |         |               |         |
| International Trade Administration   | -  | 127              |            | 127     | 391     |             | 391     | 328     |               | 32      |
| National Oceanic and Almospheric Administration   582   4 578   2.575   8 2.567   2.608   9 2.60   National Institute of Standards and Erchnology   106   106   107   107   107   57   2.60   National Institute of Standards and Erchnology   108   283   149   688   283   344   163   (*)   168   National Institute of Standards and Erchnology   108  | Bureau of the Census                               | 106              |            | 106     | 580     |             | 580     | 670     |               | 67      |
| National Institute of Standards and Technology   106   | International Trade Administration                 | 43               |            | 43      | 236     |             | 236     | 183     |               | 183     |
| National Telecommunications and Information Administration   | ·  |                  |            |         |         |             | ,       |         |               |         |
| Department of the Auro   Personal Auro   Per |  |                  |            |         |         |             |         |         |               | 567     |
| Proprietary Receptis From the Public   1   |  |                  |            |         |         |             |         |         |               |         |
| Introducipatary Transactions   |  |                  |            |         |         |             |         |         |               |         |
| Commental Receipts   1,097   27   80   5,455   27 9   5,76   4,818   48   4,77     Commental Commence   1,097   29   80   5,455   27 9   5,76   4,818   48   4,77     Commental Commence   1,097   29   80   5,455   29   5,76   4,818   48   4,77     Commental Commence   1,097   29   80   5,455   29   5,76   2,7637   2,763     Commental Commental Commence   1,097   29,650   29,650   29,650   27,637   27,633     Commental Com |  |                  |            |         |         |             |         |         |               |         |
| Total-Department of Commerce   1,097   292   804   5,455   279   5,76   4,818   46   4,77  |  |                  |            |         |         |             |         |         |               |         |
| Department of Defense-Military Programs:   Separation of the Airry   6,276   6,276   29,650   29,650   27,637   27,637   27,637   27,637   29,650   27,637   27,637   24,015 | · ·  |                  |            |         |         |             |         |         |               |         |
| Military Personnel:  | ·  |                  |            |         | -,,,,,  |             | -,      | -,,,,,  |               | -,      |
| Department of the Narry  |  |                  |            |         |         |             |         |         |               |         |
| Department of the Nary   |  | 6.276            | ·          | 6.276   | 29.650  |             | 29.650  | 27.637  |               | 27,637  |
| Defense Agencies   1,874   19,874   10,612   10,612   10,611   10,612   1 |  |                  |            |         |         |             |         |         |               | 24,01   |
| Total-Military Personnel   14,461   14,461   92,422   92,422   80,479   8 |  |                  |            |         |         |             | 40.400  |         |               | 18,21   |
| Department of the Army   | Defense Agencies                                   |                  |            |         | 19,874  |             | 19,874  | 10,612  |               | 10,612  |
| Department of the Army   | TotalMilitary Personnel                            | 14,461           |            | 14,461  | 92,422  |             | 92,422  | 80,479  |               | 80,479  |
| Department of the Navy   | Operation and Maintenance:                         |                  |            |         |         |             |         |         |               |         |
| Department of the Air Force  | Department of the Army                             | 5,879            |            | 5,879   | 29,551  |             | 29,551  | 27,454  |               | 27,45   |
| Defense Agencies   7,016   7,016   37,333   37,333   35,382   4 35,37     Total - Operation and Maintenance   24,891   22,891   127,821   127,821   119,424   4 119,42     International Reconstruction and Other Assistance:  | Department of the Navy                             | 6,326            |            | 6,326   | 31,049  |             | 31,049  | 28,979  |               | 28,97   |
| Total  | Department of the Air Force                        | 5,670            |            | 5,670   | 29,888  |             | 29,888  | 27,610  |               | 27,610  |
| Department of the Army   2   |  |                  |            |         |         |             |         |         |               | ,-      |
| Department of the Army   2   | TotalOperation and Maintenance                     | 24,891           |            | 24,891  | 127,821 |             | 127,821 | 119,424 | 4             | 119,42  |
| Procurement:   Department of the Army  | International Reconstruction and Other Assistance: |                  |            |         |         |             |         |         |               |         |
| Department of the Army   | Department of the Army                             | 2                |            | 2       | 2       |             | 2       |         |               |         |
| Department of the Navy   | Procurement:                                       |                  |            |         |         |             |         |         |               |         |
| Department of the Air Force  | ·  |                  |            |         |         |             |         |         |               | 10,04   |
| Defense Agencies         725         725         3,655         3,655         3,010         3,010           TotalProcurement         10,996         10,996         64,251         64,251         56,038         56,038           Research, Development, Test, and Evaluation:         Pepartment of the Army         1,495         1,495         7,456         7,456         4,756         4,755           Department of the Army         1,495         1,973         10,043         10,043         8,228         8,228         8,222         20,199  |  |                  |            |         |         |             |         |         |               |         |
| TotalProcurement         10,996         10,996         64,251         64,251         56,038         56,038           Research, Development, Test, and Evaluation:         Department of the Army         1,495         1,495         7,456         7,456         4,756         4,756           Department of the Nary         1,973         1,973         10,043         10,043         8,228         8,229           Department of the Air Force         4,457         4,457         22,526         22,526         20,199         20,199           Defense Agencies         2,446         2,446         13,323         13,323         11,505         11,505           TotalResearch, Development, Test, and Evaluation         10,372         10,372         53,349         53,349         44,688         44,688           Military Construction:         Department of the Army         140         140         867         867         768         76         76           Department of the Navy         291         291         1,707         1,707         1,493         1,49           Department of the Air Force         240         240         1,308         1,308         929         92           Defense Agencies         206         206         1,140  |  |                  |            |         |         |             | 0.055   |         |               | 0.04    |
| Research, Development, Test, and Evaluation:   Department of the Army  |  |                  |            |         |         |             |         |         |               |         |
| Department of the Army   1,495   1,495   7,456   7,456   4,756   4,252   4,252   4,199   4,688   4,6 |  | 10,996           |            | 10,996  | 04,251  |             | 04,231  | 56,036  |               | 30,030  |
| Department of the Navy   1,973   1,973   10,043   10,043   8,228   8,222   |  | 1 405            |            | 1 105   | 7 450   |             | 7 450   | 4.750   |               | 4.75    |
| Department of the Air Force         4,457         4,457         22,526         20,199  |  |                  |            |         |         |             | 10.010  |         |               |         |
| Defense Agencies         2,446         2,446         13,323         13,323         11,505         11,505           TotalResearch, Development, Test, and Evaluation         10,372         10,372         53,349         44,688         44,688           Military Construction:         Department of the Army         140         140         867         867         768         76           Department of the Navy         291         291         1,707         1,707         1,493         1,49           Department of the Air Force         240         240         1,308         929         92           Defense Agencies         206         206         1,140         1,140         1,033         1,03           TotalMilitary Construction         876         876         5,022         5,022         4,223         4,22           Family Housing:         Department of the Army         38         38         208         208         171         17           Department of the Navy         30         30         139         139         163         16           Department of the Air Force         32         32         162         162         179         17  | · ·  |                  |            |         |         |             |         |         |               |         |
| TotalResearch, Development, Test, and Evaluation         10,372         10,372         53,349         44,688         44,688           Military Construction:         Department of the Army         140         140         867         867         768         76           Department of the Navy         291         291         1,707         1,707         1,493         1,49           Department of the Air Force         240         240         1,308         929         92           Defense Agencies         206         206         1,140         1,140         1,033         1,03           TotalMilitary Construction         876         876         5,022         5,022         4,223         4,22           Family Housing:           Department of the Army         38         38         208         208         171         17           Department of the Navy         30         30         139         139         163         16           Department of the Air Force         32         32         162         162         179         17   | •  |                  |            |         |         |             | 40.000  |         |               |         |
| Military Construction:           Department of the Army         140         140         867         867         768         76           Department of the Navy         291         291         1,707         1,707         1,493         1,49           Department of the Air Force         240         240         1,308         929         92           Defense Agencies         206         206         1,140         1,140         1,033         1,03           TotalMilitary Construction         876         876         5,022         5,022         4,223         4,22           Family Housing:           Department of the Army         38         38         208         208         171         17           Department of the Navy         30         30         139         139         163         16           Department of the Air Force         32         32         162         162         179         17   |  |                  |            |         |         |             |         |         |               |         |
| Department of the Army         140         140         867         867         768         76           Department of the Navy         291         291         1,707         1,707         1,493         1,49           Department of the Air Force         240         240         1,308         1,308         929         92           Defense Agencies         206         206         1,140         1,140         1,033         1,03           TotalMilitary Construction         876         876         5,022         5,022         4,223         4,22           Family Housing:           Department of the Army         38         38         208         208         171         17           Department of the Navy         30         30         139         139         163         16           Department of the Air Force         32         32         162         162         179         17  |  |                  |            | -,-     | ,-      |             |         | ,       |               | ,       |
| Department of the Navy         291   |  | 140              | )          | 140     | 867     |             | 867     | 768     |               | 768     |
| Department of the Air Force         240         240         1,308         929         92           Defense Agencies         206         206         1,140         1,140         1,033         1,03           TotalMilitary Construction         876         876         5,022         5,022         4,223         4,22           Family Housing:         Department of the Army         38         38         208         208         171         17           Department of the Navy         30         30         139         139         163         16           Department of the Air Force         32         32         162         162         179         17  |  |                  |            |         |         |             |         |         |               | 1,493   |
| Defense Agencies         206         206         1,140         1,140         1,033         1,033           TotalMilitary Construction         876         876         5,022         5,022         4,223         4,222           Family Housing:           Department of the Army         38         38         208         208         171         17           Department of the Navy         30         30         139         139         163         16           Department of the Air Force         32         32         162         162         179         17   |  |                  |            |         |         |             | 4 000   |         |               | 00/     |
| TotalMilitary Construction         876         876         5,022         5,022         4,223         4,222           Family Housing:           Department of the Army         38         38         208         208         171         17           Department of the Navy         30         30         139         139         163         16           Department of the Air Force         32         32         162         162         179         17  |  |                  |            |         |         |             |         |         |               | 1,033   |
| Family Housing:       Department of the Army     38      38     208      208     171      17       Department of the Navy     30      30     139      139     163      16       Department of the Air Force     32      32     162      162     179      17  |  |                  |            |         |         |             | F 000   |         |               |         |
| Department of the Army     38      38     208      208     171      17       Department of the Navy     30      30     139      139     163      16       Department of the Air Force     32      32     162      162     179      17  |  |                  |            |         |         |             |         |         |               |         |
| Department of the Navy     30      30     139      139     163      16       Department of the Air Force     32      32     162      162     179      17   | , ,  | 38               |            | 38      | 208     |             | 208     | 171     |               | 17      |
| ·  |  |                  |            | 30      | 139     |             | 400     | 163     |               | 40      |
| Defense Agencies 7 7 21 21 17 1  | Department of the Air Force                        | 32               |            | 32      | 162     |             | 162     | 179     |               | 179     |
|  | Defense Agencies                                   | 7                |            | 7       | 21      |             | 21      | 17      |               | 17      |

Table 5. Outlays of the U.S. Government, February 2024 and Other Periods - Continued [\$ millions]

|   |                  | [\$ millio             | ns]          |                  |                        |                 |   |                        |               |
|---|------------------|------------------------|--------------|------------------|------------------------|-----------------|---|------------------------|---------------|
|   |                  | This Month             |              | Curren           | Fiscal Year            | to Date         | Prior F                                 | iscal Year to          | Date          |
| Classification  | Gross<br>Outlays | Applicable<br>Receipts | Outlays      | Gross<br>Outlays | Applicable<br>Receipts | Outlays         | Gross<br>Outlays                        | Applicable<br>Receipts | Outlays       |
| Department of DefenseMilitary Programs: - Continued   |                  |                        |              |                  |                        |                 |   |                        |               |
| Department of the Navy  | 3                | 3                      | 3            | 7                |                        | 7               | 12                                      |                        | 12            |
| Defense Agencies:   |                  |                        |              |                  |                        |                 |   |                        |               |
| Working Capital Fund  | -218             | 3                      | -218         | 1,393            | 3                      | 1,393           | 1,555                                   |                        | 1,55          |
| Other   | -45              | 5                      | -45          | 24               |                        | 24              | 17                                      |                        | 1             |
| Trust Funds:  |                  |                        |              |                  |                        |                 |   |                        |               |
| Department of the Army  | 1                | 1                      | 1            | 8                | 3                      | 8               | 7                                       |                        | ,             |
| Department of the Navy  | 2                |                        | 2            |                  |                        | 8               | 12                                      |                        | 1:            |
| Department of the Air Force   | (**)             | )                      | (**)         | 2                | 2                      | 2               |   |                        |               |
| Defense Agencies  | 43               | 3                      | 43           | 167              | ·                      | 167             | 152                                     |                        | 15            |
| Proprietary Receipts from the Public:   |                  |                        |              |                  |                        |                 |   |                        |               |
| Department of the Army  | ••••             |                        |              |                  |                        | -88             |   |                        | -5            |
| Department of the Navy  | ••••             |                        |              |                  |                        | -122            |   | 49                     | -4            |
| Department of the Air Force   | ••••             |                        |              |                  |                        | -74             |   |                        | -5            |
| Defense Agencies  |                  | . 23                   | -23          |                  | . 546                  | -546            |   | 251                    | -25           |
| Intrabudgetary Transactions:  | -4               | 1                      | 1            | -66              | •                      | 66              | -21                                     |                        | -2            |
| Department of the Army Department of the Navy   | -4               |                        | -4<br>-2     |                  |                        | -66<br>-17      | -36                                     |                        | -2            |
| Department of the Navy  Department of the Air Force   | -2               |                        | -2           | -17              |                        | -17             | 237                                     |                        | 23            |
| Defense Agencies  | -28              |                        | -28          | 11               |                        | 11              | -24                                     |                        | -2            |
| Offsetting Governmental Receipts:   | -20              | 3                      | -20          | 11               |                        | 11              | -24                                     |                        | -2            |
| Department of the Army  |                  | . (**)                 | (**)         |                  | . (**)                 | (**)            |   | 1                      | -             |
| Defense Agencies  |                  |                        |              |                  |                        |                 |   | 1                      | -             |
| TotalDepartment of DefenseMilitary Programs   | 61,454           |                        |              | 344,944          | :                      | 344,113         | 307,296                                 |                        |               |
|   | 61,454           | 120                    | 61,333       | 344,944          | 031                    | 344,113         | 307,290                                 | 422                    | 300,07        |
| Department of Education:  |                  |                        |              |                  |                        |                 |   |                        |               |
| Office of Elementary and Secondary Education:   | 1 200            |                        | 1 200        | 7 470            | •                      | 7 470           | 7 500                                   |                        | 7.50          |
| Accelerating Achievement and Ensuring Equity  | 1,390            | -                      | 1,390        | 7,473            |                        | 7,473           | 7,592                                   |                        | 7,59          |
| Impact Aid  | 125              |                        | 125          | 934              |                        | 934             | 642                                     |                        | 64            |
| Education Improvement Programs Other  | 479<br>4,588     | ,                      | 479<br>4,588 | 2,485<br>25,437  |                        | 2,485<br>25,437 | 2,356<br>28,526                         |                        | 2,35<br>28,52 |
| TotalOffice of Elementary and Secondary Education   | 6,582            |                        | 6,582        | 36,330           |                        | 36,330          | 39,117                                  |                        | 39,11         |
|   |                  |                        | 0.5          | •                |                        |                 |   | -                      |               |
| Office of Innovation and Improvement  | 65               |                        |              | 490              |                        | 490             | 408                                     |                        | 40            |
| Office of English Language Acquisition Office of Special Education and Rehabilitative Services: | 61               |                        | 61           | 354              |                        | 354             | 347                                     |                        | 34            |
| Special Education  Special Education  | 1,333            | 2                      | 1,333        | 6,989            | 1                      | 6,989           | 6,259                                   |                        | 6,25          |
| Rehabilitation Services and Disability Research   | 380              |                        | 000          | 1,678            |                        | 1,678           | 1,405                                   |                        | 1,40          |
| Special Institutions for Persons with Disabilities  | 20               |                        | 20           |                  |                        | 124             | 120                                     |                        | 1,40          |
| Office of Vocational and Adult Education  | 168              |                        | 168          | 934              |                        | 934             | 814                                     |                        | 81            |
| Office of Postsecondary Education:  |                  |                        |              |                  |                        |                 | • |                        |               |
| Higher Education  | 253              | 2                      | 253          | 1,226            | <u> </u>               | 1,226           | 1,133                                   |                        | 1,13          |
| Other   | (**)             |                        | /**\         | 86               |                        | 85              | 143                                     |                        | 1,13          |
| TotalOffice of Postsecondary Education  | 253              |                        | 253          |                  |                        | 1,312           | 1,277                                   |                        | 1,27          |
| Office of Federal Student Aid:  |                  |                        | 200          | 1,012            | . ( )                  | 1,012           | 1,211                                   |                        | 1,21          |
| Student Financial Assistance  | 1 000            | )                      | 4 000        | 15 100           | •                      | 15 100          | 12 120                                  |                        | 13,43         |
| Student Aid Administration  | 4,882<br>121     | 1                      | 404          | 15,488<br>847    |                        | 15,488<br>847   | 13,439<br>823                           |                        |               |
| Federal Direct Student Loans  |                  |                        |              | 6,595            |                        | 6,595           | 23,223                                  |                        | 00.00         |
| Federal Family Education Loans  | -2               | ,                      | <br>-2       |                  |                        | -11             | 23,223                                  |                        | 23,22         |
| Other   | (**)             |                        | (**)         | 18               |                        |                 |   |                        |               |
| TotalOffice of Federal Student Aid  | 5,001            | ·                      | . ,          | 22,937           |                        |                 | 37,512                                  |                        |               |
| Institute of Education Sciences   |                  |                        | 00           |                  |                        | 299             |   |                        |               |
| Departmental Management   | 62<br>53         |                        | 62<br>53     |                  |                        | 299             | 266<br>275                              |                        | 07            |
| Other   | 1                |                        |              | 15               |                        | 15              |   |                        |               |
| Proprietary Receipts from the Public  |                  | 000                    |              |                  | 074                    | -674            |   |                        |               |
| Intrabudgetary Transactions   |                  |                        | 4            | -56              |                        | -56             | 9                                       |                        | -1,7-         |
|   |                  |                        |              |                  |                        |                 |   |                        |               |
| TotalDepartment of Education  | 13,984           | 288                    | 13,696       | 71,679           | 676                    | 71,003          | 87,831                                  | 1,745                  | 86,08         |
| Department of Energy:   |                  |                        |              |                  |                        |                 |   |                        |               |
| National Nuclear Security Administration:   |                  |                        |              |                  |                        |                 |   |                        |               |
| Naval Reactors  | 142              |                        |              |                  |                        | 733             |   |                        |               |
| Weapons Activities  | 1,320            |                        | 1,320        |                  |                        | 7,218           | 6,792                                   |                        | 6,79          |
| Defense Nuclear Nonproliferation  | 223              |                        |              |                  |                        | 1,075           | 878                                     |                        | 87            |
| Other  Environmental and Other Defence Activities:  | 36               | i                      | 36           | 199              | )                      | 199             | 201                                     |                        | 20            |
| Environmental and Other Defense Activities:   | 55/              | ,                      | FFO          | 2.050            |                        | 2.050           | 0.700                                   |                        | 0.70          |
| Defense Environmental Cleanup   | 550              | )                      | 550          | 2,856            |                        | 2,856           | 2,732                                   |                        | 2,73          |

Table 5. Outlays of the U.S. Government, February 2024 and Other Periods - Continued [\$ millions]

|  |                           | [\$ millio             | ns]                       |                              |                        |                       |                       |                        |                          |
|--|---------------------------|------------------------|---------------------------|------------------------------|------------------------|-----------------------|-----------------------|------------------------|--------------------------|
|  |                           | This Month             |                           | Current                      | t Fiscal Year          | to Date               | Prior F               | iscal Year to          | o Date                   |
| Classification   | Gross<br>Outlays          | Applicable<br>Receipts | Outlays                   | Gross<br>Outlays             | Applicable<br>Receipts | Outlays               | Gross<br>Outlays      | Applicable<br>Receipts | Outlays                  |
| Department of Energy: - Continued  |                           |                        |                           |                              |                        |                       |                       |                        |                          |
| Other Defense Activities   | 85                        |                        | 85                        | 404                          |                        | 404                   | 380                   |                        | 380                      |
| Defense Nuclear Waste Disposal   | (**)                      |                        | (**)                      | (**)                         |                        | (**)                  | (**)                  |                        | (**                      |
| Energy Programs:   |                           |                        |                           |                              |                        |                       |                       |                        |                          |
| Science  | 610                       |                        | 610                       | 3,348                        |                        | 3,348                 | 3,151                 |                        | 3,15                     |
| Energy Supply  | 186                       |                        | 186                       | 988                          |                        | 988                   | 952                   |                        | 95                       |
| Energy Efficiency and Renewable Energy Fossil Energy Research and Development                            | 283<br>75                 |                        | 283<br>75                 | 1,403<br>343                 |                        | 1,403<br>343          | 1,041<br>308          |                        | 1,04                     |
| Uranium Enrichment Decontamination and Decommissioning   | 73                        |                        | 73                        | 340                          | ·                      | 343                   | 300                   |                        | 30                       |
| Fund   | 57                        |                        | 57                        | 337                          | ,                      | 337                   | 353                   |                        | 35                       |
| Advanced Technology Vehicles Manufacturing Loan Program  | 1                         |                        | 1                         | 50                           | )                      | 50                    | 37                    |                        | _                        |
| Title 17 Innovative Technology Loan Guarantee Program  | 8                         |                        | 8                         | 36                           | ····                   | 36                    | 16                    |                        | 1                        |
| Other  | 221                       | 18                     | 203                       | 1,166                        | 157                    | 1,009                 | -5,304                | 62                     | -5,36                    |
| TotalEnergy Programs   | 1,441                     | 18                     | 1,423                     | 7,671                        | 157                    | 7,514                 | 555                   | 62                     | 49                       |
| Power Marketing Administration   | 751                       | 416                    | 335                       | 2,771                        | 1,890                  | 881                   | 2,241                 | 2,041                  | 20                       |
| Departmental Administration  | 37                        |                        | 37                        | 224                          |                        | 224                   | 203                   |                        | 203                      |
| Proprietary Receipts from the Public   |                           |                        | -101                      |                              |                        | -483                  |                       |                        |                          |
| Intrabudgetary Transactions  | -178                      |                        | -178                      | -740                         | )                      | -740                  | -688                  |                        | -68                      |
| TotalDepartment of Energy  | 4,407                     | 535                    | 3,872                     | 22,411                       | 2,530                  | 19,880                | 13,871                | 2,423                  | 11,44                    |
| Department of Health and Human Services:   |                           |                        |                           |                              |                        |                       |                       |                        |                          |
| Food and Drug Administration   | 518                       |                        | 517                       | 1,256                        |                        | 1,253                 | 425                   |                        |                          |
| Health Resources and Services Administration   | 1,121                     |                        |                           | 5,926                        |                        | 5,926                 | 6,592                 |                        |                          |
| Indian Health Service  | 261                       |                        | 261                       | 5,338                        |                        | 5,338                 | 4,595                 |                        |                          |
| Centers for Disease Control and Prevention   | 983                       |                        | 983                       | 4,777                        |                        | 4,777                 | 4,813                 |                        | 4,813                    |
| National Institutes of Health Substance Abuse and Mental Health Services Administration                  | 3,676<br>719              |                        | 3,676<br>719              | 18,778<br>3,725              |                        | 18,778<br>3,725       | 18,517<br>3,138       |                        | 18,517<br>3,138          |
| Agency for Healthcare Research and Quality   | 25                        |                        |                           | 146                          |                        | 146                   | 128                   |                        | 128                      |
|  |                           |                        |                           | 170                          | ,                      | 170                   | 120                   |                        | 120                      |
| Centers for Medicare and Medicaid Services: Grants to States for Medicaid                                | 53,691                    |                        | 53,691                    | 248,006                      | <b>.</b>               | 248,006               | 245,325               |                        | 245,32                   |
| Payments to Health Care Trust Funds  | 37,921                    |                        | 07.004                    | 199,078                      |                        | 199,078               | 194,125               |                        | 40440                    |
| Children's Health Insurance Fund   | 1,845                     |                        | 4.045                     | 7,525                        |                        | 7,525                 | 6,671                 |                        | 0.07                     |
| State Grants and Demonstrations  | 49                        |                        | 49                        | 217                          |                        | 217                   | 191                   |                        | 40                       |
| Federal Hospital Insurance Trust Fund:   |                           |                        |                           |                              |                        |                       |                       |                        |                          |
| Benefit Payments   | 34,117                    |                        | 34,117                    | 158,045                      | j                      | 158,045               | 146,519               |                        | 146,51                   |
| Administrative Expenses  | 395                       |                        | 395                       | 1,619                        |                        | 1,619                 | 1,569                 |                        | 1,569                    |
| TotalFederal Hospital Insurance Trust Fund   | 34,512                    |                        | 34,512                    | 159,664                      |                        | 159,664               | 148,088               |                        | 148,088                  |
| Health Care Fraud and Abuse Control  | 281                       |                        | 281                       | 1,019                        | )                      | 1,019                 | 794                   |                        | 794                      |
| Federal Supplementary Medical Insurance Trust Fund:  |                           |                        |                           |                              |                        |                       |                       |                        |                          |
| Benefit Payments   | 40,889                    |                        | 40,889                    | 190,845                      | j                      | 190,845               | 172,560               |                        | 172,560                  |
| Administrative Expenses  | 470                       |                        | 470                       | 1,891                        |                        | 1,891                 | 1,722                 |                        | 1,722                    |
| Medicare Prescription Drugs:   |                           |                        |                           |                              |                        |                       |                       |                        |                          |
| Benefit Payments   | 11,342                    |                        | 11,342                    | 41,292                       | 2                      | 41,292                | 41,661                |                        | 41,66                    |
| TotalFederal Supplementary Medical Insurance Trust   |                           |                        |                           |                              |                        |                       |                       |                        |                          |
| Fund   | 52,701                    |                        |                           | 234,028                      | -                      | 234,028               | 215,943               |                        | 215,943                  |
| Other  | -45                       |                        | -45                       | 6,623                        | 3                      | 6,623                 | 6,071                 |                        | 6,07                     |
| TotalCenters for Medicare and Medicaid Services  | 180,956                   |                        | 180,956                   | 856,160                      |                        | 856,160               | 817,208               |                        | 817,208                  |
| Administration for Children and Families:  |                           |                        |                           |                              |                        |                       |                       |                        |                          |
| Temporary Assistance for Needy Families  | 1,575                     |                        |                           | 7,539                        |                        | 7,539                 | 6,796                 |                        | 6,796                    |
| Contingency Fund   | 82                        |                        | 82                        | 128                          | 3                      | 128                   | 132                   |                        | 13:                      |
| Payments to States for Child Support Enforcement and   |                           |                        |                           |                              |                        |                       |                       |                        |                          |
| Family Support Programs  | 374                       |                        | 374                       | 1,878                        |                        | 1,878                 | 1,581                 |                        | 1,58                     |
| Low Income Home Energy Assistance  | 628                       |                        | 628                       | 2,523                        |                        | 2,523                 | 2,773                 |                        | 2,773                    |
| Refugee and Entrant Assistance Child Care Entitlement to States  | 519<br>255                |                        | 519<br>255                | 2,679<br>1,370               |                        | 2,679<br>1,370        | 2,981                 |                        |                          |
| Payments to States for the Child Care and Development  | 255                       |                        | 200                       | 1,370                        |                        | 1,370                 | 1,280                 |                        | 1,280                    |
| Block Grant  |                           |                        | 1,167                     | 6,315                        | j                      | 6,315                 | 9,010                 |                        | 9,010                    |
|  | 1 167                     |                        |                           |                              |                        | 0,010                 | 0,010                 |                        |                          |
| Social Services Block Grant  | 1,167<br>134              |                        | 134                       | 660                          | ),                     | 660                   | 669                   |                        | 66                       |
| Social Services Block Grant Children and Families Services Programs                                      |                           |                        | 134                       |                              |                        | 660<br>6,058          | 669<br>5,955          |                        |                          |
|  | 134                       |                        | 134                       | 660                          |                        |                       |                       |                        |                          |
| Children and Families Services Programs  | 134                       |                        | 134                       | 660                          |                        |                       |                       |                        | 5,95                     |
| Children and Families Services Programs Payments to States for Foster Care and Adoption Assistance Other | 134<br>1,205<br>787<br>32 |                        | 134<br>1,205<br>787<br>32 | 660<br>6,058<br>4,006<br>226 | 3<br>3<br>5            | 6,058<br>4,006<br>226 | 5,955<br>3,964<br>230 |                        | 3,96 <sub>4</sub><br>230 |
| Children and Families Services Programs Payments to States for Foster Care and Adoption Assistance       | 134<br>1,205<br>787       |                        | 134<br>1,205<br>787       | 660<br>6,058<br>4,006        | 3<br>3<br>5            | 6,058<br>4,006        | 5,955<br>3,964        |                        | 5,958<br>3,964<br>230    |

Table 5. Outlays of the U.S. Government, February 2024 and Other Periods - Continued [\$ millions]

|   |                  | [\$ millio             | ns]           |                  |                        |               |                  |                        |                                       |
|---|------------------|------------------------|---------------|------------------|------------------------|---------------|------------------|------------------------|---------------------------------------|
|   |                  | This Month             |               | Current          | Fiscal Year            | to Date       | Prior I          | Fiscal Year to         | o Date                                |
| Classification  | Gross<br>Outlays | Applicable<br>Receipts | Outlays       | Gross<br>Outlays | Applicable<br>Receipts | Outlays       | Gross<br>Outlays | Applicable<br>Receipts | Outlays                               |
| Department of Health and Human Services: - Continued                              | •                |                        |               |                  |                        |               |                  |                        |                                       |
| Departmental Management   | 1,116            |                        | 1,116         | 6,558            |                        | 6,558         | 20,495           |                        |                                       |
| Other   | 142              |                        | 142           | 556              |                        | 556           | 543              |                        | 543                                   |
| Proprietary Receipts from the Public  |                  | . 14,154               | -14,154       |                  | 70,857                 | -70,857       |                  | 75,396                 | -75,396                               |
| Intrabudgetary Transactions:  Payments for Health Insurance for the Aged:         |                  |                        |               |                  |                        |               |                  |                        |                                       |
| Federal Supplementary Medical Insurance Trust Fund                                | -37,920          |                        | -37,920       | -190,904         |                        | -190,904      | -187,161         |                        | -187,16                               |
| Payments for Tax and Other Credits: Federal Hospital Insurance Trust Fund         | -5               |                        | -5            | ·                |                        | -8,179        | -6,964           |                        | -6,964                                |
| Other   | -213             |                        | -213          |                  |                        | -731          | -1,174           |                        | -1,174                                |
| TotalDepartment of Health and Human Services                                      | 158,373          |                        | 144,219       | 737,950          |                        | 667,090       | 717,690          |                        | 642,29                                |
| Department of Homeland Security:  | 100,010          | 14,104                 | 177,210       | 707,000          |                        | 001,000       | 711,000          |                        | 012,20                                |
| Departmental Management and Operations  | 190              | )                      | 190           | 1,000            |                        | 1,000         | 910              |                        | 910                                   |
| Citizenship and Immigration Services  | 424              |                        | 424           | 2,313            |                        | 2,313         | 2,062            |                        | 2,062                                 |
| United States Secret Service  | 234              |                        | 234           | 1,241            |                        | 1,241         | 1,130            |                        | 1,130                                 |
| Transportation Security Administration  | 774              |                        | 774           | 4,088            |                        | 4,088         | 3,171            |                        | 3,17                                  |
| Immigration and Customs Enforcement   | 749              |                        | 749           | 4,012            |                        | 4,012         | 3,829            |                        | 3,829                                 |
| U.S. Customs and Border Protection  | 1,682            | . 4                    | 1,678         | 9,062            | 18                     | 9,044         | 7,994            | 15                     | 7,978                                 |
| United States Coast Guard   | 910              |                        | 910           | 5,118            |                        | 5,118         | 3,910            |                        | 3,910                                 |
| National Protection and Programs Directorate                                      | 223              |                        | 223           | 1,211            |                        | 1,211         | 1,060            |                        | 1,060                                 |
| Federal Emergency Management Agency:  |                  |                        |               |                  |                        |               |                  |                        |                                       |
| Disaster Relief   | 3,153            |                        | 3,153         | 12,927           |                        | 12,927        | 13,068           |                        | 13,068                                |
| National Flood Insurance Fund   | 98               |                        | -37           | 634              |                        | 58            | 3,526            |                        | · · · · · · · · · · · · · · · · · · · |
| Other   | 219              |                        | 219           | 977              |                        | 977           | 540              |                        | 540                                   |
| TotalFederal Emergency Management Agency  | 3,469            | 135                    | 3,334         | 14,537           | 575                    | 13,962        | 17,133           |                        |                                       |
| Science and Technology  | 67               |                        | 67            | 364              |                        |               | 319              |                        |                                       |
| Domestic Nuclear Detection Office   | 30               |                        | 30            |                  |                        | 162           |                  |                        | 170                                   |
| Other   | 47               | 0.4                    | 47            | 293              | =0.4                   | 293           | 221              |                        |                                       |
| Proprietary Receipts from the Public  |                  |                        | -24           |                  |                        | -501          |                  |                        |                                       |
| Intrabudgetary Transactions Offsetting Governmental Receipts                      | -25              | 4 =00                  | -25<br>-1,539 | -28              |                        | -28<br>-6,497 | 945              |                        | 945<br>-5,566                         |
| i i   | 0 772            |                        |               | 43,373           |                        | 35,781        | 42,854           |                        | 36,588                                |
| TotalDepartment of Homeland Security  | 8,773            | 1,702                  | 7,070         | 43,373           | 7,392                  | 33,761        | 42,034           | 0,207                  | 30,300                                |
| Department of Housing and Urban Development:  Public and Indian Housing Programs: |                  |                        |               |                  |                        |               |                  |                        |                                       |
| Tenant Based Rental Assistance  | 2,746            |                        | 2,746         | 13,459           |                        | 13,459        | 11,646           |                        | 11,646                                |
| Housing Certificate Fund  | (**)             |                        | (**)          | 15,459           |                        |               | 11,040           |                        | 11,040                                |
| Public Housing Capital Fund   | 41               |                        | 41            | 343              |                        | 343           | •                |                        | 456                                   |
| Public Housing Operating Fund   | 632              |                        | 632           |                  |                        | 2,962         | 2,955            |                        | 2,955                                 |
| Revitalization of Severely Distressed Public Housing (Hope VI)                    |                  |                        |               | 1                |                        | 1             | 1                |                        |                                       |
| Native American Housing Block Grant   | 61               |                        | 61            | 386              |                        | 386           | 336              |                        | 336                                   |
| Other   | 24               |                        | 24            | 121              |                        | 121           | 81               |                        | 8                                     |
| TotalPublic and Indian Housing Programs   | 3,504            |                        | 3,504         | 17,327           |                        | 17,327        | 15,476           |                        | 15,476                                |
| Community Planning and Development:   | _                |                        |               |                  |                        |               |                  |                        |                                       |
| Housing Opportunities for Persons with AIDS                                       | 35               | i                      | 35            | 182              | ·                      | 182           | 127              |                        | 127                                   |
| Community Development Fund  | 682              | ·                      | 682           | 3,583            |                        | 3,583         | 3,281            |                        | 3,28                                  |
| Home Investment Partnership Program   | 107              |                        | 107           | 535              |                        | 535           | 371              |                        | 37′                                   |
| Neighborhood Stabilization Program  | (**)             |                        | (**)          | 1                |                        | 1             | 2                |                        | 2                                     |
| Homeless Assistance Grants  | 290              |                        | 290           |                  |                        | 1,382         | 1,421            |                        |                                       |
| Other   | 40               |                        | 40            | 188              |                        | 188           | 127              |                        |                                       |
| TotalCommunity Planning and Development   | 1,153            |                        | 1,153         | 5,872            |                        | 5,872         | 5,328            |                        | 5,328                                 |
| Housing Programs:   |                  |                        |               |                  |                        |               |                  |                        |                                       |
| Credit Accounts:  |                  |                        |               |                  |                        |               |                  |                        |                                       |
| FHA-Mutual Mortgage Insurance Fund, Program Account                               | 10               |                        | 10            |                  |                        | 55            |                  |                        |                                       |
| FHA-Mutual Mortgage Insurance Capital Reserve Account                             | -569             |                        | -569          | -3,422           |                        | -3,422        | -3,692           |                        | -3,692                                |
| FHA-Mutual Mortgage and Cooperative Housing Insurance                             | (**)             | /**\                   | /**\          | 1                | 2                      | 1             | 1                | 6                      | i                                     |
| Fund, Liquidating Account FHA-General and Special Risk Fund, Liquidating Account  | (**)             |                        | (**)<br>-6    | 1<br>26          |                        |               | 1<br>28          |                        |                                       |
| Housing for the Elderly or Handicapped Fund,                                      | 4                | 10                     | -0            | 20               | 40                     | -20           | 20               | 38                     | -30                                   |
| Liquidating Account   | (**)             | 6                      | -5            | 1                | 32                     | -31           | 1                | 48                     | -47                                   |
| HUD Project-Based Rental Assistance   | 1,290            |                        | 1,290         |                  |                        | 6,289         | 5,930            |                        | F 00/                                 |
| Housing for the Elderly   | 73               |                        | 73            |                  |                        | 382           |                  |                        | 004                                   |
| Housing for Persons with Disabilities   | 19               |                        | 19            |                  |                        |               |                  |                        | 0.                                    |
| Other Assisted Housing Programs   | 3                |                        | 3             |                  |                        | 15            |                  |                        | 18                                    |
| Other   | 4                |                        | 4             | 25               |                        |               | 24               |                        |                                       |
| TotalHousing Programs   | 836              |                        | 820           | 3,468            |                        |               | 2,853            | 124                    |                                       |
| Other   | 4                | (**)                   | 4             | 25               | 7                      | 18            | 24               | 12                     |                                       |

Table 5. Outlays of the U.S. Government, February 2024 and Other Periods - Continued [\$ millions]

|  |                  | [\$ millio             | ns]       |                  |                        |            |                  |                        |            |
|--|------------------|------------------------|-----------|------------------|------------------------|------------|------------------|------------------------|------------|
|  |                  | This Month             |           | Curren           | Fiscal Year            | to Date    | Prior            | Fiscal Year to         | Date Date  |
| Classification   | Gross<br>Outlays | Applicable<br>Receipts | Outlays   | Gross<br>Outlays | Applicable<br>Receipts | Outlays    | Gross<br>Outlays | Applicable<br>Receipts | Outlays    |
| Department of Housing and Urban Development: - Continued                               |                  |                        |           |                  |                        |            |                  |                        |            |
| Government National Mortgage Association:  |                  |                        |           |                  |                        |            |                  |                        |            |
| Guarantees of Mortgage-Backed Securities   | -67              | 7 1                    | -67       | -376             | 3                      | -379       | -208             | 2                      | -210       |
| Management and Administration  | 182              | 2                      | 182       | 940              |                        | 940        | 866              |                        | 866        |
| Other  | 26               | ·                      | 26        | 144              |                        | 144        | 146              |                        | 146        |
| Proprietary Receipts from the Public:  |                  |                        |           |                  |                        |            |                  |                        |            |
| FHA-General and Special Risk Fund  |                  |                        | -11       |                  |                        | -79        |                  |                        | -154       |
| Other  |                  |                        | -197      |                  |                        | -201       |                  |                        |            |
| Intrabudgetary Transactions  | -1               |                        | -1        | -2               |                        | -2         |                  |                        | -3         |
| Offsetting Governmental Receipts   | ••••             |                        | -1        |                  |                        | -6         |                  |                        |            |
| TotalDepartment of Housing and Urban Development                                       | 5,632            | 2 227                  | 5,406     | 27,373           | 374                    | 26,999     | 24,458           | 641                    | 23,817     |
| Department of the Interior:  |                  |                        |           |                  |                        |            |                  |                        |            |
| Land and Minerals Management:  |                  |                        |           |                  |                        |            |                  |                        |            |
| Bureau of Land Management:   |                  |                        |           |                  |                        |            |                  |                        |            |
| Management of Lands and Resources  | 106              |                        | 106       |                  |                        | 558        |                  |                        | 517        |
| Other  | 23               |                        | 18        |                  |                        | 177        | 186              |                        |            |
| Bureau of Ocean Energy Management Office of Surface Mining Reclamation and Enforcement | 15<br>37         |                        | 15<br>37  | 71<br>574        |                        | 71<br>574  | 64<br>512        |                        | 64<br>512  |
| TotalLand and Minerals Management  | 181              |                        |           |                  |                        | 1,381      | 1,279            |                        |            |
| Water and Science:   | 101              |                        | 170       | 1,702            |                        | 1,001      | 1,273            |                        | 1,247      |
| water and Science: Bureau of Reclamation:  |                  |                        |           |                  |                        |            |                  |                        |            |
| Water and Related Resources  | 202              | 2                      | 202       | 969              | )                      | 969        | 678              |                        | 678        |
| Other  | 39               |                        | 13        |                  |                        | 106        |                  |                        | 131        |
| Central Utah Project   | 5                |                        | 5         |                  |                        | 8          |                  |                        | 8          |
| United States Geological Survey  | 116              |                        | 116       |                  |                        | 655        |                  |                        | 623        |
| TotalWater and Science   | 361              |                        | 336       |                  |                        | 1,738      | 1,551            |                        | 1,440      |
| Fish and Wildlife and Parks:   |                  |                        |           |                  |                        |            |                  |                        |            |
| United States Fish and Wildlife Service  | 278              | 3                      | 278       | 1,554            |                        | 1,554      | 1,475            |                        | 1,475      |
| National Park Service  | 300              | ) (**)                 | 300       | 1,761            | (**)                   | 1,761      | 1,574            |                        | 1,573      |
| TotalFish and Wildlife and Parks   | 579              |                        | 579       | 3,315            | (**)                   | 3,315      | 3,048            | 1                      | 3,048      |
| Indian Affairs:  |                  |                        |           |                  |                        |            |                  |                        |            |
| Bureau of Indian Affairs and Bureau of Indian Education                                | 261              | (**)                   | 261       | 1,344            | . (**)                 | 1,344      | 1,013            | (**)                   | 1,013      |
| TotalIndian Affairs  | 261              |                        | 261       | 1,344            | (**)                   | 1,344      | 1,013            | (**)                   | 1,013      |
| Departmental Offices:  |                  |                        |           |                  |                        |            |                  |                        |            |
| Mineral Leasing and Associated Payments  | 279              |                        | 279       | 1,763            |                        | 1,763      | 2,088            |                        | 2,088      |
| Other  | 25               | 5                      | 25        | 147              | ·                      | 147        | 137              |                        | 137        |
| Insular Affairs  | 31               |                        | 31        | 130              |                        | 130        |                  |                        | 150        |
| Office of the Special Trustee for American Indians                                     | 10               |                        | 10        |                  |                        | 51         | 45               |                        | 45         |
| Department-Wide Programs   | 274              | ··                     | 274       | 1,512            |                        | 1,512      |                  |                        | 1,200      |
| TotalDepartmental Offices  | 619              |                        | 619       |                  |                        | 3,603      | 3,621            |                        | 3,621      |
| Other  | 137              |                        | 137       |                  |                        |            | 836              |                        | 836        |
| Proprietary Receipts from the Public   |                  |                        |           |                  |                        |            |                  |                        |            |
| Intrabudgetary Transactions  | -114             |                        | -114      |                  |                        |            |                  |                        |            |
| TotalDepartment of the Interior  | 2,024            | 763                    | 1,261     | 11,527           | 4,289                  | 7,238      | 10,953           | 4,880                  | 6,073      |
| Department of Justice:   |                  |                        |           |                  |                        |            |                  |                        |            |
| General Administration   | 174              | 1                      | 174       | 843              |                        | 843        | 828              |                        | 828        |
| Legal Activities and U.S. Marshals:  |                  |                        | 201       | 4 =00            |                        | 4 = 0.0    | 4.00             |                        | 4 00       |
| General Legal Activities   | 291              |                        | 291       | 1,580            |                        | 1,580      |                  |                        | 1,235      |
| United States Attorneys United States Marshals Service                                 | 173              |                        | 173       |                  |                        | 925        |                  |                        | 941        |
| Assets Forfeiture Fund   | 152              | ,                      | 152<br>90 |                  |                        | 721<br>610 | 646<br>549       |                        | 646<br>549 |
| Other  | 90<br>245        |                        | 245       |                  |                        | 1,071      | 1,159            |                        | 1,159      |
| Federal Bureau of Investigation  | 865              |                        | 865       |                  |                        | 4 000      |                  |                        | 4.000      |
| Drug Enforcement Administration  | 214              |                        | 214       |                  |                        | 1,221      | 1,169            |                        | 1,169      |
| Bureau of Alcohol, Tobacco, Firearms, and Explosives                                   | 137              |                        | 137       |                  |                        | 688        |                  |                        | 00.4       |
| Federal Prison System  | 740              |                        |           |                  |                        |            | 3,393            |                        |            |
| Office of Justice Programs:  |                  |                        |           |                  |                        | , ,        |                  |                        |            |
| State and Local Law Enforcement Assistance   | 178              | 3                      | 178       | 933              |                        | 933        | 900              |                        | 900        |
| Community Oriented Policing Services   | 34               |                        | 34        | 155              | ·                      | 155        | 131              |                        | 131        |
| Crime Victims Fund   | 190              |                        | 190       | 902              |                        | 902        | 960              |                        | 000        |
| Other  | 121              |                        | 121       | 604              |                        | 604        | 430              |                        | 430        |
| Other  | 51               |                        | 51        | 344              |                        | 344        | 341              |                        | 341        |
| Proprietary Receipts from the Public   |                  |                        | -73       |                  |                        |            |                  |                        |            |
| Intrabudgetary Transactions  | 77               |                        | 77        |                  |                        | -313       |                  |                        | -30        |
| Offsetting Governmental Receipts   |                  |                        | -85       |                  |                        | -347       |                  |                        |            |
| TotalDepartment of Justice   | 3,731            | 208                    | 3,523     | 18,521           | 665                    | 17,856     | 17,577           | 542                    | 17,035     |

Table 5. Outlays of the U.S. Government, February 2024 and Other Periods - Continued [\$ millions]

|   |                  | [\$ millio             | ns]     |                  |                        |         |                  |                        |         |
|---|------------------|------------------------|---------|------------------|------------------------|---------|------------------|------------------------|---------|
|   |                  | This Month             |         | Current          | Fiscal Year            | to Date | Prior I          | Fiscal Year t          | o Date  |
| Classification  | Gross<br>Outlays | Applicable<br>Receipts | Outlays | Gross<br>Outlays | Applicable<br>Receipts | Outlays | Gross<br>Outlays | Applicable<br>Receipts | Outlays |
| Department of Labor:                                    |                  |                        |         |                  |                        |         |                  |                        |         |
| Employment and Training Administration:                 |                  |                        |         |                  |                        |         |                  |                        |         |
| Training and Employment Services                        | 307              |                        | 307     | 1,480            |                        | 1,480   | 1,410            |                        | 1,41    |
| Office of Job Corps                                     | 140              |                        | 140     |                  |                        | 756     | 703              |                        | 70      |
| Community Service Employment for Older Americans        | 34               |                        | 34      |                  |                        | 158     | 148              |                        |         |
| Federal Unemployment Benefits and Allowances            | 10               |                        | 10      | 56               |                        | 56      | 75               |                        | 7       |
| Federal Additional Unemployment Compensation            |                  |                        |         |                  |                        |         |                  |                        |         |
| Program-Recovery Act                                    | -42              |                        | -42     | -231             |                        | -231    | 127              |                        | 12      |
| State Unemployment Insurance and Employment Service     | 40.4             |                        | 40.4    | 50               |                        | 50      | 0.0              |                        |         |
| Operations  | 194              |                        | 194     |                  |                        | -52     | 26               |                        | 2       |
| Payments to the Unemployment Trust Fund                 |                  |                        |         |                  |                        |         | 275              |                        | 27      |
| Program Administration                                  | 8                |                        | 8       | 54               |                        | 54      | 46               | •••••                  | 4       |
| Unemployment Trust Fund:                                |                  |                        |         |                  |                        |         |                  |                        |         |
| Federal-State Unemployment Insurance:                   |                  |                        |         |                  |                        |         |                  |                        |         |
| State Unemployment Benefits                             | 3,411            |                        | 3,411   | 15,332           |                        | 15,332  | 11,680           |                        |         |
| State Administrative Expenses                           | 155              |                        | 155     | ,                |                        | 1,643   | 1,839            |                        | 1,83    |
| Federal Administrative Expenses                         | 50               |                        | 50      |                  |                        | 238     | 231              |                        |         |
| Other   | (**)             |                        | (**)    | 37               |                        | 37      | 78               |                        | 7       |
| TotalUnemployment Trust Fund                            | 3,617            |                        | 3,617   | 17,250           |                        | 17,250  | 13,828           |                        | 13,82   |
| Other   |                  |                        |         | (**)             |                        | (**)    | -9               |                        | -       |
| TotalEmployment and Training Administration             | 4,268            |                        | 4,268   | 19,470           |                        | 19,470  | 16,628           |                        | 16,62   |
| Pension Benefit Guaranty Corporation                    | 614              | 351                    | 262     | 3,423            | 6,185                  | -2,763  | 41,206           | 4,760                  | 36,44   |
| Office of Workers' Compensation Programs:               |                  |                        |         |                  |                        |         |                  |                        |         |
| Special Benefits  | 259              |                        | 259     | 9                |                        | 9       | -906             |                        | -90     |
| Energy Employees Occupational Illness Compensation Fund | 260              |                        | 260     | 1,062            | ·                      | 1,062   | 784              |                        | 78      |
| Special Benefits for Disabled Coal Miners               | 3                |                        | 3       | 17               |                        | 17      | 18               |                        | 1       |
| Black Lung Disability Trust Fund                        | 16               |                        | 16      | 83               |                        | 83      | 78               |                        | 7       |
| Other   | 24               |                        | 24      | 139              |                        | 139     | 141              |                        | 14      |
| Wage and Hour Division                                  | 19               |                        | 19      | 120              |                        | 120     | 122              |                        | 12      |
| Occupational Safety and Health Administration           | 46               |                        | 46      | 263              |                        | 263     | 262              |                        | 26      |
| Mine Safety and Health Administration                   | 30               |                        | 30      | 140              |                        | 140     | 151              |                        | 15      |
| Bureau of Labor Statistics                              | 49               |                        | 49      | 263              |                        | 263     | 233              |                        | 23      |
| Departmental Management                                 | 65               |                        | 65      | 345              |                        | 345     | 350              |                        | 35      |
| Other   | 32               | ·····                  | 32      | 148              |                        | 148     | 141              |                        | 14      |
| Proprietary Receipts from the Public                    |                  | . 1                    | -1      |                  | . 4                    | -4      |                  | . 3                    | -       |
| Intrabudgetary Transactions                             | -56              |                        | -56     | -115             |                        | -115    | -394             |                        | -39     |
| TotalDepartment of Labor                                | 5,630            | 353                    | 5,277   | 25,368           | 6,189                  | 19,179  | 58,814           | 4,763                  | 54,05   |
| Department of State:                                    |                  | :                      |         |                  | :                      |         |                  | ;                      |         |
| Administration of Foreign Affairs:                      |                  |                        |         |                  |                        |         |                  |                        |         |
| Diplomatic and Consular Programs                        | 695              |                        | 695     | 3,706            |                        | 3,706   | 3,899            |                        | 3,89    |
| Educational and Cultural Exchange Programs              | 56               | i                      | 56      | 300              |                        | 300     | 327              |                        | 00      |
| Embassy Security, Construction, and Maintenance         | 256              |                        | 256     |                  |                        | 945     | 810              |                        | 81      |
| Payment to Foreign Service Retirement and Disability    |                  |                        |         |                  |                        |         |                  |                        |         |
| Fund  | 15               |                        | 15      | 69               |                        | 69      | 37               | ·                      | 3       |
| Foreign Service Retirement and Disability Fund          | 100              |                        | 100     | 493              |                        | 493     | 464              |                        | 40      |
| Other   | 616              |                        | 616     | 2,981            |                        | 2,981   | 2,470            |                        | 2,47    |
| TotalAdministration of Foreign Affairs                  | 1,738            |                        | 1,738   | 8,494            |                        | 8,494   | 8,007            |                        | 8,00    |
| International Organizations and Conferences             | 18               |                        | 18      | 1,097            |                        | 1,097   | 1,450            |                        | 1,45    |
| Global Health and Child Survival                        | 981              |                        | 981     | 3,916            |                        | 3,916   | 3,168            |                        | 0.40    |
| Migration and Refugee Assistance                        | 404              |                        | 404     |                  |                        | 1,913   | 1,217            |                        | 4.04    |
| International Narcotics Control and Law Enforcement     | 137              |                        | 137     |                  |                        | 679     | 510              |                        | E4      |
| Andean Counterdrug Programs                             |                  |                        |         | (**)             |                        | (**)    | (**)             |                        | (**     |
| Other   | 84               |                        | 84      |                  |                        | 362     | 319              |                        | 0.4     |
| Proprietary Receipts from the Public                    |                  | 101                    | -491    |                  | 0.400                  | -2,198  |                  |                        |         |
| Intrabudgetary Transactions                             | 110              |                        | 110     |                  |                        | -71     | -125             |                        |         |
| TotalDepartment of State                                | 3,470            |                        | 2,979   |                  |                        | 14,193  | 14,546           |                        |         |
| Department of Transportation:                           | 3,410            | -771                   | _,0.0   | . 5,001          | _,,,,,                 | ,       | . 7,0-70         | _,0-71                 | . 2,30  |
|   | 106              |                        | 106     | 712              |                        | 712     | 720              |                        | 72      |
| Office of the Secretary                                 | 106              |                        | 106     | / 12             |                        | / 12    | 720              |                        |         |
| Federal Aviation Administration:                        |                  |                        |         |                  |                        |         |                  |                        |         |
| Operations  | 272              |                        | 272     | 596              |                        | 596     | 690              |                        | 69      |
| Airport and Airway Trust Fund:                          |                  |                        |         |                  |                        |         |                  |                        |         |
| Grants-In-Aid for Airports                              | 346              |                        | 346     | 1,921            |                        | 1,921   | 2,007            |                        | 2,00    |

Table 5. Outlays of the U.S. Government, February 2024 and Other Periods - Continued [\$ millions]

|   |                  | [\$ millio             | nsj     |                  |                        |         |                  |                        |         |
|---|------------------|------------------------|---------|------------------|------------------------|---------|------------------|------------------------|---------|
|   |                  | This Month             |         | Current          | Fiscal Year            | to Date | Prior I          | iscal Year to          | Date    |
| Classification  | Gross<br>Outlays | Applicable<br>Receipts | Outlays | Gross<br>Outlays | Applicable<br>Receipts | Outlays | Gross<br>Outlays | Applicable<br>Receipts | Outlays |
| Department of Transportation: - Continued                       |                  |                        |         |                  |                        |         |                  |                        |         |
| Facilities and Equipment  | 224              |                        | 224     | 1,197            |                        | 1,197   | 1,208            |                        | 1,208   |
| Research, Engineering, and Development                          | 17               |                        | 17      | 93               |                        | 93      | 74               |                        | 74      |
| Trust Fund Share of FAA Operations                              | 699              |                        | 699     | 4,429            |                        | 4,429   | 4,100            |                        | 4,100   |
| TotalAirport and Airway Trust Fund                              | 1,286            |                        | 1,286   | 7,640            |                        | 7,640   | 7,389            |                        | 7,389   |
| Other   | 450              | 14                     | 436     | 1,296            | 38                     | 1,259   | 1,879            | 22                     | 1,857   |
| TotalFederal Aviation Administration                            | 2,008            | 14                     | 1,994   | 9,533            | 38                     | 9,495   | 9,958            | 22                     | 9,936   |
| Federal Highway Administration:                                 |                  | :                      |         |                  |                        |         |                  |                        |         |
| Highway Trust Fund:   |                  |                        |         |                  |                        |         |                  |                        |         |
| Federal-Aid Highways  | 2,978            |                        | 2,978   | 19,091           |                        | 19,091  | 16,758           |                        | 16,75   |
| Other   | (**)             |                        | (**)    | 1                |                        | 1       | 3                |                        | ;       |
| Other Programs  | 562              |                        | 562     | 2,772            |                        | 2,772   | 2,022            |                        | 2,02    |
| TotalFederal Highway Administration                             | 3,540            |                        | 3,540   | 21,864           |                        | 21,864  | 18,782           |                        | 18,78   |
| Federal Motor Carrier Safety Administration                     | 91               |                        | 91      | 343              |                        | 343     | 325              |                        | 32      |
| National Highway Traffic Safety Administration                  | 96               |                        | 96      | 599              |                        | 599     | 555              |                        | 55      |
| Federal Railroad Administration:                                |                  |                        |         |                  |                        |         |                  |                        |         |
| Capital and Debt Service Grants to the National Railroad        |                  |                        |         |                  |                        |         |                  |                        |         |
| Passenger Corporation   |                  |                        |         | (**)             |                        | (**)    | (**)             |                        | (**     |
| Other   | 521              |                        |         | 1,039            |                        | 1,039   | 1,039            |                        | 1,039   |
| TotalFederal Railroad Administration                            | 521              |                        | 521     | 1,040            |                        | 1,040   | 1,039            |                        | 1,039   |
| Federal Transit Administration:                                 |                  |                        |         |                  |                        |         |                  |                        |         |
| Formula Grants  | (**)             |                        | (**)    | (**)             |                        | (**)    | (**)             |                        | (**     |
| Capital Investment Grants                                       | 221              |                        | 221     | 1,090            |                        | 1,090   | 635              |                        | 63      |
| Transit Formula Grants  | 950              |                        | 950     | 4,212            |                        | 4,212   |                  |                        | 3,576   |
| Other   | 488              |                        | 488     | 2,679            |                        | 2,679   | 4,807            |                        | 4,807   |
| TotalFederal Transit Administration                             | 1,659            |                        | 1,659   | 7,982            |                        | 7,982   | 9,019            | -                      | 9,019   |
| Maritime Administration   | 82               |                        |         | 332              |                        | 329     | 254              |                        |         |
| Other   | 50               | . ,                    |         | 254              |                        |         | 218              |                        |         |
| Proprietary Receipts from the Public                            |                  | . 10                   | -10     |                  | 49                     | -49     |                  | 321                    | -32′    |
| Intrabudgetary Transactions:                                    | 410              |                        |         |                  |                        |         |                  |                        |         |
| Other Other   | (**)             |                        | (**)    | (**)             |                        | (**)    | -1               |                        | -1      |
| Offsetting Governmental Receipts                                |                  | (**)                   | (**)    |                  |                        | -1      |                  | 1                      | -1      |
| TotalDepartment of Transportation                               | 8,153            | 26                     | 8,127   | 42,657           | 104                    | 42,553  | 40,869           | 356                    | 40,513  |
| Department of the Treasury:                                     |                  |                        |         |                  |                        |         |                  |                        |         |
| Departmental Offices:   |                  |                        |         |                  |                        |         |                  |                        |         |
| Exchange Stabilization Fund                                     |                  |                        |         | 112              |                        |         |                  |                        | -413    |
| Housing and Economic Recovery Programs                          | (**)             |                        | (**)    | (**)             |                        | (**)    | (**)             |                        | (**     |
| Troubled Asset Relief Program                                   | (**)             |                        | ······  | 1                |                        | 1       | 91               |                        | 91      |
| ESF - Economic Stabilization Program Air Carrier Worker Support | (**)             |                        | (**)    | 1                |                        | 4       | -3               |                        | -(      |
| Coronavirus Relief Fund   | 78               |                        | 78      |                  |                        | 313     |                  |                        | 1,776   |
| Emergency Capital Investment Program                            | 13               |                        | 40      |                  |                        | 222     |                  |                        | 135     |
| Emergency Rental Assistance                                     | -72              |                        | 70      |                  |                        | -224    | 2,440            |                        | 2,440   |
| Transportation Services   | 2                |                        | 2       |                  |                        | 10      |                  |                        | -27     |
| Other   | 207              |                        | 007     |                  |                        | 1,262   |                  |                        | 2,499   |
| Bureau of the Fiscal Service:                                   |                  |                        |         |                  |                        |         |                  |                        |         |
| Payment to the Resolution Funding Corporation                   |                  |                        |         | 460              |                        | 460     | 460              |                        | 460     |
| Financial Agent Services  | 111              |                        | 444     | 518              |                        | 518     |                  |                        | 44      |
| Claims, Judgements, and Relief Acts                             | 40               |                        | 40      | 760              |                        | 760     |                  |                        | 602     |
| Other   | 36               |                        |         | 524              |                        | 524     | 498              | (**)                   | 498     |
| TotalBureau of the Fiscal Service                               | 187              |                        |         | 2,263            |                        | 2,262   | 2,001            |                        | 2,00    |
| Federal Financing Bank  | -97              |                        | -97     | -1,003           |                        | -1,003  | -633             |                        | -633    |
| Alcohol and Tobacco Tax and Trade Bureau:                       |                  |                        |         | ,,,,,            |                        | ,,,,,   |                  |                        |         |
| Salaries and Expenses   | 11               |                        | 11      | 60               |                        | 60      | 54               |                        | 54      |
| Internal Revenue Collections for Puerto Rico                    | 29               |                        | 29      |                  |                        | 154     |                  |                        | 14      |
| Bureau of Engraving and Printing                                | -23              |                        | -23     | -14              |                        | -14     | -29              |                        | -29     |
| United States Mint  | 261              |                        |         | 1,573            | 1,653                  | -80     | 1,783            | 1,705                  | 78      |
| Internal Revenue Service:                                       |                  |                        |         |                  |                        |         |                  |                        |         |
| Taxpayer Services   | 302              | ·····                  | 302     | 1,639            |                        | 1,639   | 1,598            |                        | 1,598   |
| Enforcement   | 462              | ·                      | 462     | 2,488            |                        | 2,488   | 2,223            |                        | 2,22    |
| Operations Support  | 455              | ·                      | 455     | 2,542            |                        | 2,542   | 2,137            |                        | 2,137   |
| Build America Bond Payments, Recovery Act                       | 70               |                        | 70      | 670              |                        | 670     | 1,046            |                        | 1,046   |
| Refundable Premium Tax Credits and Cost Sharing                 |                  |                        |         |                  |                        |         |                  |                        |         |
| Reductions  | 9,481            |                        | 9,481   | 44,045           |                        | 44,045  | 32,732           |                        | 32,732  |
|   |                  |                        |         |                  |                        |         |                  |                        |         |

Table 5. Outlays of the U.S. Government, February 2024 and Other Periods - Continued [\$ millions]

|   |                  | [\$ millio             | nsj        |                  |   |         |                  |                        |              |
|---|------------------|------------------------|------------|------------------|---|---------|------------------|------------------------|--------------|
|   |                  | This Month             |            | Current          | Fiscal Year                             | to Date | Prior            | Fiscal Year to         | Date         |
| Classification  | Gross<br>Outlays | Applicable<br>Receipts | Outlays    | Gross<br>Outlays | Applicable<br>Receipts                  | Outlays | Gross<br>Outlays | Applicable<br>Receipts | Outlays      |
| Department of the Treasury: - Continued                         | •                |                        |            |                  |   |         |                  |                        |              |
| Payment Where Earned Income Credit Exceeds Liability for        |                  |                        |            |                  |   |         |                  |                        |              |
| Tax   | 28,847           | ,                      | 28,847     | 30,278           |   | 30,278  | 31,907           | ,                      | 31,907       |
| Payment Where Child Tax Credit Exceeds Liability for Tax        | 12,852           |                        | 12,852     |                  |   | 13,449  |                  |                        | 17,589       |
| Payment Where American Opportunity Tax Credit Exceeds           | 12,002           |                        | 12,002     | 10,110           | • | 10,110  | 17,000           | ,                      | 17,000       |
| Liability for Tax   | 739              |                        | 739        | 801              |   | 801     | 1,047            |                        | 1,047        |
| Refunding Internal Revenue Collections, Interest                | 674              | 1                      | 674        | 2,080            |   | 2,080   | 3,028            | 3                      | 3,028        |
| Other   | 306              | ·                      | 306        | 1,505            | i 1                                     | 1,504   | 25,055           | 5 1                    | 25,054       |
| TotalInternal Revenue Service                                   | 54,191           |                        | 54,191     | 99,498           | 1                                       | 99,497  | 118,364          | 1                      | 118,363      |
| Comptroller of the Currency                                     | 124              | 9                      | 116        | 573              | 33                                      | 540     | 498              | 3 27                   | 471          |
| Interest on the Public Debt:                                    |                  | :                      |            |                  | ;                                       |         |                  |                        |              |
| Interest on Treasury Debt Securities (Gross):                   |                  |                        |            |                  |   |         |                  |                        |              |
| Public Issues (Accrual Basis)                                   | 63,450           | )                      | 63,450     | 337,107          |   | 337,107 | 222,978          | 3                      | 222,978      |
| Special Issues (Cash Basis)                                     | 12,712           | 2                      | 12,712     | 96,262           | ·                                       | 96,262  | 83,671           |                        | 83,671       |
| TotalInterest on Treasury Debt Securities (Gross)               | 76,162           |                        | 76,162     | 433,369          |   | 433,369 | 306,648          | 3                      | 306,648      |
| TotalInterest on the Public Debt                                | 76,162           |                        | 76,162     | 433,369          |   | 433,369 | 306,648          | 3                      | 306,648      |
| Other   | 22               | 2 (**)                 | 22         | 75               | 10                                      | 64      | 63               | 3                      | 63           |
| Proprietary Receipts from the Public                            |                  | - 10                   |            |                  |   | -2,927  |                  |                        | -1,139       |
| Intrabudgetary Transactions                                     | -381             |                        | 004        | -2,086           |   | 0.000   |                  |                        | -677         |
| TotalDepartment of the Treasury                                 | 130,715          |                        | 129,777    | 536,158          |   |         | 435,133          |                        | 431,848      |
| Department of Veterans Affairs:                                 |                  |                        | ,          |                  |   |         | ,                | 3,233                  | ,            |
| Joint DOD-VA Medical Facility Demonstration Fund                | 55               | 5                      | 55         | 248              | ·                                       | 248     | 213              | 3                      | 213          |
| Veterans Health Administration:                                 | 30               | ,                      |            | 2-10             | ,                                       | 2-10    | 210              | ,                      | 210          |
| Veterans Choice Fund, Veterans Health Administration            | (**)             | )                      | (**)       | (**)             |   | (**)    | -32              | 2                      | -32          |
| Medical Services  | 8,858            |                        | 8,858      |                  |   | 45 400  |                  |                        | 39,231       |
| Medical Support and Compliance                                  | 532              |                        | 500        |                  |   | 1011    |                  |                        | 3,477        |
| Medical Facilities  | 733              |                        | 700        |                  |   | 0.447   |                  |                        | 2,914        |
| Other   | 206              | 34                     | 172        | 1,136            | 179                                     | 957     | 1,313            | 152                    | 1,161        |
| Benefits Programs:  |                  | ·                      |            |                  |   |         |                  | :                      |              |
| Public Enterprise Funds:  |                  |                        |            |                  |   |         |                  |                        |              |
| Housing Accounts  | (**)             | ) (**)                 | (**)       | (**)             | 1                                       | -1      | (**)             | ) 2                    | -1           |
| Other   | 79               | 199                    | -120       | 437              | 732                                     | -296    | 324              | 633                    | -310         |
| Compensation and Pensions                                       | 15,720           | )                      | 15,720     | 57,150           |   | 57,150  | 47,541           |                        | 47,541       |
| Readjustment Benefits   | 1,436            | ·                      | 1,436      | 5,709            |   | 5,709   | 5,104            |                        | 5,104        |
| Veterans Housing Benefit Program Fund                           | (**)             | )                      | (**)       | 92               | ·····                                   | 92      | 207              | ······                 | 207          |
| Insurance Funds:  |                  |                        |            |                  |   |         |                  |                        |              |
| National Service Life   | 39               |                        |            |                  |   |         |                  |                        | 153          |
| Veterans Special Life   | 15               |                        | 14         |                  |   |         |                  |                        |              |
| Other   | 517              |                        |            |                  |   | 1,561   | 86               |                        |              |
| TotalBenefits Programs  | 17,806           | 3 205                  | 17,601     | 65,155           | 770                                     | 64,386  | 53,490           | 655                    | 52,835       |
| Departmental Administration:                                    |                  |                        |            |                  |   |         |                  |                        |              |
| Construction  | 66               |                        |            |                  |   |         |                  |                        |              |
| Information Technology Systems                                  | 423              |                        | 423        |                  |   |         |                  |                        | 1,920        |
| General Operating Expenses                                      | -1,037           |                        | 474        |                  |   | 4.050   |                  |                        | 2,479        |
| Other Proprietory Receipts from the Publics                     | 171              |                        | 171        | 1,350            |   | 1,350   | 1,872            |                        | 1,872        |
| Proprietary Receipts from the Public: National Service Life     |                  | . 1                    | -1         |                  | . 4                                     | -4      |                  | . 8                    | -8           |
| Other   |                  | 204                    | -321       |                  | 4 707                                   |         |                  | 4 007                  | -1,667       |
| Intrabudgetary Transactions                                     | -32              |                        |            | -64              |   |         |                  |                        | -1,007       |
|   |                  |                        |            |                  |   |         |                  |                        |              |
| TotalDepartment of Veterans Affairs                             | 27,779           | 561                    | 27,217     | 124,756          | 2,680                                   | 122,076 | 107,347          | 2,482                  | 104,865      |
| Corps of Engineers:   |                  |                        | 001        | 4 504            |   | 4.504   | 4.000            |                        | 4.000        |
| Construction  Operation and Maintenance                         | 291              | ,                      |            |                  |   |         | 1,320            |                        | 1,320        |
| Operation and Maintenance Flood Control and Coastal Emergencies | 387<br>-65       |                        | 387<br>-65 |                  |   | 470     |                  |                        | 1,549<br>180 |
| Rivers and Harbors Contributed Funds                            | -65              |                        | 20         |                  |   | 0.40    |                  |                        | 152          |
| Other   | 112              |                        | 440        |                  |   | 000     |                  |                        | 04.4         |
| Proprietary Receipts from the Public                            |                  |                        |            |                  | 444                                     |         |                  | 40=                    |              |
| Intrabudgetary Transactions                                     | -1               |                        |            |                  |   | /++\    |                  |                        | (**)         |
| TotalCorps of Engineers   | 761              |                        |            |                  |   |         |                  |                        |              |
| Other Defense Civil Programs:                                   |                  |                        |            |                  |   |         |                  |                        | -            |
| Military Retirement:  |                  |                        |            |                  |   |         |                  |                        |              |
| Payment to Military Retirement Fund                             |                  |                        |            | 151,521          |   | 151,521 | 120,438          | 3                      | 120,438      |
| Military Retirement Fund  | 6,543            |                        | 6,543      |                  |   | 26,307  |                  |                        | 24,669       |
|   |                  |                        |            |                  |   |         |                  |                        |              |

Table 5. Outlays of the U.S. Government, February 2024 and Other Periods - Continued [\$ millions]

|   |                 | [\$ minoris]          |           |                                       | Finant Vana            | 4- D-4-           | Prior Fiscal Year to Date |                        |                   |  |
|---|-----------------|-----------------------|-----------|---------------------------------------|------------------------|-------------------|---------------------------|------------------------|-------------------|--|
| Classification  | Gross           | This Month Applicable |           | Gross                                 | Fiscal Year Applicable |                   |                           |                        |                   |  |
| Glassification.   | Outlays         | Receipts              | Outlays   | Outlays                               | Receipts               | Outlays           | Gross<br>Outlays          | Applicable<br>Receipts | Outlays           |  |
| Other Defense Civil Programs: - Continued                                   |                 |                       |           |                                       |                        |                   |                           |                        |                   |  |
| Retiree Health Care:  |                 |                       |           |                                       |                        |                   |                           |                        |                   |  |
| Payment to Department of Defense Medicare-Eligible Retiree Health Care Fund |                 |                       |           | 9,584                                 |                        | 9,584             | 9,981                     |                        | 9,98              |  |
| Department of Defense Medicare-Eligible Retiree Health                      |                 |                       |           | ,                                     |                        | ,                 | ,                         |                        |                   |  |
| Care Fund Educational Benefits  | 83 <sup>4</sup> |                       | 834<br>14 | · · · · · · · · · · · · · · · · · · · |                        | 5,361<br>77       | 5,027<br>76               |                        | 5,02 <sup>-</sup> |  |
| Other   | 26              |                       | 26        |                                       |                        | 133               |                           |                        | 21                |  |
| Proprietary Receipts from the Public  |                 | •                     |           |                                       |                        | -11               |                           |                        |                   |  |
| Intrabudgetary Transactions   | -1,238          |                       | -1,238    |                                       |                        | -166,933          | -135,368                  |                        | -135,368          |  |
| TotalOther Defense Civil Programs   | 6,180           | ) 2                   | 6,178     | 26,050                                | 11                     | 26,039            | 25,038                    | 13                     | 25,024            |  |
| Environmental Protection Agency:  |                 |                       |           |                                       |                        |                   |                           |                        |                   |  |
| Science and Technology  | 57              | ······                | 57        | 308                                   |                        | 308               | 286                       |                        | 286               |  |
| Environmental Programs and Management                                       | 241             |                       | 241       | 1,175                                 |                        | 1,175             | 1,059                     |                        | 1,059             |  |
| State and Tribal Assistance Grants  | 516             |                       | 516       | ,                                     |                        | 3,002             |                           |                        | 1,837             |  |
| Payment to the Hazardous Substance Superfund                                | 123             |                       |           |                                       |                        | 561               | 1,218                     |                        | 1,218             |  |
| Hazardous Substance Superfund   | 158             |                       | 158       |                                       |                        | 810               |                           |                        | 635               |  |
| Other   | 28              |                       |           |                                       | 000                    | 40                |                           |                        |                   |  |
| Proprietary Receipts from the Public Intrabudgetary Transactions            | -111            |                       |           |                                       |                        | -226<br>-518      |                           |                        |                   |  |
| Offsetting Governmental Receipts  |                 | 4                     |           |                                       | 40                     |                   | ,                         |                        |                   |  |
| TotalEnvironmental Protection Agency  | 1,011           |                       |           |                                       |                        | 5,139             |                           |                        |                   |  |
| Executive Office of the President:  |                 |                       |           |                                       |                        | 0,100             | .,                        |                        | 3,31.             |  |
| The White House   | (               | ·                     | 6         | 30                                    | )                      | 30                | 26                        | i                      | 26                |  |
| Office of Management and Budget   | 13              |                       | 13        |                                       |                        | 53                |                           |                        | 44                |  |
| Unanticipated Needs   | (               |                       | 6         |                                       |                        | 26                |                           |                        | 20                |  |
| Other   | 27              | ·                     | 27        | 126                                   |                        | 126               | 107                       | ,                      | 107               |  |
| Proprietary Receipts from the Public  |                 | . (**)                | (**)      |                                       | . (**)                 | (**)              |                           | . (**)                 | (**               |  |
| Intrabudgetary Transactions   | 1               |                       | 1         | 2                                     | ·····                  | 2                 | 1                         |                        | •                 |  |
| TotalExecutive Office of the President                                      | 53              | 3 (**)                | 53        | 237                                   | (**)                   | 237               | 199                       | (**)                   | 199               |  |
| General Services Administration:  |                 |                       |           |                                       |                        |                   |                           |                        |                   |  |
| Real Property Activities  | -312            |                       | -312      |                                       |                        | -326              | -360                      |                        | -360              |  |
| Supply and Technology Activities  | 10              |                       | 10        |                                       |                        | -168              |                           |                        | -248              |  |
| General Activities  | 10              |                       | 10        |                                       | 00                     | 90                |                           |                        | 137               |  |
| Proprietary Receipts from the Public  |                 |                       | -5<br>-3  |                                       |                        |                   |                           |                        | -77<br>-3         |  |
| Intrabudgetary Transactions  TotalGeneral Services Administration           | -394            |                       |           |                                       |                        | -6<br><b>-430</b> |                           |                        |                   |  |
|   |                 |                       | 300       | 410                                   |                        | 400               | 7/7                       |                        |                   |  |
| International Assistance Programs:  Millennium Challenge Corporation        | 43              | 3                     | 43        | 312                                   | ·                      | 312               | 254                       |                        | 254               |  |
| International Security Assistance:  |                 |                       |           | 0.2                                   |                        | 0.2               |                           |                        |                   |  |
| Foreign Military Financing Program  | 212             | 2                     | 212       | 4,008                                 |                        | 4,008             | 5,703                     |                        | 5,703             |  |
| Economic Support Fund   | 333             |                       | 200       |                                       |                        | 2,567             | 9,973                     |                        | 0.07/             |  |
| Other   | 80              |                       | 80        |                                       |                        |                   |                           |                        |                   |  |
| TotalInternational Security Assistance                                      | 625             | 5                     | 625       | 7,141                                 | 10                     | 7,131             | 16,204                    | 12                     | 16,192            |  |
| Multilateral Assistance:  |                 |                       |           |                                       |                        |                   |                           |                        |                   |  |
| Other   | 17              | ·                     | 17        | 530                                   |                        | 530               | 601                       |                        | 601               |  |
| TotalMultilateral Assistance  | 17              | ·····                 | 17        | 530                                   |                        | 530               | 601                       |                        | 601               |  |
| Agency for International Development:                                       |                 |                       |           |                                       |                        |                   |                           |                        |                   |  |
| Development Assistance Program  | 259             |                       | 259       | 1,263                                 |                        | 1,263             | 1,210                     |                        | 1,210             |  |
| Assistance for Europe, Eurasia and Central Asia                             | 96              | ·                     | 96        | 393                                   |                        | 393               | 374                       |                        | 374               |  |
| International Disaster Assistance   | 450             | )                     | 450       | 2,772                                 | ·····                  | 2,772             | 4,189                     |                        | 4,189             |  |
| Operating Expenses  | 129             | )                     | 129       | 723                                   |                        | 723               |                           |                        | 663               |  |
| Other   | -382            |                       | -382      |                                       | , ,                    | -516              |                           | , ,                    | -87               |  |
| Proprietary Receipts from the Public  |                 |                       |           |                                       |                        |                   |                           |                        |                   |  |
| Intrabudgetary Transactions   |                 |                       | -5        |                                       |                        | -6                |                           |                        |                   |  |
| TotalAgency for International Development                                   | 547             | 7 5                   | 542       | 4,629                                 | 66                     | 4,563             | 6,349                     | 33                     | 6,315             |  |
| Overseas Private Investment Corporation:                                    |                 |                       |           | /++>                                  |                        | /++>              |                           |                        |                   |  |
| Overseas Private Investment Corporation Accounts                            |                 |                       |           |                                       |                        | (**)              | 1                         |                        | •                 |  |
| TotalOverseas Private Investment Corporation                                |                 |                       |           |                                       |                        | (**)              | 172                       |                        |                   |  |
| Peace Corps  Proprietary Possints   | 33              |                       | 34        |                                       | . ,                    | 182               |                           | ٠,                     | 172               |  |
| Proprietary Receipts Military Sales Program:                                | ••••            | . (**)                | (**)      |                                       | . 1                    | -1                |                           | . (**)                 | (**               |  |
| Foreign Military Sales Trust Fund   | 3,069           | )                     | 3,069     | 18,927                                |                        | 18,927            | 14,874                    |                        | 14,874            |  |
| Torong Frankling Odioo Frank Frank  | 5,008           | ,                     | 3,003     | 10,321                                |                        | 10,321            | 17,074                    |                        | 17,07             |  |

Table 5. Outlays of the U.S. Government, February 2024 and Other Periods - Continued [\$ millions]

|   |                  | [\$ millio             | ns]              |                   |                        |                   |                  |                        |               |
|---|------------------|------------------------|------------------|-------------------|------------------------|-------------------|------------------|------------------------|---------------|
|   |                  | This Month             |                  | Current           | Fiscal Year            | to Date           | Prior I          | Fiscal Year t          | o Date        |
| Classification  | Gross<br>Outlays | Applicable<br>Receipts | Outlays          | Gross<br>Outlays  | Applicable<br>Receipts | Outlays           | Gross<br>Outlays | Applicable<br>Receipts | Outlays       |
| International Assistance Programs: - Continued                          | •                |                        |                  |                   |                        |                   |                  |                        |               |
| Other   | 4                | 5                      | -1               | 59                | 30                     | 29                | 17               | 70                     | -53           |
| Proprietary Receipts from the Public                                    |                  |                        | -3,515           |                   |                        | -20,012           |                  |                        |               |
| Other   | 91               | 39                     | 51               | 405               | 168                    | 237               | 267              | 194                    | 73            |
| TotalInternational Assistance Programs                                  | 4,430            | 3,564                  | 866              | 32,184            | 20,287                 | 11,896            | 38,739           | 23,290                 | 15,449        |
| National Aeronautics and Space Administration:                          |                  |                        |                  |                   |                        |                   |                  |                        |               |
| Science   | 626              |                        | 626              | 3,185             |                        | 3,185             | 3,046            |                        | 3,046         |
| Aeronautics   | 66               |                        | 66               | 370               |                        | 370               | 307              |                        | 307           |
| Exploration Cross Agency Support  | 516<br>242       |                        | 516<br>242       | 2,975<br>1,219    |                        | 2,975<br>1,219    | 3,145<br>1,254   |                        |               |
| Cross Agency Support Space Operations                                   | 205              |                        | 205              | 1,842             |                        | 1,842             |                  |                        | 4.040         |
| Other   | 124              |                        | 124              | 727               |                        | 727               | 715              |                        |               |
| Proprietary Receipts from the Public                                    |                  | /**\                   | (**)             |                   | 4                      | -1                |                  | _                      |               |
| Intrabudgetary Transactions   | (**)             |                        | (**)             | (**)              |                        | (**)              | -2               |                        |               |
| TotalNational Aeronautics and Space Administration                      | 1,779            |                        | 1,779            | 10,317            |                        |                   | 10,083           |                        |               |
| National Science Foundation:  |                  |                        |                  |                   |                        |                   |                  |                        |               |
| Research and Related Activities   | 538              |                        | 538              | 2,673             |                        | 2,673             | 2,578            |                        | 2,578         |
| Education and Human Resources   | 127              |                        | 127              | 536               |                        | 536               | 442              |                        |               |
| Other   | 62               |                        | 62               | 276               |                        | 276               | 234              |                        | 234           |
| Proprietary Receipts from the Public                                    |                  |                        | (**)             |                   |                        | -13               |                  | . 11                   |               |
| TotalNational Science Foundation  | 727              | (**)                   | 727              | 3,484             | 13                     | 3,471             | 3,255            | 11                     | 3,244         |
| Office of Personnel Management:   |                  |                        |                  |                   |                        |                   |                  |                        |               |
| Government Payment for Annuitants, Employees Health and                 |                  |                        |                  |                   |                        |                   |                  |                        |               |
| Life Insurance Benefits   | 1,249            |                        | 1,249            | 6,178             |                        | 6,178             | 5,882            |                        | 5,882         |
| Postal Service Retiree Health Benefits Fund                             | 382              |                        | 382              | 1,866             |                        | 1,866             | 1,777            |                        |               |
| Civil Service Retirement and Disability Fund                            | 8,920            |                        | 8,920            | 44,584            |                        | 44,584            | 42,336           |                        |               |
| Employees Life Insurance Fund   | 372<br>5,711     |                        | -872<br>-6       | 1,533<br>28,774   |                        | -1,139<br>1,689   | 1,522<br>26,649  |                        | -720<br>1,365 |
| Employees and Retired Employees Health Benefits Fund Other              | 5,711            |                        | - <del>0</del>   | 100               |                        | 100               | 20,649           |                        |               |
| Proprietary Receipts from the Public                                    |                  | (**)                   | (**)             | 100               | 4                      | -1                |                  | 2                      |               |
| Intrabudgetary Transactions:  | •••••            | ( )                    | ( )              |                   | •                      |                   |                  |                        |               |
| Postal Service Contributions  | -2               |                        | -2               | -357              |                        | -357              | -410             |                        | -410          |
| Civil Service Retirement and Disability Fund:                           |                  |                        |                  |                   |                        |                   |                  |                        |               |
| Other   | -3               |                        | -3               | -18               |                        | -18               | -17              |                        | -17           |
| TotalOffice of Personnel Management                                     | 16,636           | 6,961                  | 9,674            | 82,660            | 29,759                 | 52,902            | 77,843           | 27,528                 | 50,314        |
| Small Business Administration:  |                  |                        |                  |                   |                        |                   |                  | <del></del>            |               |
| Salaries and Expenses   | 96               | . ,                    | 96               | 365               | (**)                   | 365               | -649             |                        | -649          |
| Business Loans Program  | 2                | ` '                    | 1                | 83                |                        | 82                |                  | ` '                    |               |
| Disaster Loans Program  | 18               | ` '                    | 18               | 172               | . ,                    | 172               |                  | ٠,                     | 1,165         |
| Other   | 57               |                        | 56               | 191               |                        | 180               | 267              |                        |               |
| Proprietary Receipts from the Public                                    |                  |                        |                  |                   |                        |                   |                  |                        |               |
| Intrabudgetary Transactions TotalSmall Business Administration          | -54<br>119       |                        | -54<br><b>72</b> | -51<br><b>759</b> |                        | -51<br><b>732</b> | (**)<br>986      |                        | 920           |
|   | 113              |                        | 12               | 133               |                        | 132               | 300              |                        | 320           |
| Social Security Administration: Payments to Social Security Trust Funds | 24               |                        | 24               | 27,300            |                        | 27,300            | 26,927           |                        | 26,927        |
| Supplemental Security Income Program                                    | 5,353            |                        | 5,353            | 22,230            |                        | 22,230            |                  |                        | 04 400        |
|   | 0,000            |                        | 0,000            | 22,200            |                        | 22,200            | 21,400           |                        | 21,400        |
| Federal Old-Age and Survivors Insurance Trust Fund (Off-Budget):        |                  |                        |                  |                   |                        |                   |                  |                        |               |
| Benefit Payments  | 107,828          |                        | 107,828          | 526,193           |                        | 526,193           | 476,819          |                        | 476,819       |
| Administrative Expenses   | 565              |                        | 565              | 1,923             |                        | 1,923             | 1,662            |                        | 4.000         |
| TotalFederal Old-Age and Survivors Insurance Trust                      |                  |                        |                  | -,                |                        | -,,               | -,,              |                        | -,,,,,        |
| Fund (Off-Budget)   | 108,393          |                        | 108,393          | 528,116           |                        | 528,116           | 478,481          |                        | 478,481       |
| Federal Disability Insurance Trust Fund (Off-Budget):                   |                  |                        |                  |                   |                        |                   |                  |                        |               |
| Benefit Payments  | 12,816           |                        | 12,816           | 63,508            |                        | 63,508            | 60,899           |                        | 60,899        |
| Administrative Expenses   | 5                |                        | 5                | 938               |                        | 938               |                  |                        | 4.40-         |
| TotalFederal Disability Insurance Trust Fund                            |                  |                        |                  |                   |                        |                   |                  |                        |               |
| (Off-Budget)  | 12,820           |                        | 12,820           | 64,446            |                        | 64,446            | 62,026           |                        | 62,026        |
| Other   | 6                |                        | 6                | 67                |                        | 67                | 72               |                        | 72            |
| Proprietary Receipts from the Public:                                   |                  |                        |                  |                   |                        |                   |                  |                        |               |
| On-Budget   |                  | 0.10                   | -243             |                   | 1,105                  | -1,105            |                  | 975                    | -975          |
|   |                  |                        |                  |                   |                        |                   |                  |                        |               |
| Off-Budget  |                  | 243                    |                  |                   | 40                     |                   |                  | 10                     | -10           |
| Off-Budget<br>Intrabudgetary Transactions:                              |                  | 2                      | -2               |                   | 10                     | -10               |                  | 10                     | o= 100        |
| Off-Budget  |                  |                        |                  |                   |                        |                   | -27,109          |                        | -27,109       |

Table 5. Outlays of the U.S. Government, February 2024 and Other Periods - Continued [\$ millions]

|   |                  | [\$ millio             | nsj     |                  |                        |         |                  |                        |         |
|---|------------------|------------------------|---------|------------------|------------------------|---------|------------------|------------------------|---------|
|   |                  | This Month             |         | Curren           | Fiscal Year            | to Date | Prior I          | Fiscal Year to         | Date    |
| Classification  | Gross<br>Outlays | Applicable<br>Receipts | Outlays | Gross<br>Outlays | Applicable<br>Receipts | Outlays | Gross<br>Outlays | Applicable<br>Receipts | Outlays |
| Independent Agencies                                  |                  |                        |         |                  |                        |         |                  |                        |         |
| United States Agency for Global Media                 | 76               |                        | 76      | 375              |                        | 374     | 356              |                        | 356     |
| Bureau of Consumer Financial Protection               | 52               |                        | 52      |                  |                        | 281     | 329              |                        | 329     |
| Corporation for National and Community Service        | 109              | ٠,                     | 109     | 508              | , ,                    | 507     | 409              |                        | 408     |
| Corporation for Public Broadcasting                   |                  |                        |         | 525              |                        | 525     | 535              |                        | 535     |
| District of Columbia:                                 | ••••             |                        | ******  | 020              |                        | 020     | 000              |                        | 00.     |
| Courts  | 33               |                        | 33      | 141              |                        | 141     | 126              | (**)                   | 120     |
| General and Special Payments                          | 28               |                        | 28      |                  |                        | 227     | 315              |                        | 27      |
| Equal Employment Opportunity Commission               | 35               |                        | 35      | 199              | ) 1                    | 198     | 187              | 1                      | 186     |
| Export-Import Bank of the United States               | 8                |                        | 8       | 12               | ! (**)                 | 12      | 23               | (**)                   | 2:      |
| Federal Communications Commission:                    |                  |                        |         |                  |                        |         |                  |                        |         |
| Universal Service Fund                                | 706              |                        | 706     | 3,622            | ·                      | 3,622   | 3,416            |                        | 3,410   |
| Other   | 1,093            | 2                      | 1,091   | 5,290            | 10                     | 5,280   | 3,826            | 9                      | 3,817   |
| Federal Deposit Insurance Corporation:                |                  |                        |         |                  |                        |         |                  |                        |         |
| Deposit Insurance Fund                                | -92              |                        | -92     | 58,448           |                        | 58,448  | -2,795           |                        | -2,795  |
| FSLIC Resolution Fund                                 | (**)             |                        | -4      |                  | 22                     | -22     |                  |                        | -16     |
| TotalFederal Deposit Insurance Corporation            | -92              |                        | -96     |                  |                        | 58,426  | -2,795           |                        |         |
| Federal Drug Control Programs                         | 24               |                        | 24      |                  |                        | 120     | 121              |                        | 12      |
| Federal Housing Finance Agency                        | 28               |                        | 28      |                  |                        | 158     | 145              |                        | 14      |
| Institute of Museum and Library Services              | 15               |                        | 15      |                  |                        | 120     | 157              |                        | 157     |
| Intelligence Community Management Account             | 41               |                        | 41      | 225              |                        | 225     | 210              |                        | 210     |
| Legal Services Corporation                            | 54               |                        | 54      |                  |                        | 245     | 289              |                        | 289     |
| National Archives and Records Administration          | 41               |                        | 36      |                  |                        | 196     | 184              |                        |         |
| National Credit Union Administration                  | 25               |                        | -89     |                  |                        | -564    | 667              |                        | -203    |
| National Endowment for the Arts                       | 18               |                        | 18      |                  |                        | 90      | 94               |                        | 94      |
| National Endowment for the Humanities                 | 15               |                        | 15      | 79               |                        | 79      | 95               |                        | 95      |
| National Labor Relations Board                        | 23               |                        | 23      |                  | ٠,,                    | 115     | 113              |                        | 112     |
| Nuclear Regulatory Commission                         | 82               |                        | 6       | 371              |                        | -22     | 351              |                        | -10     |
| Postal Service:                                       |                  |                        |         |                  |                        |         |                  |                        |         |
| Off-Budget:   |                  |                        |         |                  |                        |         |                  |                        |         |
| Public Enterprise Funds                               | 6,696            | 6,448                  | 248     | 52,122           | 52,055                 | 67      | 61,660           | 59,953                 | 1,707   |
| Other   |                  |                        |         | 119              |                        | 119     | 271              |                        | 27      |
| Other   |                  |                        |         |                  |                        |         | 50               |                        | 50      |
| Railroad Retirement Board:                            |                  |                        |         |                  |                        |         |                  |                        |         |
| Federal Windfall Subsidy                              | 1                |                        | 1       | 3                |                        | 3       | 4                |                        | 4       |
| Federal Payments to the Railroad Retirement Accounts  | 1                |                        | 1       | 420              |                        | 420     | 412              |                        | 412     |
| Railroad Unemployment Insurance Trust Fund:           |                  |                        |         |                  |                        |         |                  |                        |         |
| Benefit Payments                                      | 4                |                        | 4       | 26               |                        | 26      | 31               |                        | 3′      |
| Transfer To Administrative Funds                      | 2                |                        | 2       | 9                |                        | 9       | 8                |                        | 3       |
| Other   | (**)             |                        | (**)    | (**)             |                        | (**)    | (**)             |                        | (**     |
| Rail Industry Pension Fund:                           |                  |                        |         |                  |                        |         |                  |                        |         |
| Benefit Payments                                      | 485              |                        | 485     | 2,399            |                        | 2,399   | 2,364            |                        | 2,364   |
| OASDI Certifications                                  | (**)             |                        | (**)    | -1               |                        | -1      | -1               |                        | -1      |
| Transfer to Administrative Funds                      | 7                |                        | 7       |                  |                        | 41      | 41               |                        | 4       |
| Other   | (**)             |                        | (**)    | 1                |                        | 1       | (**)             |                        | (**     |
| National Railroad Retirement Investment Trust:        |                  |                        |         |                  |                        |         |                  |                        |         |
| Administrative Expenses                               | 5                |                        | 5       | 27               |                        | 27      | 27               |                        | 27      |
| Transfers to the Railroad Retirement Trust Funds from |                  |                        |         |                  |                        |         |                  |                        |         |
| the National Railroad Retirement Investment Trust     | 134              |                        | 134     | 381              |                        | 381     | 743              |                        | 743     |
| Railroad Social Security Equivalent Benefit Account:  |                  |                        |         |                  |                        |         |                  |                        |         |
| Benefit Payments                                      | 716              |                        | 716     | 3,533            |                        | 3,533   | 3,371            |                        | 3,37    |
| Transfer To Administrative Funds                      | 2                | ·····                  | 2       | 9                |                        | 9       | 9                |                        | (       |
| Other   | 2                | ·····                  | 2       | 2                | ·····                  | 2       | -8               |                        | -8      |
| Proprietary Receipts from the Public                  |                  | . 108                  | -108    |                  | 1,152                  | -1,152  |                  | 998                    | -998    |
| Intrabudgetary Transactions:                          |                  |                        |         |                  |                        |         |                  |                        |         |
| Other   | -134             |                        | -134    | -802             |                        | -802    | -1,156           |                        | -1,156  |
| TotalRailroad Retirement Board                        | 1,222            | 108                    | 1,115   | 6,049            | 1,152                  | 4,897   | 5,844            | 998                    | 4,846   |
| Securities and Exchange Commission                    | 172              | -114                   | 286     | 1,285            | -1                     | 1,286   | 854              | 14                     | 84      |
| Smithsonian Institution                               | 114              |                        | 114     |                  |                        | 555     | 549              |                        | 549     |
| Tennessee Valley Authority                            | 3,640            |                        | -145    | 19,303           |                        | 516     | 16,705           |                        | 405     |
| Other   | 225              | 33                     | 192     | 1,423            | 822                    | 601     | 1,420            | 829                    | 59      |
| TotalIndependent Agencies                             | 14,484           |                        | 4,022   |                  |                        | 78,396  | 96,507           |                        | 17,108  |
|   | 17,707           |                        | 7,022   | .02,000          | ,                      | . 0,000 | 55,557           | . 5,555                | ,.0     |

Table 5. Outlays of the U.S. Government, February 2024 and Other Periods - Continued [\$ millions]

|  |                  | [\$ millio             | ns]      |                  |                        |           |                  |                                       |             |
|--|------------------|------------------------|----------|------------------|------------------------|-----------|------------------|---------------------------------------|-------------|
|  |                  | This Month             |          | Current          | Fiscal Year            | to Date   | Prior I          | Fiscal Year to                        | Date        |
| Classification   | Gross<br>Outlays | Applicable<br>Receipts | Outlays  | Gross<br>Outlays | Applicable<br>Receipts | Outlays   | Gross<br>Outlays | Applicable<br>Receipts                | Outlays     |
| Undistributed Offsetting Receipts:   |                  |                        |          |                  |                        |           |                  |                                       |             |
| Other Interest   | -1               | (**)                   | -1       | -4               | (**)                   | -4        | -2               | (**)                                  | -3          |
| Employer Share, Employee Retirement:  Department of Health and Human Services: |                  |                        |          |                  |                        |           |                  |                                       |             |
| Federal Hospital Insurance Trust Fund:   |                  |                        |          |                  |                        |           |                  |                                       |             |
| Federal Employer Contributions   | -394             |                        | -394     | -1,957           |                        | -1,957    | -1,895           |                                       | -1,895      |
| Postal Service Employer Contributions  | -66              | ····                   | -66      | -327             |                        | -327      | -286             |                                       | -286        |
| Department of State:   |                  |                        |          |                  |                        |           |                  |                                       |             |
| Foreign Service Retirement and Disability Fund Other Defense Civil Programs:   | -35              | ·····                  | -35      | -182             |                        | -182      | -171             |                                       | -17′        |
| Military Retirement Fund   | -1,928           | 3                      | -1,928   | -30,109          |                        | -30,109   | -21,890          |                                       | -21,890     |
| Department of Defense Medicare-Eligible Retiree Health<br>Care Fund            |                  |                        |          | -10,837          |                        | -10,837   | -10,033          |                                       | -10,033     |
| Office of Personnel Management:  |                  |                        |          |                  |                        |           |                  |                                       |             |
| Civil Service Retirement and Disability Fund Social Security Administration:   | -4,108           | 3                      | -4,108   | -20,672          | !                      | -20,672   | -19,187          |                                       | -19,187     |
| Federal Old-Age and Survivors Insurance Trust Fund:                            |                  |                        |          |                  |                        |           |                  |                                       |             |
| Federal Employer Contributions   | -1,674           |                        | -1,674   | -7,659           |                        | -7,659    | -7,228           |                                       | -7,228      |
| Federal Disability Insurance Trust Fund:                                       |                  |                        |          |                  |                        |           |                  |                                       |             |
| Federal Employer Contributions   | -284             |                        | -284     | -1,300           |                        | -1,300    | -1,227           |                                       | -1,227      |
| Other  | (**)             |                        | (**)     | (**)             |                        | (**)      | -3               |                                       |             |
| TotalEmployer Share, Employee Retirement                                       | -8,488           | 3                      | -8,488   | -73,044          |                        | -73,044   | -61,920          |                                       | -61,920     |
| Interest Received by Trust Funds:  |                  |                        |          |                  |                        |           |                  |                                       |             |
| Judicial Sundyors Appuity Fund   | -6               | •                      | -6       | -11              |                        | -11       | -11              |                                       | -11         |
| Judicial Survivors Annuity Fund Department of Health and Human Services:       | -6               |                        | -0       | -11              |                        | -11       | -!!              |                                       | -11         |
| Federal Hospital Insurance Trust Fund  | -46              | ·                      | -46      | -2,759           |                        | -2,759    | -2,400           |                                       | -2,400      |
| Federal Supplementary Medical Insurance Trust Fund                             | -61              |                        | -61      | -1,941           |                        | -1,941    | -2,031           |                                       | -2,031      |
| Department of Homeland Security:   |                  |                        | <u> </u> | .,               |                        | .,        | 2,00             |                                       | 2,00        |
| Oil Spill Liability Trust Fund   | -30              | )                      | -30      | -155             |                        | -155      | -83              |                                       | -83         |
| Other  | -9               | )                      | -9       | -31              |                        | -31       | -8               |                                       | -8          |
| Department of Labor:   |                  |                        |          |                  |                        |           |                  |                                       |             |
| Unemployment Trust Fund  | -12              |                        | -12      | -1,078           |                        | -1,078    | -610             |                                       | -610        |
| Department of State:   |                  |                        |          |                  |                        |           |                  |                                       |             |
| Foreign Service Retirement and Disability Fund                                 | (**)             | )                      | (**)     | -295             |                        | -295      | -251             |                                       | -251        |
| Department of Transportation:  |                  |                        |          | 0.47             |                        | 047       | 0.0              |                                       | 0.0         |
| Airport and Airway Trust Fund  | -6               |                        | -6       | -217             |                        | -217      | -86              |                                       | -86         |
| Department of Veterans Affairs:  National Service Life Insurance Fund          | (**)             | <b>1</b>               | (**)     | -11              |                        | -11       | -15              |                                       | 1.6         |
| United States Government Life Insurance Fund                                   | (**)             |                        | (**)     | (**)             |                        | (**)      | (**)             |                                       | -15<br>(**) |
| Corps of Engineers   | -75              |                        | -75      | -262             |                        | -262      | -93              |                                       | -93         |
| Other Defense Civil Programs:  |                  |                        |          |                  |                        |           |                  |                                       |             |
| Military Retirement Fund   | -6,192           |                        | -6,192   | -19,023          |                        | -19,023   | -14,627          |                                       | -14,627     |
| Educational Benefits Fund  | -3               |                        | -3       | -6               |                        | -6        | -7               |                                       | -7          |
| Armed Forces Retirement Home   | -1               |                        | -1       | -4               |                        | -4        | -2               |                                       | -2          |
| Environmental Protection Agency  | -75              | i                      | -75      | -127             |                        | -127      | -58              |                                       | -58         |
| Office of Personnel Management:  |                  |                        |          |                  |                        |           |                  |                                       |             |
| Civil Service Retirement and Disability Fund                                   | -23              | 3                      | -23      | -12,991          |                        | -12,991   | -11,769          |                                       | -11,769     |
| Social Security Administration:  |                  |                        | 400      |                  |                        |           | 0.4.0.4          |                                       |             |
| Federal Old-Age and Survivors Insurance Trust Fund                             | -109             |                        | -109     | -30,733          |                        | -30,733   | -31,131          |                                       | -31,131     |
| Federal Disability Insurance Trust Fund  | -22              | ······                 | -22      | -2,051           |                        | -2,051    | -1,466           |                                       | -1,466      |
| Independent Agencies: Railroad Retirement Board                                | -7               | •                      | -7       | -21              |                        | -21       | -10              |                                       | -10         |
| Other  | - <i>1</i><br>-8 | ,                      | -8       | -21<br>-27       |                        | -21       | -10              |                                       | -10         |
| Other  | -550             |                        | -550     | -2,790           |                        | -2,790    | -2,171           |                                       | -2,171      |
| TotalInterest Received by Trust Funds  | -7,234           |                        | -7,234   | -74,533          |                        | -74,533   | -66,837          |                                       | -66,837     |
| Rents and Royalties on the Outer Continental Shelf Lands                       |                  | F07                    | -597     |                  | 0.000                  | -3,032    |                  | 0.477                                 | -3,177      |
| TotalUndistributed Offsetting Receipts   | -15,724          |                        | -16,321  | -147,581         |                        | -150,613  | -128,759         |                                       | -131,937    |
| Total Outlays  | 610,768          |                        | 567,401  | 2,926,155        |                        | 2,684,155 |                  | · · · · · · · · · · · · · · · · · · · | 2,457,583   |
| Total On-Budget  | 484,970          |                        | 448,054  | 2,350,395        |                        | 2,160,460 | 2,171,610        |                                       | 1,983,269   |
| Total Off-Budget   | 125,798          |                        | 119,347  | 575,760          |                        | 523,695   | 534,278          |                                       | 474,314     |
| Total Surplus (+) or Deficit (-)   | ,                | 3, .31                 | -296,275 | 2.2,.00          | 32,000                 | -828,135  | ,                | 30,030                                | -722,627    |
| Total On-Budget  |                  |                        | -274,711 |                  |                        | -790,848  |                  |                                       | -704,784    |
| _  |                  |                        |          |                  |                        |           |                  |                                       |             |
| Total Off-Budget   |                  |                        | -21,564  |                  |                        | -37,287   |                  |                                       | -17,843     |

## Table 5. Outlays of the U.S. Government, February 2024 and Other Periods - Continued [\$ millions]

#### MEMORANDUM

Receipts Offset Against Outlays (In Millions)

|                                       | Current<br>Fiscal Year to<br>Date | Comparable<br>Period Prior<br>Fiscal Year |
|---------------------------------------|-----------------------------------|---|
| Proprietary Receipts                  | 111,658                           | 118,491                                   |
| Intrabudgetary Transactions           | 548,247                           | 491,733                                   |
| Governmental Receipts                 | 7,286                             | 6,294                                     |
| Total Receipts Offset Against Outlays | 667,191                           | 616,517                                   |

<sup>1</sup> Includes FICA and SECA tax credits, non-contributory military service credits, special benefits for the aged and credit for the unnegotiated OASI benefit

Note: Details may not add to totals due to rounding.

<sup>...</sup> No Transactions

<sup>(\*\*)</sup> Less than absolute value of \$500,000

Table 6. Means of Financing the Deficit or Disposition of Surplus by the U.S. Government, February 2024 and Other Periods [\$ millions]

| Assets and Liabilities<br>Directly Related to   | (-) denote         | Net Transactions<br>es net reduction o<br>ity or asset accou | nts                  | C                   | ccount Balances<br>urrent Fiscal Year |                   |  |
|---|--------------------|--|----------------------|---------------------|---------------------------------------|-------------------|--|
| Budget Off-Budget Activity  | This Month         | Fiscal Yea   | r to Date            | Beginn              | Close of                              |                   |  |
|   |                    | This Year  | Prior Year           | This Year           | This Month                            | This Month        |  |
| Liability Accounts:   |                    |  |                      |                     |                                       |                   |  |
| Borrowing from the Public:  |                    |  |                      |                     |                                       |                   |  |
| Treasury Securities, Issued Under General Financing Authorities:  |                    |  |                      |                     |                                       |                   |  |
| Debt Held by the Public   | 308,428            | 1,050,148  | 310,048              | 26,330,142          | 27,071,861                            | 27,380,289        |  |
| Intragovernmental Holdings  | -28,495            | 253,602  | 220,332              | 6,837,192           | 7,119,289                             | 7,090,79          |  |
| Total Treasury Securities Outstanding   | 279,933            | 1,303,749  | 530,380              | 33,167,334          | 34,191,150                            | 34,471,08         |  |
| Plus Premium on Treasury Securities   | -573               | 4,373  | 3,549                | 65,691              | 70,637                                | 70,06             |  |
| Less Discount on Treasury Securities  | 5,286              | 64,674   | 64,267               | 264,594             | 323,982                               | 329,26            |  |
| Total Treasury Securities Net of Premium and Discount   | 274,074            | 1,243,448  | 469,662              | 32,968,431          | 33,937,804                            | 34,211,87         |  |
| Agency Securities, Issued Under Special Financing Authorities (See<br>Schedule B; for Other Agency Borrowing, See Schedule C) | -145               | 528  | 427                  | 19,568              | 20,242                                | 20,09             |  |
| Total Federal Securities  | 273,929            | 1,243,976  | 470,088              | 32,987,998          | 33,958,046                            | 34,231,97         |  |
| Deduct:   |                    |  | <del>:</del>         | <del></del>         | ÷                                     |                   |  |
| Federal Securities Held as Investments of Government Accounts   |                    |  |                      |                     |                                       |                   |  |
| (See Schedule D) Less Discount on Federal Securities Held as Investments of   | -27,754            | 252,024  | 219,680              | 6,817,835           | 7,097,613                             | 7,069,85          |  |
| Government Accounts   | 683                | 35,480   | 40,241               | 69,341              | 104,137                               | 104,82            |  |
| Net Federal Securities Held as Investments of Government Accounts   | -28,437            | 216,544  | 179,439              | 6,748,494           | 6,993,475                             | 6,965,03          |  |
|   |                    |  |                      |                     |                                       |                   |  |
| Total Borrowing from the Public   | 302,366            | 1,027,432  | 290,650              | 26,239,504          | 26,964,570                            | 27,266,93         |  |
| Accrued Interest Payable to the Public  | -34,411            | -24,344  | -10,541              | 116,746             | 126,813                               | 92,40             |  |
| Allocations of Special Drawing Rights   | -266               | 1,445  | 5,618                | 151,041             | 152,753                               | 152,48            |  |
| Uninvested Balances, Deposit Funds  Missellances Liebility Assemble Checks Outstanding Fts                                    | 1,088              | -3,361   | 253,657              | 30,564              | 26,115                                | 27,20             |  |
| Miscellaneous Liability Accounts (Includes Checks Outstanding Etc.)   | 3,600              | 14,744   | 2,002                | 29,359              | 40,504                                | 44,10             |  |
| Total Liability Accounts  | 272,376            | 1,015,916  | 541,385              | 26,567,214          | 27,310,754                            | 27,583,13         |  |
| Asset Accounts (Deduct)   |                    |  |                      |                     |                                       |                   |  |
| Cash and Monetary Assets:   |                    |  |                      |                     |                                       |                   |  |
| U.S. Treasury Operating Cash: Federal Reserve Account <sup>1</sup>  | 20.202             | 100 210  | 220.000              | CEC 000             | 00F 404                               | 027.00            |  |
| Balance   | -28,382<br>-28,382 | 180,210<br>180,210   | -220,989<br>-220,989 | 656,889<br>656,889  | 865,481<br>865,481                    | 837,09<br>837,09  |  |
|   | -20,302            | 180,210  | -220,909             | 030,009             | 005,461                               | 637,09            |  |
| Special Drawing Rights:   | 122                | 2.602  | 0.071                | 162.058             | 16F F26                               | 105.05            |  |
| Total Holdings SDR Certificates Issued to Federal Reserve Banks   | 133                | 3,602  | 8,071                | 162,058<br>-5,200   | 165,526<br>-5,200                     | 165,65<br>-5,20   |  |
| Balance   | 133                | 3,602  | 8,071                | 156,858             | 160,326                               | 160,45            |  |
| Reserve Position on the U.S. Quota in the IMF:  | 100                | 3,002  | 0,071                | 100,000             | 100,020                               | 100,40            |  |
| U.S. Subscription to International Monetary Fund:   |                    |  |                      |                     |                                       |                   |  |
| Direct Quota Payments   |                    |  |                      | 111,629             | 111,629                               | 111,62            |  |
| Maintenance of Value Adjustments  | -193               | 1,045  | 4,059                | -2,494              | -1,256                                | -1,44             |  |
| Letter of Credit Issued to IMF  | 40                 | -1,585   | 1,456                | -78,365             | -79,990                               | -79,95            |  |
| Dollar Deposits with the IMF  | 80                 | 89   | -36                  | -370                | -361                                  | -28               |  |
| Receivable/Payable (-) for Interim Maintenance of Value   |                    |  |                      |                     |                                       |                   |  |
| Adjustments   | 138                | -756   | -2,805               | 1,570               | 676                                   | 81                |  |
| Balance   | 66                 | -1,207   | 2,674                | 31,970              | 30,697                                | 30,76             |  |
| Loans to International Monetary Fund  | -4                 | -4   | -154                 | 79                  | 79                                    | 7                 |  |
| Other Cash and Monetary Assets  | -289               | -273   | 1,188                | 26,995              | 27,011                                | 26,72             |  |
| Total Cash and Monetary Assets  | -28,475            | 182,328  | -209,210             | 872,792             | 1,083,595                             | 1,055,11          |  |
| Non-Federal Securities of the National Railroad Retirement  |                    |  |                      |                     |                                       |                   |  |
| Investment Trust  Net Activity, Guaranteed Loan Financing (See Schedule E)  | -11<br>249         | 470  | 338                  | 24,469              | 24,951                                | 24,93             |  |
| Net Activity, Guaranteed Loan Financing (See Schedule E)  Net Activity, Direct Loan Financing (See Schedule E)                | 4,568              | 3,703<br>1,911   | 10,642<br>18,245     | 82,652<br>1,598,363 | 86,106<br>1,595,707                   | 86,35<br>1,600,27 |  |
| Miscellaneous Asset Accounts  | -286               | -77  | -14                  | 1,596,363           | 313                                   | 1,600,27          |  |
| Total Asset Accounts  | -23,956            | 188,335  |                      |                     |                                       |                   |  |
|   |                    |  | -180,000             | 2,578,380           | 2,790,671                             | 2,766,71          |  |
| Excess of Liabilities (+) or Assets (-)   | 296,332            | 827,581  | 721,386              | 23,988,834          | 24,520,083                            | 24,816,41         |  |
| Transactions Not Applied to Current Year's Surplus or Deficit (See Schedule A for Details)                                    | -58                | 553  | 1,242                |                     | 611                                   | 55                |  |
| Total Budget and Off-Budget Federal Entities (Financing of Deficit (+) or Disposition of Surplus (-))                         | 296,275            | 828,135  | 722,627              | 23,988,834          | 24,520,694                            | 24,816,96         |  |
| ···   |                    | •  | •                    | -                   | -                                     |                   |  |

<sup>1</sup> Major sources of information used to determine Treasury's operating cash balance include Federal Reserve Banks, Treasury Regional Finance Centers, Internal Revenue Service Centers, various electronic systems, and information on the Public Debt. Information is presented on a modified cash basis. Deposits are

 $\ensuremath{\mathsf{reflected}}$  as received and withdrawals are  $\ensuremath{\mathsf{reflected}}$  as processed.

Note: Details may not add to totals due to rounding.

<sup>...</sup> No Transactions

Table 6. Schedule A-Analysis of Change in Excess of Liabilities of the U.S. Government, February 2024 and Other Periods
[\$ millions]

| Oleanification  | This Manth | Fiscal Yea | r to Date  |
|---|------------|------------|------------|
| Classification  | This Month | This Year  | Prior Year |
| Excess of Liabilities Beginning of Period:  |            |            |            |
| Based on Composition of Unified Budget in Preceding Period                              | 24,520,083 | 23,988,834 | 21,746,382 |
| Adjustments During Current Fiscal Year for Changes in Composition of<br>Unified Budget: |            |            |            |
| Revisions by Federal Agencies to the Prior Budget Results                               | (**)       |            | 547,175    |
| Excess of Liabilities Beginning of Period (Current Basis)                               | 24,520,083 | 23,988,834 | 22,293,558 |
| Budget Surplus (-) or Deficit:  |            |            |            |
| Based on Composition of Unified Budget in Prior Fiscal Year                             | 296,275    | 828,135    | 722,627    |
| Total Surplus (-) or Deficit (Table 2)  | 296,275    | 828,135    | 722,627    |
| Total-On-Budget (Table 2)   | 274,711    | 790,848    | 704,784    |
| Total-Off-Budget (Table 2)  | 21,564     | 37,287     | 17,843     |
| Transactions Not Applied to Current Year's Surplus or Deficit:                          |            |            |            |
| Other   | 58         | -553       | -1,242     |
| Total-Transactions Not Applied to Current Year's Surplus or Deficit                     | 58         | -553       | -1,242     |
| Excess of Liabilities Close of Period   | 24,816,416 | 24,816,416 | 23,014,944 |

... No Transactions

(\*\*) Less than absolute value of \$500,000

### Table 6. Schedule B-Securities Issued by Federal Agencies Under Special Financing Authorities, February 2024 and Other Periods [\$ millions]

| Classification | Net Transactions<br>(-) denotes net reduction of<br>liability accounts |           |            | Account Balances<br>Current Fiscal Year |            |            |  |
|----------------|--|-----------|------------|---|------------|------------|--|
|                | This Month   | Fiscal Ye | ar to Date | Beginn                                  | ning of    | Close of   |  |
|                |  | This Year | Prior Year | This Year                               | This Month | This Month |  |

#### Agency Securities, Issued Under Special Financing Authorities:

| Total Agency Securities                                     | -145 | 528 | 427 | 19,568 | 20,242 | 20,096 |
|---|------|-----|-----|--------|--------|--------|
| Tennessee Valley Authority                                  | -137 | 536 | 434 | 19,533 | 20,206 | 20,069 |
| National Archives and Records Administration                |      |     |     | (**)   | (**)   | (**)   |
| Federal Communications Commission                           |      |     |     | (**)   | (**)   | (**)   |
| Independent Agencies:                                       |      |     |     |        |        |        |
| Architect of the Capitol                                    | -8   | -8  | -7  | 16     | 17     | 8      |
| Legislative Branch:   |      |     |     |        |        |        |
| Obligations Not Guaranteed by the United States, Issued By: |      |     |     |        |        |        |
| Federal Housing Administration                              |      |     |     | 19     | 19     | 19     |
| Department of Housing and Urban Development:                |      |     |     |        |        |        |
| Obligations Guaranteed by the United States, Issued By:     |      |     |     |        |        |        |
| - · · · · · · · · · · · · · · · · · · ·                     |      |     |     |        |        |        |

Note: Details may not add to totals due to rounding.

... No Transactions

(\*\*) Less than absolute value of \$500,000

Table 6. Schedule C (Memorandum)-Federal Agency Borrowing Financed Through the Issue of Treasury Securities, February 2024 and Other Periods

|   | [\$ millio | ліъј         | -            | Account Poleman |                                       |                 |  |  |
|---|------------|--------------|--------------|-----------------|---------------------------------------|-----------------|--|--|
| Olevain   |            | Transactions |              | Cı              | ccount Balances<br>urrent Fiscal Year |                 |  |  |
| Classification  | This Month | Fiscal Yea   |              | Beginni         |                                       | Close of        |  |  |
|   |            | This Year    | Prior Year   | This Year       | This Month                            | This Month      |  |  |
| Borrowing from the US Treasury:   |            |              |              |                 |                                       |                 |  |  |
| Department of Agriculture:  |            |              |              |                 |                                       |                 |  |  |
| Farm Service Agency:  | 404        | 4.070        | 4.054        | 47.550          | 40.770                                | 40.07           |  |  |
| Commodity Credit Corporation  | 101<br>239 | -4,679       | -1,254       | 17,558          | 12,778                                | 12,879          |  |  |
| Agricultural Credit Insurance Fund Farm Storage Facility Loans                              | 239        | 1,171<br>169 | 1,061<br>186 | 18,371<br>1,789 | 19,302<br>1,956                       | 19,54<br>1,95   |  |  |
| Emergency Boll Weevil Loan Fund   |            |              | (**)         |                 |                                       |                 |  |  |
| Rural Housing Service:  |            |              | ( )          |                 |                                       | ••••            |  |  |
| Rural Housing Insurance   | 104        | 649          | 582          | 20,046          | 20,592                                | 20,69           |  |  |
| Rural Community Facility Loans Fund   | 17         | 424          | 502          | 12,355          | 12,762                                | 12,77           |  |  |
| Rural Business - Cooperative Service:   |            |              |              |                 |                                       |                 |  |  |
| Rural Business and Industry Loans   |            |              |              | 50              | 50                                    | 50              |  |  |
| Rural Development Loan Fund   | 1          | 6            | 4            | 263             | 268                                   | 269             |  |  |
| Rural Economic Development Loan Fund  | 5          | 23           | 19           | 257             | 274                                   | 279             |  |  |
| Renewable Energy Guaranteed Loan Account  |            |              |              | 8               | 8                                     |                 |  |  |
| Rural Microenterprise Investment Loans  |            | 1            | 1            | 40              | 41                                    | 4               |  |  |
| Biorefinery Assistance Loan Account   |            |              | 186          | 186             | 186                                   | 18              |  |  |
| Rural Utilities Service:  |            |              |              |                 |                                       |                 |  |  |
| Rural Water and Waste Disposal Fund   | 110        | 500          | 360          | 14,625          | 15,015                                | 15,12           |  |  |
| Rural Electrification and Telecommunications Fund   | 166        | 653          | 404          | 7,926           | 8,413                                 | 8,579           |  |  |
| Rural Telephone Bank  |            |              |              | 57              | 57                                    | 57              |  |  |
| Distance Learning and Telemedicine Program  | 8          | 43           | 22           | 559<br>226      | 594<br>226                            | 602             |  |  |
| Foreign Agricultural Service  Department of Commerce:                                       |            |              |              | 220             | 220                                   | 220             |  |  |
| National Oceanic and Atmospheric Administration:  |            |              |              |                 |                                       |                 |  |  |
| Fisheries Finance   | 1          | 98           | 8            | 356             | 453                                   | 454             |  |  |
| Department of DefenseMilitary Programs:   |            | 00           | •            | 000             | 100                                   | 10              |  |  |
| Family Housing Improvement Loans  |            |              |              | 1,639           | 1,639                                 | 1,639           |  |  |
| Defense Agencies  |            |              |              | 271             | 271                                   | 27              |  |  |
| Department of Education:  |            |              |              |                 |                                       |                 |  |  |
| College Housing and Academic Facilities Loans   |            |              |              | 2               | 2                                     | :               |  |  |
| Historically Black College and University Capital Financing                                 |            |              |              |                 |                                       |                 |  |  |
| Fund  |            |              |              | 82              | 82                                    | 82              |  |  |
| Federal Direct Student Loans  | 8,327      | 73,396       | 48,070       | 1,137,355       | 1,202,424                             | 1,210,75        |  |  |
| Teach Grant Loans   |            | 10           | 14           | 581             | 591                                   | 59 <sup>-</sup> |  |  |
| Temporary Student Loan Purchase Authority   |            | -204         | -897         | 23,668          | 23,463                                | 23,463          |  |  |
| Federal Family Education Loans  |            |              | 35           | 26,902          | 26,902                                | 26,902          |  |  |
| Department of Energy:   |            |              | 0.1          | 5 704           | 5.740                                 | 5.74            |  |  |
| Bonneville Power Administration Fund  | •          | -44          | 64           | 5,784           | 5,740                                 | 5,740           |  |  |
| Western Area Power Administration - Recovery Act  |            |              |              | 76              | 76                                    | 70              |  |  |
| Title 17 Innovative Technology Loans  | (**)       | 5            | 3            | 653             | 657                                   | 657             |  |  |
| Department of Health and Human Services:  Consumer Operated and Oriented Plan               |            |              |              | 320             | 320                                   | 320             |  |  |
| Consumer Operated and Oriented Plan Program Contingency Fund                                | •••••      | •••••        |              | 98              | 98                                    | 98              |  |  |
| Department of Homeland Security:  | ******     |              |              | 90              | 30                                    | 30              |  |  |
| National Flood Insurance Fund   |            |              |              | 20,525          | 20,525                                | 20,52           |  |  |
| Disaster Assistance Loan Fund   | (**)       | 2            | (**)         | 4               | 5                                     | 20,02           |  |  |
| Department of Housing and Urban Development:  | ( )        | _            | ( )          | •               | •                                     |                 |  |  |
| Public and Indian Housing Programs:   |            |              |              |                 |                                       |                 |  |  |
| Low-Rent Public Housing - Loans and Other Expenses  |            |              |              | 28              | 28                                    | 28              |  |  |
| Native Hawaiian Housing Loans   | 1          | 1            | 1            | 4               | 5                                     |                 |  |  |
| Housing Programs:   |            |              |              |                 |                                       |                 |  |  |
| Emergency Homeowners' Relief Fund   |            |              |              | 3               | 3                                     | :               |  |  |
| Federal Housing Administration  |            |              |              | 106,967         | 106,967                               | 106,96          |  |  |
| Home Ownership Preservation Equity Fund   |            |              |              | 10              | 10                                    | 1               |  |  |
| Green Retrofit Program for Multifamily Housing-Recovery Act                                 |            |              |              | 92              | 92                                    | 9               |  |  |
| Department of the Interior:   |            |              |              |                 |                                       |                 |  |  |
| Bureau of Indian Affairs and Bureau of Indian Education                                     |            |              |              | (**)            | (**)                                  | (**             |  |  |
|   |            |              |              |                 |                                       | 2               |  |  |
|   |            | (**)         | (**)         | 6               | 6                                     | (               |  |  |
| Bureau of Reclamation Loan Fund Assistance to American Samoa Loan Fund Department of Labor: |            |              |              | 24              | 24                                    |                 |  |  |

Table 6. Schedule C (Memorandum)-Federal Agency Borrowing Financed Through the Issue of Treasury Securities, February 2024 and Other Periods - Continued

|  | [\$ millions] |                          |                         |                     |                                       |                        |
|--|---------------|--------------------------|-------------------------|---------------------|---------------------------------------|------------------------|
| Classification   |               | Transactions             | nta Data                | С                   | ccount Balances<br>urrent Fiscal Year |                        |
| Classification   | This Month    | Fiscal Year<br>This Year | r to Date<br>Prior Year | Beginn<br>This Year | ing of<br>This Month                  | Close of<br>This Month |
|  |               | This fear                | Prior rear              | This fear           | This Worth                            | THIS WORLD             |
| Borrowing from the US Treasury: - Continued                                |               |                          |                         |                     |                                       |                        |
| Black Lung Disability Trust Fund   |               |                          |                         | 4,793               | 4,793                                 | 4,793                  |
| Department of State:   | 4             | 1                        | 4                       |                     |                                       | <u>-</u>               |
| Repatriation Loans Department of Transportation:                           | 1             | 1                        | 1                       | 5                   | 6                                     | 7                      |
| Federal Highway Administration:  |               |                          |                         |                     |                                       |                        |
| Transportation Infrastructure Finance and Innovation Fund                  | 231           | 530                      | 2,859                   | 20,258              | 20,557                                | 20,788                 |
| Federal Railroad Administration:   |               |                          | ,                       | -,                  | - ,                                   | -, -                   |
| Railroad Rehabilitation and Improvement Loan Fund                          | 95            | 366                      |                         | 1,865               | 2,137                                 | 2,23                   |
| Other  |               |                          |                         | (**)                | (**)                                  | (**                    |
| Maritime Administration:   |               |                          |                         |                     |                                       |                        |
| Maritime Guaranteed Loan (Title XI) Fund                                   |               |                          |                         | 89                  | 89                                    | 89                     |
| Maritime Guaranteed Loan (Title XI) FFB Financing Account                  |               |                          |                         | 8                   | 8                                     |                        |
| Department of the Treasury:  |               |                          |                         |                     |                                       |                        |
| Departmental Offices:  |               | 4                        |                         | 100                 | 100                                   | 4.4                    |
| Community Development Financial Institutions Fund                          | 1             | 1                        | 3                       | 108                 | 109                                   | 110                    |
| Temporary Credit and Liquidity Program                                     |               |                          |                         | 992                 | 992                                   | 992                    |
| Small Business Lending Financing Fund ESF - Economic Stabilization Program | -583          | -6,778                   | -2,593                  | 33<br>14,936        | 8,741                                 | 33<br>8,158            |
| Federal Financing Bank Revolving Fund                                      | 920           | 45,113                   | 2,893                   | 130,324             | 174,518                               | 175,438                |
| Department of Veterans Affairs:  | 920           | 70,113                   | 2,093                   | 150,524             | 174,510                               | 175,430                |
| Veterans Housing Benefit Program Fund                                      | -103          | 128                      | 97                      | 471                 | 702                                   | 599                    |
| Native American Veteran Housing Fund                                       |               | 8                        | 7                       | 92                  | 100                                   | 100                    |
| Vocational Rehabilitation Loan Fund  | (**)          | 1                        | (**)                    | (**)                | 1                                     |                        |
| Environmental Protection Agency:   |               |                          |                         |                     |                                       |                        |
| Water Infrastructure Finance and Innovation Loan Program                   | 713           | 2,745                    | 549                     | 2,953               | 4,985                                 | 5,698                  |
| International Assistance Programs:   |               |                          |                         |                     |                                       |                        |
| International Security Assistance:   |               |                          |                         |                     |                                       |                        |
| Foreign Military Loan Program  |               | 1,945                    |                         | 504                 | 2,449                                 | 2,449                  |
| Military Debt Reduction  |               |                          |                         | 40                  | 40                                    | 40                     |
| Agency for International Development:                                      |               |                          |                         |                     |                                       |                        |
| Development Credit Authority Loan Fund                                     |               |                          | 83                      | 83                  | 83                                    | 83                     |
| United States International Development Finance Corporation                | 29            | 676                      | 1,595                   | 10,498              | 11,145                                | 11,174                 |
| Small Business Administration: Business Loan Fund                          |               | 68                       | 76                      | 2,374               | 2,442                                 | 2,442                  |
| Disaster Loan Fund   | 1,476         | -1,185                   | 5,645                   | 331,946             | 329,285                               | 330,76                 |
| Independent Agencies:  | 1,110         | 1,100                    | 0,010                   | 001,010             | 020,200                               | 000,70                 |
| Export-Import Bank of the United States                                    | 10            | 164                      |                         | 12,804              | 12,959                                | 12,969                 |
| Presidio Trust   |               |                          |                         | 185                 | 185                                   | 188                    |
| Railroad Retirement Board:   |               |                          |                         |                     |                                       |                        |
| Social Security Equivalent Benefit Account                                 | 332           | 2,082                    | 2,048                   | 4,627               | 6,377                                 | 6,70                   |
| Smithsonian Institution:   |               |                          |                         |                     |                                       |                        |
| John F. Kennedy Center Parking Facilities                                  |               |                          |                         | 20                  | 20                                    | 20                     |
| Other:   |               |                          |                         |                     |                                       |                        |
| Borrowing from the US Treasury - Other                                     |               |                          |                         | 1                   | 1                                     |                        |
| Total Borrowing from the US Treasury                                       | 12,204        | 118,090                  | 62,635                  | 1,959,775           | 2,065,661                             | 2,077,864              |
| Borrowing from the Federal Financing Bank:                                 |               |                          |                         |                     |                                       |                        |
| Department of Agriculture:   |               |                          |                         |                     |                                       |                        |
| Rural Utilities Service:   |               |                          |                         |                     |                                       |                        |
| Rural Electrification and Telecommunications Fund                          | 454           | 338                      | 1,788                   | 54,548              | 54,432                                | 54,887                 |
| Department of Education:   |               |                          |                         |                     |                                       |                        |
| Historically Black College and University Capital Financing                |               | 20                       | 44                      | 000                 | 007                                   | 40.                    |
| Fund Department of Energy:   | 4             | 32                       | 41                      | 369                 | 397                                   | 40                     |
| Advanced Technology Vehicles Manufacturing Loans                           |               | 832                      | 621                     | 1,066               | 1,898                                 | 1,898                  |
| Title 17 Innovative Technology Loans                                       | -55           | -250                     | 179                     | 15,373              | 15,178                                | 15,12                  |
| Department of Health and Human Services:                                   | -00           | -250                     | 179                     | 10,073              | 13,176                                | 10,12                  |
| Health Maintenance Organization Loan and Loan Guarantee Fund               |               |                          |                         | (**)                | (**)                                  | (**                    |
| Department of Housing and Urban Development:                               |               |                          |                         | ( )                 |                                       |                        |
| Housing Programs:  |               |                          |                         |                     |                                       |                        |
| Federal Housing Administration   | -3            | -15                      | 43                      | 2,800               | 2,788                                 | 2,785                  |
| Department of Transportation:  |               |                          |                         |                     |                                       |                        |
|  |               |                          |                         |                     |                                       |                        |

Table 6. Schedule C (Memorandum)-Federal Agency Borrowing Financed Through the Issue of Treasury Securities, February 2024 and Other Periods - Continued

|   |            | Transactions |            | Account Balances<br>Current Fiscal Year |            |            |  |
|---|------------|--------------|------------|---|------------|------------|--|
| Classification  |            | Fiscal Yea   | r to Date  | Beginn                                  | Close of   |            |  |
|   | This Month | This Year    | Prior Year | This Year                               | This Month | This Month |  |
| Borrowing from the Federal Financing Bank: - Continued      |            |              |            |   |            |            |  |
| Maritime Administration:                                    |            |              |            |   |            |            |  |
| Maritime Guaranteed Loan (Title XI) FFB Financing Account   |            | -4           | -4         | 333                                     | 329        | 329        |  |
| Department of the Treasury:                                 |            |              |            |   |            |            |  |
| Departmental Offices:                                       |            |              |            |   |            |            |  |
| Community Development Financial Institutions Fund           | 19         | 13           | 26         | 1,242                                   | 1,236      | 1,255      |  |
| Department of Veterans Affairs:                             |            |              |            |   |            |            |  |
| Guaranteed Transitional Housing Loans for Homeless Veterans |            | (**)         | (**)       | 4                                       | 4          | 4          |  |
| Independent Agencies:                                       |            |              |            |   |            |            |  |
| Federal Deposit Insurance Corporation                       |            |              |            |   |            |            |  |
| FDIC (acting in its capacity as Receiver)                   |            | 43,333       |            | 50,000                                  | 93,333     | 93,333     |  |
| National Credit Union Administration                        |            | 1            |            |   | 1          | 1          |  |
| Postal Service  | 500        | 500          |            | 13,000                                  | 13,000     | 13,500     |  |
| Total Borrowing from the Federal Financing Bank             | 920        | 44,781       | 2,694      | 138,735                                 | 182,596    | 183,516    |  |

Note: Details may not add to totals due to rounding.

Note: This table includes lending by the Federal Financing Bank accomplished by the purchase of agency financial assets, by the acquisition of agency debt securities, and by direct loans on behalf of an agency. The Federal Financing Bank borrows from Treasury and issues its own securities and in turn may loan

these funds to agencies in lieu of agencies borrowing directly through Treasury or issuing their own securities.

<sup>...</sup> No Transactions

<sup>(\*\*)</sup> Less than absolute value of \$500,000

Table 6. Schedule D-Investments of Federal Government Accounts in Federal Securities, February 2024 and Other Periods
[\$ millions]

|   | [\$ milli   | ions]             |            |   |                 |                 |  |
|---|-------------|-------------------|------------|---|-----------------|-----------------|--|
| Classification  | Net I       | Purchases or Sale | s (-)      | Securities Held as Investments<br>Current Fiscal Year |                 |                 |  |
| - Classification  | This Month  | Fiscal Yea        |            | Beginn  |                 | Close of        |  |
|   |             | This Year         | Prior Year | This Year   | This Month      | This Month      |  |
| Federal Funds:  Department of Agriculture                                     | -24         | -24               | 12         | 273   | 273             | 25              |  |
| Department of Agriculture Department of Commerce                              | -24         | -24               | 2          | 2/3   | 2/3             |                 |  |
| Department of Commerce  Department of DefenseMilitary Programs:               |             | 2                 | 2          |   |                 | •               |  |
| Defense Cooperation Account   |             |                   | (**)       | 9   | 9               | 9               |  |
| Department of Energy  | 406         | 968               | 1,997      | 63,168  | 63,730          | 64,13           |  |
| Department of Health and Human Services                                       | 107         | 20,857            | 16,396     |   | 20,750          | 20,85           |  |
| Department of Homeland Security   |             | 408               | -84        | 3,391   | 3,798           | 3,79            |  |
| Department of Housing and Urban Development:                                  |             |                   |            |   |                 |                 |  |
| Housing Programs:   | EEO         | 2 200             | 4.054      | 122 105   | 135,935         | 126 40          |  |
| Federal Housing Administration Fund Government National Mortgage Association: | 558         | 3,388             | 4,051      | 133,105   | 135,935         | 136,49          |  |
| Guarantees of Mortgage-Backed Securities                                      | 100         | 2,038             | 1,153      | 21,154  | 23,091          | 23,19           |  |
| Department of the Interior  | -121        | 1,718             | 1,690      | 29,168  | 31,006          |                 |  |
| Department of Justice   | 15          | 76                | -7         | 3,291   | 3,353           |                 |  |
| Department of Labor   | -422        | 3,879             | 2,234      | 61,174  | 65,475          | 65,05           |  |
| Department of State:  |             |                   |            |   |                 |                 |  |
| Foreign Service Retirement and Disability Fund                                | 3           | 19                | 12         | 366   | 382             |                 |  |
| Other   |             |                   |            | 13  |                 |                 |  |
| Department of Transportation  | -36<br>-234 | -15<br>-830       | -2,036     | 2,509<br>17,166                                       | 2,531<br>16,570 | 2,495<br>16,336 |  |
| Department of the Treasury Department of Veterans Affairs:                    | -234        | -630              | -2,036     | 17,100  | 16,570          | 10,330          |  |
| Veterans Reopened Insurance Fund  | -1          | -3                | -3         | 32  | 30              | 29              |  |
| National Service Life Insurance   | 4           | 17                |            | 18  | 31              |                 |  |
| Servicemen'S Group Life Insurance Fund  | 125         | 322               | 296        | 3,699   | 3,896           |                 |  |
| Other Defense Civil Programs:   |             |                   |            |   |                 |                 |  |
| Uniformed Services Retiree Health Care Fund                                   | 364         | 26,613            | 26,187     | 354,219   | 380,468         | 380,832         |  |
| International Assistance Programs   | 66          | 228               | 116        | 6,368   | 6,531           | 6,59            |  |
| Office of Personnel Management:   | 201         | 4.540             | 0.000      | 00.050  | 00.004          | 00.54           |  |
| Postal Service Contributions  | -381        | -1,510            | -2,233     | 32,050  | 30,921          | 30,540          |  |
| Independent Agencies: Federal Deposit Insurance Corporation:                  |             |                   |            |   |                 |                 |  |
| Deposit Insurance Fund  | 38          | -16,531           | 4,441      | 84,298  | 67,729          | 67,767          |  |
| FSLIC Resolution Fund   | 4           | 22                | 15         | 931   | 948             |                 |  |
| Federal Housing Finance Agency  | -24         | 53                | 53         | 135   | 212             | 187             |  |
| National Credit Union Administration  | 184         | 648               | 198        | 22,563  | 23,027          | 23,21           |  |
| Postal Service  | 392         | -248              | 1,293      | 22,032  | 21,393          | 21,784          |  |
| Other   |             | 00.4              | 00         | 10.101  | 10.700          | 40.70           |  |
| Treasury Securities   | 6           | 604<br>2,359      | -88<br>371 | 12,121  | 12,720<br>4,283 | 12,725<br>4,360 |  |
| Other Total Treasury Securities   | 1,205       | 45,059            | 56,082     | 2,000<br>875,254                                      |                 |                 |  |
| Total Federal Funds   | 1,205       | 45,059            | 56,082     | 875,254   |                 |                 |  |
| Trust Funds:  | 1,203       | 45,055            | 30,082     | 673,234   | 313,100         | 920,31          |  |
| Legislative Branch:   |             |                   |            |   |                 |                 |  |
| Library of Congress   | (**)        | 1                 | 4          | 57  | 58              | 58              |  |
| United States Tax Court   | (**)        | (**)              | (**)       | 13  |                 |                 |  |
| Other   | -1          | 2                 | 1          | 32  |                 |                 |  |
| Judicial Branch:  |             |                   |            |   |                 |                 |  |
| Judicial Retirement Funds   | -2          | 76                | 237        | 1,992   |                 |                 |  |
| Department of Agriculture   |             |                   |            | 6   | 6               | (               |  |
| Department of DefenseMilitary Programs:                                       |             |                   | •          | 40  | 40              |                 |  |
| Voluntary Separation Incentive Fund Other                                     | 1 9         | -1<br>-44         | 6          | 42<br>1,407   |                 |                 |  |
| Department of Health and Human Services:                                      | 9           | -44               | -165       | 1,407   | 1,354           | 1,30            |  |
| Federal Supplementary Medical Insurance Trust Fund                            | -392        | 26,182            | 39,546     | 159,537   | 186,111         | 185,719         |  |
| Other   | -7,830      | 10,810            | 20,888     | 198,815   |                 |                 |  |
| Department of Homeland Security   | 84          | 346               | 128        | 11,627  | 11,890          |                 |  |
| Department of the Interior  | 30          | 60                | -123       | 304   | 334             | 36              |  |
| Department of Labor:  |             |                   |            |   |                 |                 |  |
| Unemployment Trust Fund   | 1,460       | -2,198            | -1,318     | 81,846  |                 |                 |  |
| Other Department of State:  | 19          | -4                | 8          | 72  | 49              | 68              |  |
| Foreign Service Retirement and Disability Fund                                | -45         | 76                | 15         | 21,055  | 21,175          | 21,130          |  |
| . 5.5.gri Corrios Romonioni and Disability Fullu                              | 343         | , 0               | 13         | 21,000  | 21,173          | ۷۱,۱۵0          |  |

Table 6. Schedule D-Investments of Federal Government Accounts in Federal Securities, February 2024 and Other Periods - Continued [\$ millions]

|  | [\$ millio | nisj              | T          |   |           |            |  |
|--|------------|-------------------|------------|---|-----------|------------|--|
| Classification                                       | Net P      | urchases or Sales | s (-)      | Securities Held as Investments<br>Current Fiscal Year |           |            |  |
| Sidooniou.ion  | This Manth | Fiscal Yea        | ar to Date | Beginn  | ing of    | Close of   |  |
|  | This Month | This Year         | Prior Year | This Year This Month                                  |           | This Month |  |
| Trust Funds: - Continued                             |            |                   |            |   |           |            |  |
| Other  | -2         | -2                | 6          | 49  | 49        | 47         |  |
| Department of Transportation:                        |            |                   |            |   |           |            |  |
| Airport and Airway Trust Fund                        | -42        | 808               | 3,614      | 16,601  | 17,451    | 17,409     |  |
| Highway Trust Fund                                   | 670        | -2,188            | -2,009     | 115,673   | 112,816   | 113,486    |  |
| Department of the Treasury                           | -111       | -568              | -446       | 4,651   | 4,194     | 4,083      |  |
| Department of Veterans Affairs:                      |            |                   |            |   |           |            |  |
| General Post Fund, National Homes                    | -30        | -30               | (**)       | 140   | 140       | 110        |  |
| National Service Life Insurance                      | -39        | -107              | -129       | 832   | 764       | 725        |  |
| United States Government Life Insurance Fund         | (**)       | (**)              | (**)       | 1   | 1         | 1          |  |
| Veterans Special Life Insurance Fund                 | -14        | -50               | -58        | 805   | 769       | 755        |  |
| Corps of Engineers                                   | 276        | 1,090             | 1,051      | 10,755  | 11,569    | 11,845     |  |
| Other Defense Civil Programs:                        |            |                   |            |   |           |            |  |
| Military Retirement Fund                             | 1,448      | 217,863           | 162,433    | 1,366,845   | 1,583,260 | 1,584,709  |  |
| Other  | -10        | -55               | -52        | 1,032   | 987       | 977        |  |
| Environmental Protection Agency                      | 227        | 623               | 1,440      | 12,438  | 12,833    | 13,061     |  |
| National Aeronautics and Space Administration        |            | 1                 | (**)       | 15  | 16        | 16         |  |
| Office of Personnel Management:                      |            |                   |            |   |           |            |  |
| Civil Service Retirement and Disability Fund         |            |                   |            |   |           |            |  |
| Treasury Securities                                  | -4.195     | -7,953            | -45,779    | 1,036,636   | 1,032,878 | 1,028,683  |  |
| Employees Life Insurance Fund                        | 941        | 1,209             | 645        | 52,526  | 52,795    | 53,736     |  |
| Employees and Retired Employees Health Benefits Fund | -279       | -1,973            | -1,404     | 25,570  | 23,876    | 23,597     |  |
| Social Security Administration:                      |            | ,                 | , -        | -,-   | -,        | -,         |  |
| Federal Old-Age and Survivors Insurance Trust Fund   | -22,999    | -47,443           | -23,586    | 2,673,749   | 2,649,305 | 2,626,307  |  |
| Federal Disability Insurance Trust Fund              | 1,694      | 10,240            | 7,859      | 142,906   | 151,451   | 153,145    |  |
| Independent Agencies:                                | ,          | -, -              | ,          | ,   |           | ,          |  |
| Harry S Truman Scholarship Foundation                |            | 30                | -8         | 10  | 40        | 40         |  |
| Japan-United States Friendship Commission            |            | -1                | -1         | 36  | 35        | 35         |  |
| Railroad Retirement Board                            |            |                   | •          |   |           | -          |  |
| Treasury Securities                                  | -30        | 17                | 661        | 2,611   | 2,657     | 2,628      |  |
| Agency Securities                                    |            |                   |            | 1   | 1         | 1          |  |
| Other  |            |                   |            |   |           |            |  |
| Treasury Securities                                  | 202        | 150               | 133        | 1,891   | 1,840     | 2,042      |  |
| Total Treasury Securities                            | -28,959    | 206,965           | 163,598    | 5,942,580   | 6,178,504 | 6,149,545  |  |
| Total Agency Securities                              |            |                   |            | 1   | 1         | 1,         |  |
| Total Trust Funds                                    | -28,959    | 206,965           | 163,598    | 5,942,581   | 6,178,505 | 6,149,546  |  |
| Grand Total  | -27,754    | 252,024           | 219,680    | 6,817,835   | 7,097,613 | 7,069,859  |  |
| Gianu i viai   | -21,134    | 202,024           | 213,000    | 0,017,033   | 1,001,013 | 7,009,008  |  |

Note: Details may not add to totals due to rounding.

Note: Investments are in Treasury securities unless otherwise noted.

<sup>...</sup> No Transactions

<sup>(\*\*)</sup> Less than absolute value of \$500,000

Table 6. Schedule E-Net Activity, Guaranteed and Direct Loan Financing, February 2024 and Other Periods [\$ millions]

Classification

**Net Transactions** 

(-) denotes net reduction of

asset accounts

Account Balances Current Fiscal Year

| <del>Giaconios.</del>                                     |            | Fiscal Yea | r to Date  | Beginning of |            | Close of   |  |
|---|------------|------------|------------|--------------|------------|------------|--|
|   | This Month | This Year  | Prior Year | This Year    | This Month | This Month |  |
|   |            | ·          |            |              |            |            |  |
| Guaranteed Loan Financing Activity:                       |            |            |            |              |            |            |  |
| Department of Agriculture:                                |            |            |            |              |            |            |  |
| Office of the Secretary:                                  |            |            |            |              |            |            |  |
| Food Supply Chain and Agriculture Pandemic Response       | -3         | -6         | -12        | -24          | -27        | -29        |  |
| Farm Service Agency:                                      | 440        |            |            |              |            |            |  |
| Commodity Credit Corporation Export Fund                  | (**)       | -32        | -29        | 45           | 13         |            |  |
| Agricultural Credit Insurance Fund                        | -10        | -49        | -7         | -185         | -224       | -234       |  |
| Natural Resources Conservation Service:                   |            |            |            | (++)         | (++)       | (++)       |  |
| Agricultural Resource Conservation Demonstration Program  |            |            |            | (**)         | (**)       | (**)       |  |
| Rural Housing Service: Rural Community Facility Loans     | -1         | -3         | 1          | -1           | -2         | -3         |  |
| Rural Housing Insurance Fund                              | -1<br>-1   | -3<br>-45  | 35         | 2,022        | 1,979      |            |  |
| Rural Business - Cooperative Service:                     | -1         | -43        | 33         | 2,022        | 1,979      | 1,977      |  |
| Rural Business and Industry Loans                         | -36        | -50        | -35        | -190         | -204       | -240       |  |
| Renewable Energy Guaranteed Loan Account                  | -30        | -4         | -8         | -10          | -10        |            |  |
| Biorefinery Assistance Loan Account                       |            | -1         | 151        | 81           | 81         | 80         |  |
| Rural Utilities Service:                                  | -1         | -1         | 101        | 01           | 01         | 00         |  |
| Rural Water and Waste Disposal Fund                       | (**)       | (**)       | (**)       | -25          | -25        | -25        |  |
| Department of Commerce:                                   | ( )        |            |            | -25          | -25        | -2:        |  |
| General Administration:                                   |            |            |            |              |            |            |  |
| Emergency Oil, Gas, and Steel Account                     |            |            |            | 5            | 5          | 5          |  |
| Department of DefenseMilitary Programs                    |            |            |            | -32          | -32        |            |  |
| Department of Education:                                  |            |            | *****      | 02           | 02         | 02         |  |
| Office of Student Financial Assistance:                   |            |            |            |              |            |            |  |
| Federal Family Education Loans                            | -134       | -705       | -911       | -11,836      | -12,407    | -12,541    |  |
| Department of Energy:                                     | 101        | 700        | 011        | 11,000       | 12,101     | 12,011     |  |
| Title 17 Innovative Technology Loans                      |            |            |            | -89          | -89        | -89        |  |
| Department of Health and Human Services:                  |            |            |            |              |            |            |  |
| Health Resources and Services Administration:             |            |            |            |              |            |            |  |
| Health Center Loans                                       | (**)       | (**)       | (**)       | -2           | -2         | -2         |  |
| Health Education Assitance Loans                          |            |            |            | -70          | -70        |            |  |
| Department of Housing and Urban Development:              |            |            |            |              |            |            |  |
| Public and Indian Housing Programs:                       |            |            |            |              |            |            |  |
| Indian Housing Loans                                      | -1         | -4         | -7         | -33          | -37        | -38        |  |
| Native Hawaiian Housing Loans                             | (**)       | (**)       | (**)       | (**)         | (**)       | (**)       |  |
| Community Planning and Development:                       |            |            |            |              |            |            |  |
| Community Development Loans                               | (**)       | -1         | (**)       | -5           | -6         | -6         |  |
| Housing Programs:   |            |            |            |              |            |            |  |
| FHA-Mutual Mortgage Insurance Loans                       | 8          | -415       | -360       | 78,353       | 77,930     | 77,938     |  |
| FHA-General and Special Risk Fund                         | 91         | 793        | 365        | 11,426       | 12,128     | 12,219     |  |
| Home Ownership Preservation Entity Fund                   | (**)       | (**)       | (**)       | 5            | 5          | 5          |  |
| Government National Mortgage Association:                 |            |            |            |              |            |            |  |
| Guarantees of Mortgage-Backed Securities                  | -453       | -2,276     | 304        | 7,447        | 5,624      | 5,171      |  |
| Department of the Interior:                               |            |            |            |              |            |            |  |
| Bureau of Indian Affairs and Bureau of Indian Education   | (**)       | (**)       | -1         | -56          | -55        | -55        |  |
| Department of Transportation:                             |            |            |            |              |            |            |  |
| Federal Highway Administration:                           |            |            |            |              |            |            |  |
| Transportation Infrastructure Finance and Innovation Fund |            |            |            | (**)         | (**)       | (**)       |  |
| Maritime Administration:                                  |            |            |            |              |            |            |  |
| Maritime Guaranteed Loan (Title XI) Fund                  | (**)       | (**)       | (**)       | -235         | -235       | -235       |  |
| Department of the Treasury:                               |            |            |            |              |            |            |  |
| Departmental Offices:                                     |            |            |            |              |            |            |  |
| Air Transportation Stabilization Fund                     |            |            |            | (**)         | (**)       | (**)       |  |
| Troubled Assets Insurance Financing Fund                  |            |            |            | (**)         | (**)       |            |  |
| Troubled Asset Relief Program                             |            |            | (**)       | (**)         | (**)       |            |  |
| Department of Veterans Affairs:                           |            |            |            |              |            |            |  |
| Veterans Benefits Administration:                         |            |            |            |              |            |            |  |
| Veterans Housing Benefit Program Fund                     | -107       | -356       | 216        | -11,683      | -11,931    | -12,038    |  |
| International Assistance Programs:                        |            |            |            |              |            |            |  |
| Agency for International Development:                     |            |            |            |              |            |            |  |
|   |            |            |            |              |            |            |  |

Table 6. Schedule E-Net Activity, Guaranteed and Direct Loan Financing, February 2024 and Other Periods - Continued [\$ millions]

|   | [ψ 111111  |  |            |   |               |               |  |  |
|---|------------|--|------------|---|---------------|---------------|--|--|
| Classification  |            | Net Transactions<br>notes net reductio<br>asset accounts | n of       | Account Balances<br>Current Fiscal Year |               |               |  |  |
|   |            | Fiscal Yea   | r to Date  | Begini                                  | ning of       | Close of      |  |  |
|   | This Month | This Year  | Prior Year | This Year                               | This Month    | This Month    |  |  |
|   |            |  |            |   |               |               |  |  |
| Guaranteed Loan Financing Activity: - Continued                             |            |  |            |   |               |               |  |  |
| Ukraine Export Credit Insurance Fund  |            |  |            | -267                                    | -267          | -267          |  |  |
| Loan Guarantees to Israel   |            | •••••  |            | -863                                    | -863          | -863          |  |  |
| Urban and Environmental Credit Guaranteed Loans                             |            |  |            | -38                                     | -38           | -38           |  |  |
| Microenterprise and Small Enterprise Development                            |            | •••••  |            | (**)<br>-99                             | (**)<br>-99   | (**<br>-99    |  |  |
| Development Credit Authority Loan Fund Tunisia Loan Fund                    | ******     |  |            | -609                                    | -609          | -609          |  |  |
| Overseas Private Investment Corporation                                     |            |  |            | 278                                     | 278           | 278           |  |  |
| United States International Development Finance Corporation                 | -25        | -299   | -76        | 61                                      | -213          | -238          |  |  |
| Microenterprise and Small Enterprise Development                            |            |  |            | (**)                                    | (**)          | (**           |  |  |
| Urban and Environmental Credit  | 1          | 3  | 3          | 5                                       | 7             | ,             |  |  |
| Small Business Administration:  |            |  |            |   |               |               |  |  |
| Business Loan Fund  | -162       | -872   | -916       | -51,666                                 | -52,376       | -52,538       |  |  |
| Independent Agencies:   |            |  |            |   |               |               |  |  |
| Export-Import Bank of the United States                                     | -37        | -624   | -1,183     | -4,863                                  | -5,449        | -5,486        |  |  |
| Net Activity, Guaranteed Loan Financing                                     | -875       | -4,943   | -2,472     | 16,848                                  | 12,780        | 11,905        |  |  |
| Direct Loan Financing Activity:   |            |  |            |   |               |               |  |  |
| Department of Agriculture:  |            |  |            |   |               |               |  |  |
| Farm Service Agency:  |            |  |            |   |               |               |  |  |
| Agricultural Credit Insurance Fund  | 20         | 87   | -574       | 15,524                                  | 15,591        | 15,611        |  |  |
| Farm Storage Facility Loans   | 8          | 55   | 86         | 1,377                                   | 1,424         | 1,432         |  |  |
| Apple Loans Fund  |            |  | (**)       | (**)                                    | (**)          | (**           |  |  |
| Rural Housing Service:  |            |  |            |   |               |               |  |  |
| Rural Community Facility Loans Fund   | -40        | 27   | 56         | 11,639                                  | 11,705        | 11,665        |  |  |
| Rural Housing Insurance Fund  | -24        | 1  | -60        | 16,201                                  | 16,226        | 16,202        |  |  |
| Multifamily Housing Revitalization Loan Account                             |            |  |            | 524                                     | 524           | 524           |  |  |
| Rural Business - Cooperative Service:                                       | /++\       | /++\   | (++)       | /++\                                    | (++)          | /++           |  |  |
| Rural Business and Industry Loan Fund                                       | (**)       | (**)   | (**)       | (**)                                    | (**)          | (**           |  |  |
| Rural Development Loan Fund   | (**)       | -7<br>7  | -12        | 240                                     | 234           | 234           |  |  |
| Rural Economic Development Loan Fund Rural Microenterprise Investment Loans | 2          | -1   | -2         | 195<br>38                               | 200<br>38     | 202           |  |  |
| Rural Utilities Service:  | (**)       | -1   | -2         | 30                                      | 30            | 30            |  |  |
| Rural Water and Waste Disposal Loans  | 113        | 186  | 11         | 13,109                                  | 13,182        | 13,295        |  |  |
| Rural Electrification and Telecommunications Fund                           | 584        | 1,167  | 2,020      | 57,691                                  | 58,273        | 58,857        |  |  |
| Rural Telephone Bank  | (**)       | -1   | -1         | 54                                      | 54            | 53            |  |  |
| Distance Learning and Telemedicine Program                                  | 3          | 16   | -5         | 489                                     | 502           | 505           |  |  |
| Rural Development Insurance Fund  |            |  |            | 1,065                                   | 1,065         | 1,065         |  |  |
| Foreign Agricultural Service:   |            |  |            | ,                                       | ,             | ,             |  |  |
| P.L. 480 Direct Loan Fund   | -2         | -23  | -29        | 204                                     | 183           | 18′           |  |  |
| International Debt Reduction  | -15        | -23  | -6         | -115                                    | -123          | -138          |  |  |
| Department of Commerce:   |            |  |            |   |               |               |  |  |
| National Oceanic and Atmospheric Administration:                            |            |  |            |   |               |               |  |  |
| Fisheries Finance   | -1         | 85   | -3         | 325                                     | 411           | 410           |  |  |
| Department of DefenseMilitary Programs                                      | -7         | -47  | -39        | 1,905                                   | 1,864         | 1,858         |  |  |
| Department of Education:  |            |  |            |   |               |               |  |  |
| Office of Postsecondary Education:  |            |  |            |   |               |               |  |  |
| College Housing and Academic Facilities Loans                               |            | (**)   | (**)       | 2                                       | 2             | 2             |  |  |
| Historically Black College and University Capital Financing                 |            | = -  |            |   |               |               |  |  |
| Fund  | 4          | 32   | 41         | 306                                     | 333           | 337           |  |  |
| Office of Student Financial Assistance:                                     | 7.040      | 40.040   | 40.004     | 4 000 000                               | 005.404       | 057.00        |  |  |
| Federal Direct Student Loans  | -7,940     | -42,816  | 16,301     | 1,000,036                               | 965,161       | 957,22        |  |  |
| Teach Grant Loans   | -3         | -35<br>1 591   | 10         | 527                                     | 495           | 492           |  |  |
| Temporary Student Loan Purchase Authority                                   | -308       | -1,581   | -1,301     | 31,826                                  | 30,554        | 30,245        |  |  |
| Department of Energy: Advanced Technology Vehicles Manufacturing Loans      |            | 40   | E07        | E24                                     | 407           | 40            |  |  |
| Title 17 Innovative Technology Loans  | -48        | -43<br>-151  | 587<br>188 | 531<br>15,525                           | 487<br>15,423 | 487<br>15,375 |  |  |
| Department of Health and Human Services:                                    | -40        | -101   | 100        | 10,025                                  | 10,423        | 10,57         |  |  |
| Consumer Operated and Oriented Plan   | -1         | -4   | -11        | -5                                      | -8            | -(            |  |  |
| Consumer Operated and Oriented Flan Program Contingency Fund                | -2         | -4   | -4         | 45                                      | 44            | 42            |  |  |
| Department of Homeland Security:  | -2         | 7  | 7          | 40                                      | -11           | 72            |  |  |
| Disaster Assistance Loan Fund   | (**)       | -9   | -2         | -89                                     | -98           | -98           |  |  |
| DISASIEI ASSISIAIIUE LUAII FUIIU  | ( '")      | -9   | -2         | -69                                     | -98           | -             |  |  |

Table 6. Schedule E-Net Activity, Guaranteed and Direct Loan Financing, February 2024 and Other Periods - Continued
[\$ millions]

|            |           |  | Account Balances<br>Current Fiscal Year |  |   |  |
|------------|-----------|--|---|--|---|--|
| This Month | Fiscal Ye | ar to Date   | Beginning of                            |  | Close of  |  |
|            | This Year | Prior Year   | This Year                               | This Month   | This Month  |  |
|            |           |  |   |  |   |  |
|            | (-) de    | (-) denotes net reducti asset accounts  This Month | This Month Fiscal Year to Date          | (-) denotes net reduction of asset accounts  Fiscal Year to Date Begin | (-) denotes net reduction of Current Fiscal Year asset accounts  Fiscal Year to Date Beginning of |  |

-3

.....

(\*\*)

-1

229

95

18

(\*\*)

-235

(\*\*)

(\*\*)

712

-68

-4 -1.767

-4

(\*\*)

-8,688

-1

-16

(\*\*)

(\*\*)

2

80

-1

324

-4

10

-71

(\*\*)

-1

(\*\*)

(\*\*)

2,725

-309

(\*\*)

.....

131

-39

-18

-9.132

-409

(\*\*)

-56,925

-7,111

2 (\*\*) 2,707

9

25

(\*\*)

6

2

16,577

1,622

320

1.325

4,613

890

(\*\*)

31

(\*\*)

323

63

(\*\*)

4,949

169

40

-172

2,902

-278

-207

132

290.348

5,501

1,479,992

(\*\*)

6.380

83

7,825

60

(\*\*)

25

(\*\*)

16,807

1,717

320

1,343

4,613

890

(\*\*)

31

7,590

(\*\*)

322

63

(\*\*)

5,661

169

40

-172

2,902

-278

-207

129

288.581

5,497

(\*\*)

1,471,304

6.312

83

60

6

2,704

(\*\*)

10

25

(\*\*)

6

-1

16,727

61

1,393

324

1.333

4,613

961

(\*\*)

32

(\*\*)

324

63

(\*\*)

2,936

477

40

-172

2,902

-278

-168

147

297,713

1,528,229

5,906

(\*\*)

6.181

83

14,701

2,720

50

(\*\*)

(\*\*)

-1

-246

-1

-23

-4

26

-93

-3

-1

-8

1

(\*\*)

(\*\*)

509

-405

83

.....

1,094

-37

-17

-8,817

-581

(\*\*)

6,318

-2,462

| Net Activity, Direct Loan Financing                  |
|--|
|  |
| Note: Details may not add to totals due to rounding. |

Department of Housing and Urban Development:

Emergency Homeowners' Relief Fund

FHA-General and Special Risk Fund

FHA-Mutual Mortgage Insurance Loans

Assistance to American Samoa Loan Fund

Administration of Foreign Affairs:

Federal Railroad Administration:

Green Retrofit Program for Multifamily Housing Fund

Bureau of Indian Affairs and Bureau of Indian Education

Transportation Infrastructure Finance and Innovation Fund

Maritime Guaranteed Loan (Title XI) FFB Financing Account

Railroad Rehabilitation and Improvement Loan Fund

Community Development Financial Institutions Fund

Temporary Credit and Liquidity Program

ESF - Economic Stabilization Program

Native American Veteran Housing Fund

Vocational Rehabilitation Loan Fund

Troubled Asset Relief Program
Small Business Lending Program

Bureau of the Fiscal Service

Department of Veterans Affairs: Veterans Benefits Administration: Veterans Housing Benefit Program Fund

Transitional Housing Loans

**Environmental Protection Agency:** 

International Assistance Programs: International Security Assistance:

Foreign Military Loan Program Military Debt Reduction

**International Monetary Programs** 

International Debt Reduction

Small Business Administration:

Business Loan Fund

Disaster Loan Fund Independent Agencies:

Agency for International Development: International Debt Reduction

Development Credit Authority Loan Fund

Overseas Private Investment Corporation

Export-Import Bank of the United States

Federal Communications Commission: Spectrum Auction Loan Fund

GSE Mortgage-Backed Securities Purchase Program

Water Infrastructure Finance and Innovation Loan Program

United States International Development Finance Corporation

Housing Programs:

Department of the Interior: Bureau of Reclamation

Department of State:

Repatriation Loans

Tiger Tifia Loan Fund

Maritime Administration:

Department of the Treasury: Departmental Offices:

Department of Transportation: Federal Highway Administration:

Note: Federal credit programs provide benefits to the public in the form of direct loans and loan guarantees. This table reflects cash transactions and balances of the nonbudgetary financing fund accounts that result from the disbursement of loans, collection of fees, repayment of principal, sale of collateral, interest, and subsidy received from the credit program accounts at

net present value in accordance with the Credit Reform Act of 1990. Unreimbursed costs such as administrative expenses and subsidy payments are reported on a cash basis and included within each program's budgetary totals in Table 5.

<sup>...</sup> No Transactions

<sup>(\*\*)</sup> Less than absolute value of \$500,000

Table 7. Receipts and Outlays of the U.S. Government by Month, Fiscal Year 2024

| rable 7. Receipts and Gallays of the C             |                |                |         |         | millions | ]        |       |     |      |      |      |       |                           |    |
|--|----------------|----------------|---------|---------|----------|----------|-------|-----|------|------|------|-------|---------------------------|----|
| Classification                                     | Oct.           | Nov.           | Dec.    | Jan.    | Feb.     | March    | April | May | June | July | Aug. | Sept. | Fiscal<br>Year to<br>Date | Pi |
| Receipts:  | •              | •              | •       |         |          |          |       | •   |      |      | •    |       |                           |    |
| Individual Income Taxes                            | 219,908        | 126,893        | 178,208 | 282,579 | 120,884  | ļ.       |       |     |      |      |      |       | 928,473                   |    |
| Corporation Income Taxes                           | 48,208         | 7,801          | 93,925  | 19,643  | 4,888    | 3        |       |     |      |      |      |       | 174,465                   |    |
| Social Insurance and Retirement Receipts:          |                |                |         |         |          |          |       |     |      |      |      |       |                           |    |
| Employment and General Retirement                  | 110,154        | 118,679        | 139,982 |         |          |          |       |     |      |      |      |       | 646,343                   |    |
| Unemployment Insurance                             | 3,411          | 2,762          | 371     | 3,932   |          |          |       |     |      |      |      |       | 13,553                    |    |
| Other Retirement                                   | 645            |                | 580     |         |          |          |       |     |      |      |      |       | 3,027                     |    |
| Excise Taxes                                       | 7,263          | ,              | 6,972   |         |          |          |       |     |      |      |      |       | 35,207                    |    |
| Estate and Gift Taxes                              | 4,460          |                | 1,654   |         |          |          |       |     |      |      |      |       | 13,058                    |    |
| Customs Duties                                     | 6,903<br>2,481 | 6,296<br>1,781 | 5,744   |         |          |          |       |     |      |      |      |       | 31,628<br>10,266          |    |
| Miscellaneous Receipts                             | ,              | 274,830        | 1,874   |         |          |          |       |     |      |      |      |       | 1,856,020                 |    |
| TotalReceipts This Year                            |                |                |         |         |          |          |       |     |      |      |      |       |                           |    |
| (On-Budget)  |                | 186,993        |         |         |          |          |       |     |      |      |      |       | 1,369,612                 |    |
| (Off-Budget)                                       | 81,586         | 87,837         | 102,203 | 116,999 | 97,783   | <u> </u> |       |     |      |      |      |       | 486,408                   |    |
| TotalReceipts Prior Year                           | 318,500        | 252,111        | 454,942 | 447,288 | 262,114  | 1        |       |     |      |      |      |       |                           | 1  |
| (On-Budget)  | 242,627        | 170,473        | 358,135 | 339,029 | 168,220  | 5        |       |     |      |      |      |       |                           | 1  |
| (Off-Budget)                                       | 75,873         | 81,638         | 96,807  | 108,259 | 93,894   | 1        |       |     |      |      |      |       |                           | _  |
| Outlays:   |                |                |         |         |          |          |       |     |      |      |      |       |                           |    |
| Legislative Branch                                 | 702            | 533            | 508     | 539     | 524      | l        |       |     |      |      |      |       | 2,805                     |    |
| Judicial Branch                                    | 790            |                | 737     |         |          |          |       |     |      |      |      |       | 3,758                     |    |
| Department of Agriculture:                         |                |                |         |         |          |          |       |     |      |      |      |       | .,                        |    |
| Commodity Credit Corporation                       | 3,031          | 1,855          | 1,805   | 726     | 110      | )        |       |     |      |      |      |       | 7,527                     |    |
| Foreign Agricultural Service                       | 250            | 140            | 157     | 238     | 97       | 7        |       |     |      |      |      |       | 881                       |    |
| Other  | 18,938         | 16,116         | 18,905  | 18,043  | 16,612   | 2        |       |     |      |      |      |       | 88,615                    |    |
| Department of Commerce                             | 759            | 1,115          | 1,483   | 1,015   | 804      | l.       |       |     |      |      |      |       | 5,176                     |    |
| Department of DefenseMilitary Programs:            |                |                |         |         |          | =        |       |     |      |      |      |       |                           |    |
| Military Personnel                                 | 38,379         | 13,354         | 17,982  | 8,247   | 14,461   |          |       |     |      |      |      |       | 92,422                    |    |
| Operation and Maintenance                          | 24,826         | 26,624         | 26,671  | 24,808  | 24,891   |          |       |     |      |      |      |       | 127,821                   |    |
| International Reconstruction and Other             |                |                |         |         |          |          |       |     |      |      |      |       |                           |    |
| Assistance   |                |                |         |         | 2        | 2        |       |     |      |      |      |       | 2                         |    |
| Procurement  | 9,424          | 14,150         | 17,016  | 12,665  | 10,996   | 6        |       |     |      |      |      |       | 64,251                    |    |
| Research, Development, Test, and Evaluation        | 9,190          | 11,809         | 13,509  | 8,470   | 10,372   | 2        |       |     |      |      |      |       | 53,349                    |    |
| Military Construction                              | 1,088          | 962            | 1,124   | 972     | 876      | 3        |       |     |      |      |      |       | 5,022                     |    |
| Family Housing                                     | 87             |                | 122     |         |          |          |       |     |      |      |      |       | 531                       |    |
| Revolving and Management Funds                     | 468            |                | 581     | 903     |          |          |       |     |      |      |      |       | 1,425                     |    |
| Other  | -82            |                | 57      |         |          |          |       |     |      |      |      |       | -710                      |    |
| Total Department of DefenseMilitary Programs       | 83,381         |                |         |         |          | -        |       |     |      |      |      |       | 344,113                   |    |
| Department of Education                            | 18,947         |                |         |         |          |          |       |     |      |      |      |       | 71,003                    |    |
| Department of Energy                               | 4,152          | 4,013          | 4,083   | 3,760   | 3,872    | 2        |       |     |      |      |      |       | 19,880                    |    |
| Department of Health and Human Services:           |                |                |         |         |          |          |       |     |      |      |      |       |                           |    |
| National Institutes of Health                      | 3,548          | 4,215          | 3,609   | 3,730   | 3,676    | j        |       |     |      |      |      |       | 18,778                    |    |
| Centers for Medicare and Medicaid Services:        | 45.00-         | 40 =00         | E2 22-  | 10 11-  | F0 00    |          |       |     |      |      |      |       | 0.40.00                   |    |
| Grants to States for Medicaid                      | 45,806         |                | ,       |         | 53,691   |          |       |     |      |      |      |       | 248,006                   |    |
| Federal Hospital Insurance Trust Fund              | 16,940         | 35,023         | 32,681  | 40,508  | 34,512   |          |       |     |      |      |      |       | 159,664                   |    |
| Federal Supplementary Medical Insurance Trust Fund | 10 527         | 57,778         | 47 /14  | 56 609  | 52,701   |          |       |     |      |      |      |       | 234,028                   |    |
| Other  | 41,120         |                |         |         | 40,052   |          |       |     |      |      |      |       | 234,028                   |    |
| Administration for Children and Families           | 6,227          |                | 6,575   | ,       |          |          |       |     |      |      |      |       | 33,383                    |    |
| Other  |                | -42,823        |         |         |          |          |       |     |      |      |      |       | -241,230                  |    |
| Department of Homeland Security                    | 8,327          |                | 7,533   |         |          |          |       |     |      |      |      |       | 35,781                    |    |
| Department of Housing and Urban Development        | 5,742          |                | 6,167   |         |          |          |       |     |      |      |      |       | 26,999                    |    |
| Department of the Interior                         | 1,829          |                | 1,225   |         |          |          |       |     |      |      |      |       | 7,238                     |    |
| Department of Justice                              | 3,839          |                | 3,100   |         |          |          |       |     |      |      |      |       | 17,856                    |    |
| Department of Labor:                               | 2,000          | -,5.1          | 2,.00   | -,,     | -,020    |          |       |     |      |      |      |       | ,000                      |    |
| Unemployment Trust Fund                            | 2,940          | 3,218          | 3,237   | 4,239   | 3,617    | 1        |       |     |      |      |      |       | 17,250                    |    |
| Other  | -4,495         |                |         |         |          |          |       |     |      |      |      |       | 1,929                     |    |
| Department of State                                | 2,945          |                | 2,428   |         |          |          |       |     |      |      |      |       | 14,193                    |    |
| Department of Transportation:                      |                |                |         |         |          |          |       |     |      |      |      |       |                           |    |
| Highway Trust Fund                                 | 4,824          | 4,337          | 3,838   | 3,114   | 2,978    | 3        |       |     |      |      |      |       | 19,091                    |    |
| Other  | 4,371          | 5,118          | 4,637   | 4,187   | 5,149    | )        |       |     |      |      |      |       | 23,462                    |    |
| Department of the Treasury:                        |                |                |         |         |          |          |       |     |      |      |      |       |                           |    |
| Interest on Treasury Debt Securities (Gross)       | 88,926         | 79,923         | 119,161 | 69,196  | 76,162   | 2        |       |     |      |      |      |       | 433,369                   |    |
|  |                |                |         |         |          |          |       |     |      |      |      |       |                           |    |

Table 7. Receipts and Outlays of the U.S. Government by Month, Fiscal Year 2024 - Continued

|  |               |                |                   | [\$                                     | millions]        |       |       |     |      |      |      |       |                           |                                      |
|--|---------------|----------------|-------------------|---|------------------|-------|-------|-----|------|------|------|-------|---------------------------|--------------------------------------|
| Classification   | Oct.          | Nov.           | Dec.              | Jan.                                    | Feb.             | March | April | Мау | June | July | Aug. | Sept. | Fiscal<br>Year to<br>Date | Com-<br>parabl<br>Period<br>Prior F. |
| Outlays: - Continued   |               |                |                   |   |                  |       |       |     |      |      |      |       |                           |                                      |
| Other  | 10,502        | 10,575         | 12,940            | 9,888                                   | 53,616           |       |       |     |      |      |      |       | 97,521                    | 125,1                                |
| Department of Veterans Affairs:                                      |               |                |                   |   |                  |       |       |     |      |      |      |       |                           |                                      |
| Compensation and Pensions  | 1,002         | 13,217         | 26,052            | 1,159                                   | 15,720           |       |       |     |      |      |      |       | 57,150                    | 47,                                  |
| National Service Life  | 27            | 15             | 13                | 24                                      | 38               |       |       |     |      |      |      |       | 117                       | •                                    |
| Other  | 13,006        | 13,217         | 14,094            | 13,032                                  | 11,459           |       |       |     |      |      |      |       | 64,809                    | 57,                                  |
| Corps of Engineers   | 1,014         | 1,353          | 1,031             | 611                                     | 702              |       |       |     |      |      |      |       | 4,711                     | 3,                                   |
| Other Defense Civil Programs   | -1,564        | 6,029          | 13,366            | 2,030                                   | 6,178            |       |       |     |      |      |      |       | 26,039                    | 25,                                  |
| Environmental Protection Agency                                      | 1,000         | 926            | 1,316             |   | 994              |       |       |     |      |      |      |       | 5,139                     |                                      |
| Executive Office of the President                                    | 48            |                | 46                |   | 53               |       |       |     |      |      |      |       | 237                       |                                      |
| General Services Administration                                      | 59            | -39            | 650               | -799                                    | -300             |       |       |     |      |      |      |       | -430                      | -:                                   |
| International Assistance Programs:                                   | 0.040         | 0.1.1          | 4 0=0             | 4 0=0                                   |                  |       |       |     |      |      |      |       | = 404                     |                                      |
| International Security Assistance                                    | 2,240         |                | 1,679             | 1,973                                   | 625              |       |       |     |      |      |      |       | 7,131                     |                                      |
| Multilateral Assistance  | 452           |                | 3                 |   |                  |       |       |     |      |      |      |       | 530                       |                                      |
| Agency for International Development Other                           | 976<br>-822   | ,              | 884<br>637        |   | 542<br>-319      |       |       |     |      |      |      |       | 4,563<br>-327             |                                      |
| National Aeronautics and Space Administration                        | -822<br>1,976 | 2,979<br>2,251 | -637<br>2,633     | -1,528<br>1,677                         | 1,779            |       |       |     |      |      |      |       | 10,316                    |                                      |
| National Science Foundation  | 721           | 655            | 669               | 700                                     | 727              |       |       |     |      |      |      |       | 3,471                     | ,                                    |
| Office of Personnel Management                                       | 10,913        |                | 10,209            |   | 9,674            |       |       |     |      |      |      |       | 52,902                    |                                      |
| Small Business Administration  | 191           | 134            | 143               |   | 72               |       |       |     |      |      |      |       | 732                       |                                      |
| Social Security Administration:                                      | 101           | 101            | 110               | 100                                     | ,-               |       |       |     |      |      |      |       | 702                       |                                      |
| Federal Old-Age and Survivors Insurance Trust                        |               |                |                   |   |                  |       |       |     |      |      |      |       |                           |                                      |
| Fund (Off-Budget)  | 104,291       | 103,764        | 104,002           | 107,666                                 | 108,393          |       |       |     |      |      |      |       | 528,116                   | 478,                                 |
| Federal Disability Insurance Trust Fund                              |               | , -            | ,,,,,             | ,,,,,,,,,,,,,,,,,,,,,,,,,,,,,,,,,,,,,,, | ,                |       |       |     |      |      |      |       |                           | -,                                   |
| (Off-Budget)   | 12,981        | 12,599         | 12,920            | 13,125                                  | 12,820           |       |       |     |      |      |      |       | 64,446                    | 62,0                                 |
| Other  | 302           | 5,202          | 10,275            | 290                                     | 5,114            |       |       |     |      |      |      |       | 21,182                    | 20,                                  |
| Deposit Insurance Fund   | 14,895        | 47,175         | -2,968            | -562                                    | -92              |       |       |     |      |      |      |       | 58,448                    | -2,                                  |
| FSLIC Resolution Fund  | -4            | -4             | -4                | -5                                      | -4               |       |       |     |      |      |      |       | -22                       |                                      |
| Postal Service:  |               |                |                   |   |                  |       |       |     |      |      |      |       |                           |                                      |
| Off-Budget:  |               |                |                   |   |                  |       |       |     |      |      |      |       |                           |                                      |
| Public Enterprise Funds  | 1,209         |                | -607              | -529                                    | 248              |       |       |     |      |      |      |       | 67                        | ,                                    |
| Other  | 36            | 57             |                   | 26                                      |                  |       |       |     |      |      |      |       | 119                       |                                      |
| Other  |               |                |                   |   |                  |       |       |     |      |      |      |       |                           |                                      |
| Tennessee Valley Authority   | 29            |                | 226               | 51                                      | -145             |       |       |     |      |      |      |       | 516                       |                                      |
| Other  | 5,385         | 4,264          | 3,005             | 2,599                                   | 4,016            |       |       |     |      |      |      |       | 19,269                    | 17,                                  |
| Undistributed Offsetting Receipts:                                   | -40,093       | -8,147         | 7 021             | 0 204                                   | 0 100            |       |       |     |      |      |      |       | -73,044                   | -61,9                                |
| Employer Share, Employee Retirement Interest Received by Trust Funds | -40,093       |                | -7,921<br>-50,010 | -8,394<br>-617                          | -8,488<br>-7,234 |       |       |     |      |      |      |       | -73,044                   |                                      |
| Rents and Royalties on the Outer Continental                         | -9,917        | -0,733         | -50,010           | -017                                    | -7,234           |       |       |     |      |      |      |       | -74,555                   | -00,0                                |
| Shelf Lands  | -839          | -674           | -222              | -699                                    | -597             |       |       |     |      |      |      |       | -3.032                    | -3,                                  |
| Other  | (**)          | -074           | -1                |   |                  |       |       |     |      |      |      |       | -5,052                    | -,                                   |
| Totals This Year:  |               | •              | <u> </u>          | •                                       | •                |       |       |     |      |      |      |       |                           |                                      |
| Total Outlays  | 469 997       | 588,842        | 558 665           | 499 250                                 | 567 401          |       |       |     |      |      |      |       | 2,684,155                 |                                      |
| <u>.                                      </u>                       |               | 475,132        |                   |   |                  |       |       |     |      |      |      |       |                           |                                      |
| (On-Budget)  |               | -              | -                 |   | •                |       |       |     |      |      |      |       | 2,160,460                 |                                      |
| (Off-Budget)   |               | 113,710        |                   |   |                  |       |       |     |      |      |      |       | 523,695                   |                                      |
| Total-Surplus (+) or Deficit (-)                                     |               | -314,012       |                   |   |                  |       |       |     |      |      |      |       | -828,135                  |                                      |
| (On-Budget)  | -45,137       | -288,139       | -147,952          | -34,910                                 | -274,711         |       |       |     |      |      |      |       | -790,848                  |                                      |
| (Off-Budget)   | -21,427       | -25,873        | 18,598            | 12,979                                  | -21,564          |       |       |     |      |      |      |       | -37,287                   |                                      |
| Total Borrowing from the Public                                      | 226,047       | 261,061        | 100,278           | 137,681                                 | 302,366          |       |       |     |      |      |      |       | 1,027,432                 | 290,                                 |
| Total-Outlays Prior Year   |               | 500,646        |                   |   |                  |       |       |     |      |      |      |       |                           | 2,457,                               |
| •  |               | 399,543        |                   |   |                  |       |       |     |      |      |      |       |                           | 1,983.                               |
| (On-Budget)  |               |                |                   |   |                  |       |       |     |      |      |      |       |                           |                                      |
| (Off-Budget)   |               | 101,103        |                   |   |                  |       |       |     |      |      |      |       |                           |                                      |
| Total-Surplus (+) or Deficit (-) Prior Year                          | -87,874       | -248,535       | -85,001           | -38,784                                 | -262,434         |       |       |     |      |      |      |       |                           | -722,                                |
| (On-Budget)  | -73,242       | -229,070       | -109,504          | -49,928                                 | -243,040         | 1     |       |     |      |      |      |       |                           | -704,                                |
| (Off-Budget)   |               | -19,465        |                   |   |                  |       |       |     |      |      |      |       |                           | -17,                                 |

... No Transactions

(\*\*) Less than absolute value of \$500,000

Table 8. Trust Fund Impact on Budget Results and Investment Holdings as of February 29, 2024 [\$ millions]

| Classification  |          | This Month |          | Fis       | cal Year to D | ate      | Securities Held as Investments<br>Current Fiscal Year |            |            |  |
|---|----------|------------|----------|-----------|---------------|----------|---|------------|------------|--|
|   | Receipts | Outlays    | Excess   | Receipts  | Outlays       | Excess   | Beginning of  |            | Close of   |  |
|   | Receipts | Outlays    | EXCESS   | Receipts  | Outlays       | EXCESS   | This Year   | This Month | This Month |  |
|   |          |            |          |           |               |          |   |            |            |  |
| Trust Receipts, Outlays, and Investments Held:        |          |            |          |           |               |          |   |            |            |  |
| Airport and Airway                                    | 1,317    | 1,315      | 2        | 7,302     | 7,777         | -475     | 16,601  | 17,451     | 17,409     |  |
| Black Lung Disability                                 | 29       | 16         | 13       | 115       | 83            | 33       |   |            |            |  |
| Federal Disability Insurance                          | 14,502   | 12,820     | 1,682    | 74,740    | 64,446        | 10,294   | 142,906   | 151,451    | 153,145    |  |
| Federal Employees Life and Health                     |          | -878       | 878      |           | 550           | -550     | 78,097  | 76,671     | 77,333     |  |
| Federal Employees Retirement                          | 4,809    | 9,037      | -4,228   | 37,392    | 45,160        | -7,769   | 1,059,696   | 1,056,137  | 1,051,895  |  |
| Federal Hospital Insurance                            | 28,035   | 34,793     | -6,758   | 174,208   | 160,683       | 13,525   | 194,362   | 212,913    | 205,058    |  |
| Federal Old-Age and Survivors Insurance               | 85,396   | 108,393    | -22,998  | 480,721   | 528,116       | -47,395  | 2,673,749   | 2,649,305  | 2,626,307  |  |
| Federal Supplementary Medical Insurance               | 51,747   | 52,701     | -954     | 259,855   | 234,028       | 25,827   | 159,537   | 186,111    | 185,719    |  |
| Hazardous Substance Superfund                         | 365      | 158        | 208      | 1,533     | 810           | 723      | 11,006  | 11,355     | 11,562     |  |
| Highways  | 4,191    | 4,074      | 117      | 18,417    | 24,081        | -5,664   | 115,673   | 112,816    | 113,486    |  |
| Military Advances                                     | 3,515    | 3,069      | 447      | 20,012    | 18,927        | 1,085    |   |            |            |  |
| Military Retirement                                   | 8,119    | 6,543      | 1,576    | 200,653   | 26,307        | 174,346  | 1,366,845   | 1,583,260  | 1,584,709  |  |
| Railroad Retirement                                   | 989      | 1,350      | -361     | 4,752     | 6,391         | -1,640   | 2,612   | 2,659      | 2,629      |  |
| Unemployment  | 3,148    | 3,622      | -474     | 14,744    | 17,285        | -2,541   | 81,846  | 78,188     | 79,648     |  |
| Veterans Life Insurance                               | 1        | 53         | -52      | 15        | 171           | -156     | 1,638   | 1,534      | 1,481      |  |
| All Other Trust                                       | 950      | 421        | 528      | 3,988     | 2,928         | 1,060    | 38,013  | 38,655     | 39,167     |  |
| Total Trust Fund Receipts and Outlays and Investments |          |            |          |           |               |          |   |            |            |  |
| Held from Table 6-D                                   | 207,115  | 237,489    | -30,374  | 1,298,449 | 1,137,743     | 160,705  | 5,942,581   | 6,178,505  | 6,149,546  |  |
| Less: Interfund Transactions                          | 72,343   | 72,343     |          | 610,006   | 610,006       |          |   |            |            |  |
| Trust Fund Receipts and Outlays on the Basis of       |          |            |          |           |               |          |   |            |            |  |
| Tables 4 & 5  | 134,772  | 165,146    | -30,374  | 688,442   | 527,737       | 160,705  |   |            |            |  |
| Total Federal Fund Receipts and Outlays               | 136,423  | 402,324    | -265,901 | 1,167,961 | 2,156,801     | -988,840 |   |            |            |  |
| Less: Interfund Transactions                          | 69       | 69         |          | 383       | 383           |          |   |            |            |  |
| Federal Fund Receipts and Outlays on the Basis of     |          |            |          |           |               |          |   |            |            |  |
| Table 4 & 5   | 136,355  | 402,255    | -265,901 | 1,167,578 | 2,156,418     | -988,840 |   |            |            |  |
| Net Budget Receipts & Outlays                         | 271,126  | 567,401    | -296,275 | 1,856,020 | 2,684,155     | -828,135 |   |            |            |  |

Note: Interfund receipts and outlays are transactions between Federal funds and trust funds such as Federal payments and contributions, and interest and profits on investments in Federal securities. They have no net effect on overall budget

receipts and outlays since the receipt side of such transactions is offset against budget outlays. In this table, Interfund receipts are shown as an adjustment to arrive at total receipts and outlays of trust funds respectively.

Table 9. Summary of Receipts by Source, and Outlays by Function of the U.S. Government, February 2024 and Other Periods [\$ millions]

| [\$ millions]  |            |                        |  |  |  |  |  |  |  |  |  |
|--|------------|------------------------|--|--|--|--|--|--|--|--|--|
| Classification                                       | This Month | Fiscal Year<br>to Date | Comparable Period<br>Prior Fiscal Year |  |  |  |  |  |  |  |  |
| Receipts   |            |                        |  |  |  |  |  |  |  |  |  |
| Individual Income Taxes                              | 120,884    | 928,473                | 878,864                                |  |  |  |  |  |  |  |  |
| Corporation Income Taxes                             | 4,888      | 174,465                | 128,507                                |  |  |  |  |  |  |  |  |
| Social Insurance and Retirement Receipts:            |            |                        |  |  |  |  |  |  |  |  |  |
| Employment and General Retirement                    | 125,519    | 646,343                | 608,577                                |  |  |  |  |  |  |  |  |
| Unemployment Insurance                               | 3,078      | 13,553                 | 15,836                                 |  |  |  |  |  |  |  |  |
| Other Retirement                                     | 612        | 3,027                  | 2,662                                  |  |  |  |  |  |  |  |  |
| Excise Taxes   | 6,675      | 35,207                 | 32,374                                 |  |  |  |  |  |  |  |  |
| Estate and Gift Taxes                                | 1,550      | 13,058                 | 18,779                                 |  |  |  |  |  |  |  |  |
| Customs Duties                                       | 6,208      | 31,628                 | 35,074                                 |  |  |  |  |  |  |  |  |
| Miscellaneous Receipts                               | 1,712      | 10,266                 | 14,283                                 |  |  |  |  |  |  |  |  |
| Total  | 271,126    | 1,856,020              | 1,734,955                              |  |  |  |  |  |  |  |  |
| Net Outlays  |            | <del></del>            |  |  |  |  |  |  |  |  |  |
| National Defense                                     | 64,952     | 362,990                | 324,038                                |  |  |  |  |  |  |  |  |
| International Affairs                                | 3,586      | 26,230                 | 28,373                                 |  |  |  |  |  |  |  |  |
| General Science, Space, and Technology               | 3,051      | 16,769                 | 16,175                                 |  |  |  |  |  |  |  |  |
| Energy   | 1,085      | 5,435                  | -2,028                                 |  |  |  |  |  |  |  |  |
| Natural Resources and Environment                    | 3,910      | 22,773                 | 17,969                                 |  |  |  |  |  |  |  |  |
| Agriculture  | 3,384      | 24,537                 | 22,579                                 |  |  |  |  |  |  |  |  |
| Commerce and Housing Credit                          | 2,005      | 67,558                 | 7,580                                  |  |  |  |  |  |  |  |  |
| Transportation                                       | 9,487      | 50,422                 | 46,866                                 |  |  |  |  |  |  |  |  |
| Community and Regional Development                   | 4,699      | 21,762                 | 23,997                                 |  |  |  |  |  |  |  |  |
| Education, Training, Employment, and Social Services | 17,346     | 85,761                 | 101,125                                |  |  |  |  |  |  |  |  |
| Health   | 76,231     | 369,261                | 364,356                                |  |  |  |  |  |  |  |  |
| Medicare   | 73,211     | 324,139                | 289,572                                |  |  |  |  |  |  |  |  |
| Income Security                                      | 89,576     | 273,219                | 354,764                                |  |  |  |  |  |  |  |  |
| Social Security                                      | 121,212    | 592,553                | 540,315                                |  |  |  |  |  |  |  |  |
| Veterans Benefits and Services                       | 27,268     | 122,297                | 105,079                                |  |  |  |  |  |  |  |  |
| Administration of Justice                            | 6,366      | 34,310                 | 32,141                                 |  |  |  |  |  |  |  |  |
| General Government                                   | 2,003      | 9,824                  | 15,047                                 |  |  |  |  |  |  |  |  |
| Net Interest   | 67,113     | 350,388                | 234,731                                |  |  |  |  |  |  |  |  |
| Undistributed Offsetting Receipts                    | -9,086     | -76,075                | -65,097                                |  |  |  |  |  |  |  |  |
| Total  | 567,401    | 2,684,155              | 2,457,583                              |  |  |  |  |  |  |  |  |

#### **Explanatory Notes**

#### 1. Flow of Data into Monthly Treasury Statement

The Monthly Treasury Statement (MTS) is assembled from data in the central accounting system. The major sources of data include monthly accounting reports by Federal entities and disbursing officers, and daily reports from the Federal Reserve banks. These reports detail accounting transactions affecting receipts and outlays of the Federal Government and off-budget Federal entities, and their related effect on the assets and liabilities of the U.S. Government. Information is presented in the MTS on a modified cash basis.

#### 2. Notes on Receipts

Receipts included in the report are classified into the following major categories: (1) budget receipts and (2) offsetting collections (also called applicable receipts). Budget receipts are collections from the public that result from the exercise of the Government's sovereign or governmental powers, excluding receipts offset against outlays. These collections, also called governmental receipts, consist mainly of tax receipts (including social insurance taxes), receipts from court fines, certain licenses, and deposits of earnings by the Federal Reserve System. Refunds of receipts are treated as deductions from gross receipts.

Offsetting collections are from other Government accounts or the public that are of a business-type or market-oriented nature. They are classified into two major categories: (1) offsetting collections credited to appropriations or fund accounts, and (2) offsetting receipts (i.e., amounts deposited in receipt accounts). Collections credited to appropriation or fund accounts normally can be used without appropriation action by Congress. These occur in two instances: (1) when authorized by law, amounts collected for materials or services are treated as reimbursements to appropriations and (2) in the three types of revolving funds (public enterprise, intra governmental, and trust); collections are netted against spending, and outlays are reported as the net amount.

Offsetting receipts in receipt accounts cannot be used without being appropriated. They are subdivided into two categories: (1) proprietary receipts - these collections are from the public and they are offset against outlays by agency and by function, and (2) intra governmental funds - these are payments into receipt accounts from Governmental appropriation or fund accounts. The transactions may be intrabudgetary when the payment and receipt both occur within the budget or from receipts from off-budget Federal entities in those cases where payment is made by a Federal entity whose budget authority and outlays are excluded from the budget totals.

Intrabudgetary transactions are subdivided into three categories: (1) interfund transactions, where the payments are from one fund group (either Federal funds or trust funds) to a receipt account in the other fund group; (2) Federal intrafund transactions, where the payments and receipts both occur within the Federal fund group; and (3) trust intrafund transactions, where the payments and receipts both occur within the trust fund group.

Offsetting receipts are generally deducted from budget authority and outlays by function, by subfunction, or by agency. There are four types of receipts, however, that are deducted from budget totals as undistributed offsetting receipts. They are: (1) agencies' payments (including payments by off-budget Federal entities) as employers into employees retirement funds, (2) interest received by trust funds, (3) rents and royalties on the Outer Continental Shelf lands, and (4) other interest (i.e., interest collected on Outer Continental Shelf money in deposit funds when such money is transferred into the budget).

#### 3. Notes on Outlays

Outlays are generally accounted for on the basis of checks issued, electronic funds transferred, or cash payments made. Certain outlays do not require issuance of cash or checks. An example is charges made against appropriations for that part of employees' salaries withheld for taxes or savings bond allotments - these are counted as payments to the employee and credits for whatever purpose the money was withheld. Outlays are stated net of offsetting collections (including receipts of revolving and management funds) and of refunds. Interest on the public debt (public issues) is recognized on the accrual basis. Federal credit programs subject to the Federal Credit Reform Act of 1990 use the cash

basis of accounting and are divided into two components. The portion of the credit activities that involve a cost to the Government (mainly subsidies) is included within the budget program accounts. The remaining portion of the credit activities are in non-budget financing accounts. Outlays of off-budget Federal entities are excluded by law from budget totals. However, they are shown separately and combined with the on-budget outlays to display total Federal outlays.

#### 4. Processing

The data on payments and collections are reported by account symbol into the central accounting system. In turn, the data are extracted from this system for use in the preparation of the MTS.

There are two major checks which are conducted to assure consistency of the data reported:

- 1. Verification of payment data. The monthly payment activity reported by Federal entities on the Statements of Transactions is compared to the payment activity of Federal entities as reported by disbursing officers.
- 2. Verification of collection data. Reported collections appearing on Statements of Transactions are compared to deposits as reported by Federal Reserve Banks.

### 5. Other Sources of Information About Federal Government Financial Activities

- A Glossary of Terms Used in the Federal Budget Process, 2005 (Available from the U.S. Government Accountability Office, at calling 202-512-6000. This glossary provides a basic reference document of standardized definitions of terms used by the Federal Government in the budget making process).
- Daily Treasury Statement (Available on the internet at https://fiscaldata.treasury.gov/datasets/daily-treasury-statement/ operating-cash-balance). The Daily Treasury Statement is published each working day of the Federal Government and provides data on the cash and debt operations of the Treasury.
- Monthly Statement of the Public Debt of the United States (Available
  on the internet at https://fiscaldata.treasury.gov/datasets/
  monthly-statement-public-debt/summary-of-treasury-securitiesoutstanding). This publication provides detailed information
  concerning the public debt.
- Treasury Bulletin (Available from GPO, Washington, D.C. 20401 on a subscription or single copy and on the internet at https://www.fiscal.treasury.gov/reports-statements/treasurybulletin/). Quarterly, contains a mix of narrative, tables, and charts on Treasury issues, Federal financial operations, international statistics, and special reports.
- Budget of the United States Government, Fiscal Year 20\_\_ (Available from GPO, Washington, D.C. 20401 on a subscription basis only and on the internet at https://www.govinfo.gov/app/collection/budget).
   This publication is a single volume which provides budget information and contains:
  - Appendix, The Budget of the United States Government, FY 20  $\,$
  - The United States Budget in Brief, FY 20
  - Analytical Perspectives
  - Historical Tables
- Combined Statement of Receipts, Outlays, and Balances of the United States Government (Available from Bureau of the Fiscal Service, U.S. Department of Treasury, Washington, D.C. 20227 and on the internet at https://www.fiscal.treasury.gov/reportsstatements/combined-statement/). This report includes budgetary results at the summary level and presents individual receipt and appropriation accounts at the detail level.

#### **Scheduled Release**

The release date for the March 2024 Statement will be 2:00 p.m. EST April 10, 2024.

Internet service subscribers can access the current issue of the Monthly Treasury Statement through the Bureau of the Fiscal Service's website:

 $http://www.fiscal.treasury.gov/fsreports/rpt/mthTreasStmt/mthTreasStmt\_home.htm$