
Monthly Treasury Statement

Receipts and Outlays of the United States Government

For Fiscal Year 2025 Through January 31, 2025, and Other Periods





<u>Highlight</u>

Outlays for military active duty and retirement, veterans benefits, Supplemental Security Income accelerated into December, because January 1, 2025, the normal payment date, fell on a non-business day.

Outlays for military active duty and retirement, veterans benefits, Supplemental Security Income, and Medicare payments to health maintenance organizations and prescription drug plans accelerated into January, because February 1, 2025, the normal payment date, fell on a non-business day.

Contents

| Summary | Page 5 |
|--|---------|
| Receipts | Page 10 |
| Outlays | Page 11 |
| Means of Financing | |
| Receipts/Outlays by Month | |
| Federal Trust Funds/ Securities | Page 37 |
| Receipts by Source/Outlays by Function | |
| Explanatory Notes | Page 39 |

Introduction

The Monthly Treasury Statement of Receipts and Outlays of the United States Government (MTS) is prepared by the Bureau of the Fiscal Service, Department of the Treasury and, after approval by the Fiscal Assistant Secretary of the Treasury, is normally released on the 8th workday of the month following the reporting month. The publication is based on data provided by Federal entities, disbursing officers, and Federal Reserve banks.

AUDIENCE

The *MTS* is published to meet the needs of those responsible for or interested in the cash position of the Treasury, those who are responsible or interested in the Government's budget results; and individuals and businesses whose operations depend upon or are related to the Government's financial operations.

DISCLOSURE STATEMENT

This statement summarizes the financial activities of the Federal Government and off-budget Federal entities conducted in accordance with the Budget of the U.S. Government, i.e., receipts and outlays of funds, the surplus or deficit, and the means of financing the deficit or disposing of the surplus. Information is presented on a modified cash basis; receipts are accounted for on the basis of collections; refunds of receipts are treated as deductions from gross receipts; revolving and management fund receipts, reimbursements and refunds of monies previously expended are treated as deductions from gross outlays; and interest on the public debt (public issues) is recognized on the accrual basis. Major information sources include accounting data reported by Federal entities, disbursing officers, and Federal Reserve banks.

TRIAD OF PUBLICATIONS

The *MTS* is part of a triad of Treasury financial reports. The *Daily Treasury Statement* is published each working day of the Federal Government. It provides data on the cash and debt operations of the Treasury based upon reporting of the Treasury account balances by Federal Reserve banks. The *MTS* is a report of Government receipts and outlays, based on agency reporting. The *Combined Statement of Receipts, Outlays, and Balances of the United States Government* is the official publication of the detailed receipts and outlays of the Government. It is published annually in accordance with legislative mandates given to the Secretary of the Treasury.

DATA SOURCES AND INFORMATION

The Explanatory Notes section of this publication provides information concerning the flow of data into the *MTS* and sources of information relevant to the *MTS*.

Figure 1. Receipts, Outlays, and Surplus/Deficit for January 2025

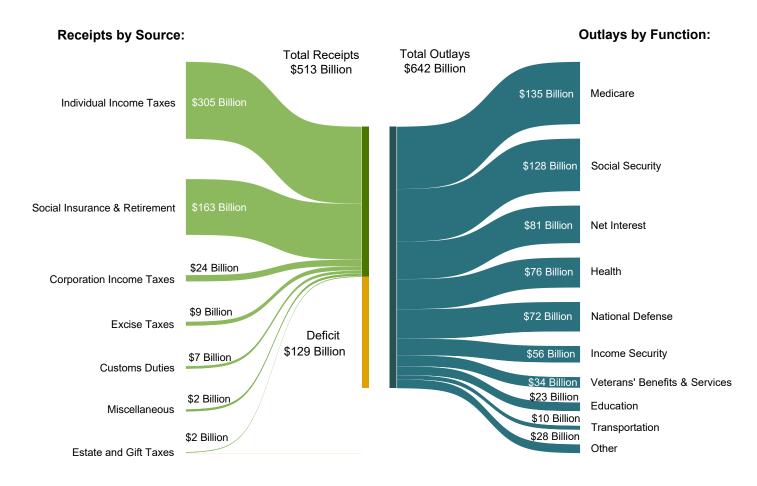
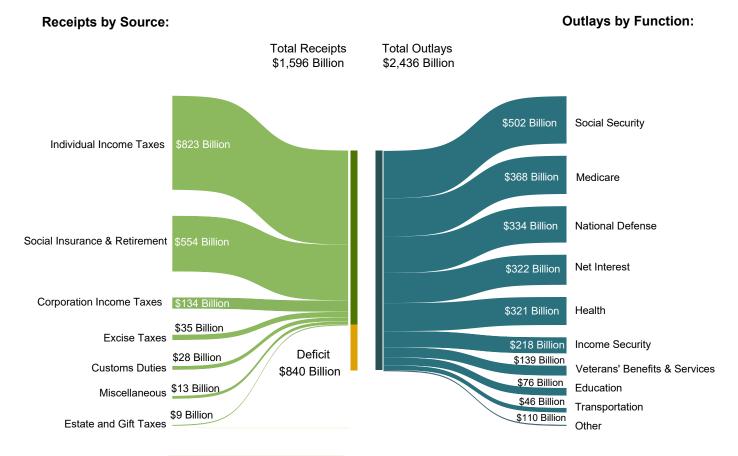


Figure 2. Cumulative Receipts, Outlays, and Surplus/Deficit through Fiscal Year 2025



4

Table 1. Summary of Receipts, Outlays, and the Deficit/Surplus of the U.S. Government, Fiscal Years 2024 and 2025, by Month

| | [\$ millions] | | |
|--------------|---------------|-----------|---------------------|
| Period | Receipts | Outlays | Deficit/Surplus (-) |
| FY 2024 | | | |
| October | 403,434 | 469,997 | 66,564 |
| November | 274,830 | 588,842 | 314,012 |
| December | 429,311 | 558,665 | 129,354 |
| January | 477,320 | 499,250 | 21,930 |
| February | 271,126 | 567,401 | 296,275 |
| March | 332,079 | 568,635 | 236,556 |
| April | 776,198 | 566,669 | -209,529 |
| May | 323,647 | 670,778 | 347,131 |
| June | 466,255 | 537,220 | 70,965 |
| July | 330,377 | 574,119 | 243,741 |
| August | 306,540 | 686,620 | 380,080 |
| September | 526,988 | 462,298 | -64,690 |
| Year-to-Date | 4,918,104 | 6,750,493 | 1,832,389 |
| FY 2025 | | | |
| October | 326,770 | 584,220 | 257,450 |
| November | 301,754 | 668,517 | 366,763 |
| December | 454,415 | 541,146 | 86,732 |
| January | 513,294 | 641,935 | 128,640 |
| Year-to-Date | 1,596,234 | 2,435,818 | 839,585 |

Note: Details may not add to totals due to rounding.

Table 2. Summary of Budget and Off-Budget Results and Financing of the U.S. Government, January 2025 and Other Periods

| Classification | This Month | Current Fiscal Year to Date | Budget Estimates Full Fiscal Year ¹ | Comparable Prior Period Year to Date (2024) | Budget Estimates Next Fiscal Year (2026) ¹ |
|---|---------------|-----------------------------------|--|--|--|
| Fotal On-Budget and Off-Budget Results: | | | | | |
| Total Receipts | 513,294 | 1,596,234 | 5,561,646 | 1,584,894 | 6,011,381 |
| On-Budget Receipts | 392,261 | 1,194,063 | 4,255,251 | 1,196,269 | 4,644,964 |
| Off-Budget Receipts | 121,033 | 402,171 | 1,306,395 | 388,625 | 1,366,417 |
| Total Outlays | 641,935 | 2,435,818 | 7,439,295 | 2,116,754 | 7,612,734 |
| On-Budget Outlays | 530,261 | 2,005,934 | 6,035,465 | 1,712,406 | 6,124,968 |
| Off-Budget Outlays | 111,673 | 429,884 | 1,403,830 | 404,348 | 1,487,766 |
| Total Surplus (+) or Deficit (-) | -128,640 | -839,585 | -1,877,649 | -531,860 | -1,601,353 |
| On-Budget Surplus (+) or Deficit (-) | -138,000 | -811,871 | -1,780,214 | -516,137 | -1,480,004 |
| Off-Budget Surplus (+) or Deficit (-) | +9,360 | -27,713 | -97,435 | -15,723 | -121,349 |
| Total On-Budget and Off-Budget Financing | 128,640 | 839,585 | 1,877,649 | 531,860 | 1,601,353 |
| Means of Financing: | | | | | |
| Borrowing from the Public | 70,451 | 602,188 | 1,901,128 | 725,066 | 1,695,149 |
| Reduction of Operating Cash, Increase (-) | -71,133 | 92,700 | | -208,592 | |
| By Other Means | 129,322 | 144,697 | -23,479 | 15,385 | -93,796 |

1 These estimates are based on the FY 2025 Mid-Session Review, released by the Office of Management and Budget on July 19, 2024.

Note: Details may not add to totals due to rounding.

... No Transactions

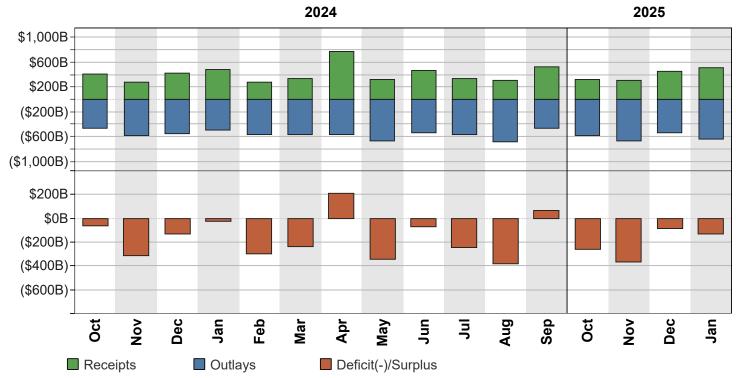
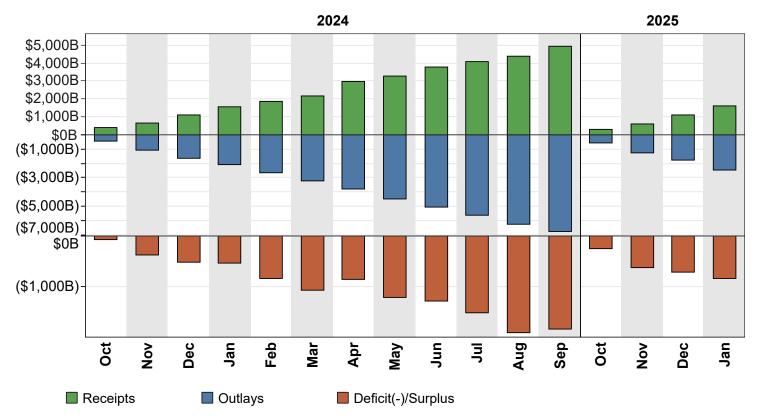


Figure 3. Monthly Receipts, Outlays, and Budget Deficit/Surplus of the U.S. Government, Fiscal Years 2024 and 2025

Figure 4. Monthly Receipts, Outlays, and Budget Deficit/Surplus of the U.S. Government, Cumulative, Fiscal Years 2024 and 2025





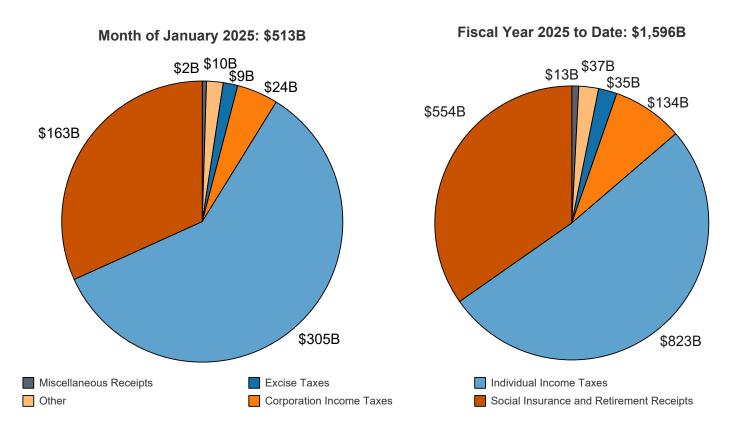
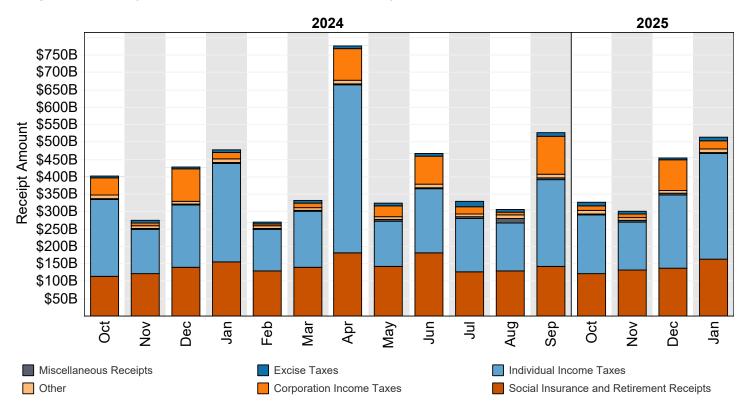
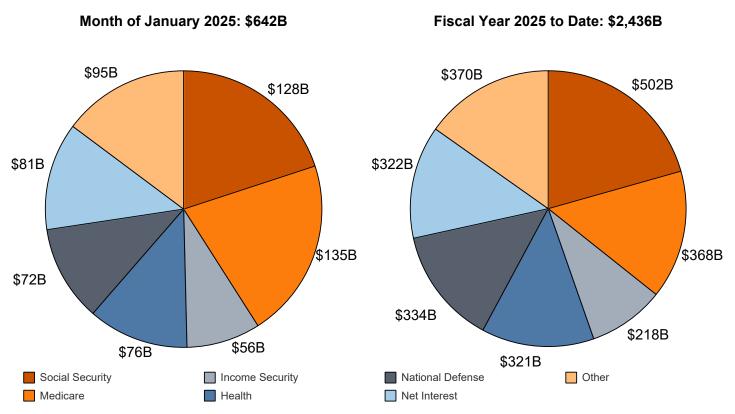


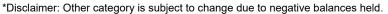
Figure 6. Monthly Receipts of the U.S. Government, by Source, Fiscal Years 2024 and 2025



"Other" Includes: Customs Duties and Estate and Gift Taxes *Disclaimer: Other category is subject to change due to negative balances held. Note: Details may not add to totals due to rounding







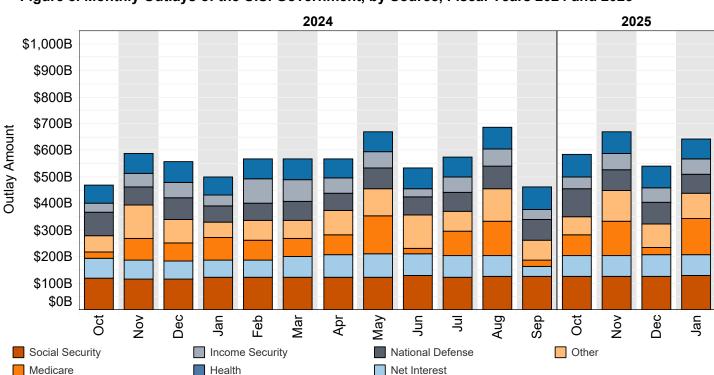


Figure 8. Monthly Outlays of the U.S. Government, by Source, Fiscal Years 2024 and 2025

"Other" Includes: Administration of Justice, Agriculture, Community and Regional Development, Education, Training, Employment, and Social Services, Energy, General Government, General Science, Space, and Technology, International Affairs, Natural Resources and Environment, Transportation, Undistributed Offsetting Receipts, Veterans' Benefits and Services. Note: Details may not add to totals due to rounding

Table 3. Summary of Receipts and Outlays of the U.S. Government, January 2025 and Other Periods

[\$ millions]

| | [\$ millions] | | | - |
|--|---------------|-----------------------------------|--|---|
| Classification | This Month | Current Fiscal Year to Date | Comparable Prior Period Year to Date | Budget Estimates Full Fiscal Year ¹ |
| Budget Receipts | | | | |
| Individual Income Taxes | 305,135 | 823,315 | 807,588 | 2,686,312 |
| Corporation Income Taxes | 24,436 | 133,917 | 169,577 | 702,522 |
| Social Insurance and Retirement Receipts: | | | | |
| Employment and General Retirement (Off-Budget) | 121,033 | 402,171 | 388,625 | 1,306,395 |
| Employment and General Retirement (On-Budget) | 36,113 | 137,873 | 132,198 | 552,154 |
| Unemployment Insurance | 4,971 | 11,103 | 10,475 | 52,876 |
| Other Retirement | 842 | 2,853 | 2,415 | 8,182 |
| Excise Taxes | 8,516 | 34,958 | 28,532 | 115,950 |
| Estate and Gift Taxes | 2,432 | 9,092 | 11,509 | 37,018 |
| Customs Duties | 7,341 | 28,165 | 25,420 | 63,276 |
| Miscellaneous Receipts | 2,475 | 12,787 | 8,554 | 36,961 |
| Total Receipts | 513,294 | 1,596,234 | 1,584,894 | 5,561,646 |
| (On-Budget) | 392,261 | 1,194,063 | 1,196,269 | 4,255,251 |
| (Off-Budget) | 121,033 | 402,171 | 388,625 | 1,306,395 |
| udget Outlays | | | | |
| _egislative Branch | 604 | 2,382 | 2,281 | 7,636 |
| Judicial Branch | 983 | 3,328 | 3,038 | 10,348 |
| Department of Agriculture | 19,300 | 87,139 | 80,204 | 228,347 |
| Department of Commerce | 2,834 | 9,317 | 4,371 | 33,523 |
| Department of DefenseMilitary Programs | 67,956 | 318,219 | 282,778 | 879,758 |
| Department of Education | 19,987 | 62,640 | 57,307 | 157,959 |
| Department of Energy | 4,874 | 18,789 | 16,009 | 63,466 |
| Department of Health and Human Services | 204,731 | 657,042 | 522,871 | 1,868,528 |
| Department of Homeland Security | 9,735 | 41,135 | 28,711 | 88,192 |
| Department of Housing and Urban Development | 4,749 | 22,410 | 21,593 | 77,742 |
| Department of the Interior | 2,636 | 8,361 | 5,977 | 22,757 |
| Department of Justice | 3,667 | 14,432 | 14,333 | 50,967 |
| Department of Labor | 6,181 | 18,016 | 13,901 | 62,477 |
| Department of State | 2,418 | 11,758 | 11,214 | 37,623 |
| Department of Transportation | 8,785 | 39,149 | 34,426 | 130,604 |
| Department of the Treasury: | | | | |
| Interest on Treasury Debt Securities (Gross) | 83,821 | 392,174 | 357,207 | 1,218,526 |
| Other | 15,166 | 61,505 | 43,905 | 417,012 |
| Department of Veterans Affairs | 33,558 | 138,677 | 94,859 | 388,623 |
| Corps of Engineers | 730 | 4,740 | 4,009 | 7,812 |
| Other Defense Civil Programs | 7,780 | 34,655 | 19,861 | 79,245 |
| Environmental Protection Agency | 1,930 | 25,847 | 4,144 | 39,669 |
| Executive Office of the President | 57 | 184 | 184 | 603 |
| General Services Administration | 50 | 209 | -130 | 2,434 |
| nternational Assistance Programs | 587 | 8,448 | 11,030 | 45,189 |
| National Aeronautics and Space Administration | 1,674 | 8,445 | 8,538 | 24,707 |
| National Science Foundation | 587 | 2,912 | 2,744 | 10,658 |
| Office of Personnel Management | 10,375 | 43,902 | 43,228 | 132,456 |
| Small Business Administration | 462 | 769 | 661 | 1,610 |
| Social Security Administration | 133,599 | 528,734 | 487,417 | 1,628,325 |
| ndependent Agencies | 5,218 | 7,754 | 74,374 | 3,437 |
| Allowances | ····· | | | 38,752 |
| Indistributed Offsetting Receipts: | | | | |
| Interest | -2,695 | -65,877 | -67,299 | -169,803 |
| Other | -10,405 | -71,374 | -66,993 | -149,887 |
| Total Outlays | 641,935 | 2,435,818 | 2,116,754 | 7,439,295 |
| (On-Budget) | 530,261 | 2,005,934 | 1,712,406 | 6,035,465 |
| (Off-Budget) | 111,673 | 429,884 | 404,348 | 1,403,830 |
| Surplus (+) or Deficit (-) | -128,640 | -839,585 | -531,860 | -1,877,649 |
| (On-Budget) | -138,000 | -811,871 | -516,137 | -1,780,214 |
| (Off-Budget) | +9,360 | -27,713 | -15,723 | -97,435 |
| | | | | |

1 These estimates are based on the FY 2025 Mid-Session Review, released by the Office of Management and Budget on July 19, 2024.

Note: Details may not add to totals due to rounding.

... No Transactions

Table 4. Receipts of the U.S. Government, January 2025 and Other Periods

| | L | This Month | | Current | Fiscal Year | to Date | Prior Fiscal Year to Date | | | |
|--|-------------------|---------------------|--------------------|------------------------|---------------------|------------------------|---------------------------|---------------------|--------------------|--|
| Classification | Gross Receipts | Refunds (Deduct) | Receipts | Gross Receipts | Refunds (Deduct) | Receipts | Gross Receipts | Refunds (Deduct) | Receipts | |
| Individual Income Taxes | | | | | | | | | | |
| Withheld | 177,006 | | | 659,216 | | | 610,033 | | | |
| Presidential Election Campaign Fund | (**) | | | 2 | | | 2 | | | |
| Other | 130,842 | | | 210,103 | | | 245,282 | | | |
| Total Individual Income Taxes | 307,849 | 2,714 | 305,135 | 869,320 | 46,005 | 823,315 | 855,317 | 47,728 | 807,58 | |
| Corporation Income Taxes | 25,552 | 1,116 | 24,436 | 145,903 | 11,986 | 133,917 | 183,071 | 13,494 | 169,57 | |
| Social Insurance and Retirement Receipts: | | | | | | | | | | |
| Employment and General Retirement: | | | | | | | | | | |
| Federal Old-Age and Survivors Insurance Trust Fund: | | | | | | | | | | |
| Federal Insurance Contributions Act Taxes | 94,341 | | 94,341 | 335,715 | | 335,715 | 314,787 | | 314,78 | |
| Self-Employment Contributions Act Taxes | 9,123 | | 9,123 | 10,368 | | 10,368 | 10,258 | | 10,25 | |
| Adjustments Attributable to Prior Years-FICA | | | | -5,355 | | -5,355 | 4,315 | | 4,31 | |
| Adjustments Attrbutable to Prior Years-SECA | | | | 3,060 | | 3,060 | 2,840 | | 2,84 | |
| Total Federal Old-Age and Survivors Insurance Trust Fund | 103,464 | | 103,464 | 343,787 | | 343,787 | 332,199 | | 332,19 | |
| Federal Disability Insurance Trust Fund: | | | | | | | | | | |
| Federal Insurance Contributions Act Taxes | 16,020 | | 16,020 | 57,008 | | 57,008 | 53,455 | | 53,45 | |
| Self-Employment Contributions Act Taxes | 1,549 | | 1,549 | 1,761 | | 1,761 | 1,742 | | 1,74 | |
| Adjustments Attributable to Prior Years-FICA | | | | -908 | | -908 | 738 | | 73 | |
| Adjustments Attributable to Prior Years-SECA | | | | 522 | | 522 | 491 | | 49 | |
| Total Federal Disability Insurance Trust Fund | 17,569 | | 17,569 | 58,383 | | 58,383 | 56,426 | | 56,42 | |
| Federal Hospital Insurance Trust Fund: | | | | | | | | | | |
| Federal Insurance Contributions Act Taxes | 31,497 | | 31,497 | 129,657 | | 129,657 | 120,865 | | 120,86 | |
| Self-Employment Contributions Act Taxes | 4,016 | | 4,016 | 4,608 | | 4,608 | 4,731 | | 4,73 | |
| Adjustments Attributable to Prior Years-FICA | | | | -679 | | -679 | 1,868 | | 1,86 | |
| Adjustments Attributable to Prior Years-SECA | | | | 2,005 | | 2,005 | 2,694 | | 2,69 | |
| Total Federal Hospital Insurance Trust Fund | 35,513 | | 35,513 | 135,591 | | 135,591 | 130,158 | | 130,15 | |
| Railroad Retirement: | | | | | | | | | | |
| Rail Pension and Supplemental Annuity | 344 | (**) | 344 | 1,209 | -1 | 1,210 | 1,053 | 2 | 1,05 | |
| Social Security Equivalent Account | 256 | (**) | 256 | 1,071 | -1 | 1,071 | 992 | 3 | 98 | |
| Total Employment and General Retirement | 157,146 | (**) | 157,146 | 540,042 | -1 | 540,044 | 520,829 | 5 | 520,82 | |
| Unemployment Insurance: | | | | ; | | | | | | |
| Deposits by States | 2,239 | | 2,239 | 7,661 | | 7,661 | 7,948 | | 7,94 | |
| Federal Unemployment Taxes | 2,735 | | 2,724 | 3,449 | | | | | 2,38 | |
| Railroad Unemployment Taxes | 8 | | , 8 | | | 17 | | | 14 | |
| Total Unemployment Insurance | 4,983 | | 4,971 | 11,127 | | | 10,484 | | 10,47 | |
| Other Retirement: | | ; | | | | | | : | | |
| Federal Employees' RetirementEmployee Share | 839 | | 839 | 2,846 | | 2,846 | 2,408 | | 2,40 | |
| Non-Federal Employees Retirement | 3 | | 3 | | | 2,010 | | | _, | |
| Total Other Retirement | 842 | | 842 | 2,853 | | 2,853 | 2,415 | | 2,4 | |
| Total Social Insurance and Retirement Receipts | 162,971 | | 162,960 | 554,022 | 22 | | | | 533,7 | |
| Excise Taxes: | 102,371 | | 102,500 | 004,02Z | | 334,000 | 000,121 | | 000,1 | |
| Excise Taxes: Miscellaneous Excise Taxes | 2 0 2 7 | /10 | 3 517 | 17 771 | 2 / 21 | 15 200 | 10 090 | 1,716 | 10.54 | |
| Airport and Airway Trust Fund | 3,927 1,121 | | 3,517 1,121 | 17,771 4,590 | 2,481 | 15,290 4,590 | | | 10,56 5,77 | |
| Highway Trust Fund | 3,880 | | | 15,073 | | 4,390 | | 104 | 12,10 | |
| Black Lung Disability Trust Fund | 28 | | 28 | | | 14,909 | | | 12,10 | |
| Total Excise Taxes | 8,955 | | | 37,543 | | 34,958 | | | 28,53 | |
| | | | | | | | | | | |
| Estate and Gift Taxes | 2,444 | | - | 9,290 | | 9,092 | | | 11,50 | |
| Customs Duties | 7,880 | 539 | 7,341 | 30,589 | 2,424 | 28,165 | 27,391 | 1,971 | 25,42 | |
| Miscellaneous Receipts: | | | | | | | | | | |
| Deposit of Earnings, Federal Reserve System | 324 | | 324 | 1,268 | | 1,268 | | | 66 | |
| Universal Service Fund | 685 | | | 2,804 | | 2,804 | | | 2,75 | |
| All Other | 1,468 | | | 8,720 | | 8,715 | | | 5,13 | |
| | 2,477 | 2 | 2,475 | 12,791 | 5 | 12,787 | 8,562 | 7 | 8,5 | |
| Total Miscellaneous Receipts | , | | | | | | | | | |
| Total Miscellaneous Receipts Total Receipts | 518,128 | 4,834 | 513,294 | 1,659,460 | 63,226 | 1,596,234 | 1,650,262 | 65,368 | 1,584,89 | |
| • | | | 513,294 392,261 | 1,659,460 1,257,289 | | 1,596,234 1,194,063 | | | 1,584,8 1,196,2 | |

Note: Details may not add to totals due to rounding.

(**) Less than absolute value of \$500,000

... No Transactions

| | | This Month | | Current | Fiscal Year | to Date | Prior | o Date | |
|--|------------------|------------------------|---------|------------------|------------------------|---------|------------------|------------------------|---------|
| Classification | Gross Outlays | Applicable Receipts | Outlays | Gross Outlays | Applicable Receipts | Outlays | Gross Outlays | Applicable Receipts | Outlays |
| egislative Branch: | • | | | | | | | | |
| Senate | 116 | 6 (**) | 116 | 447 | · 1 | 446 | 405 | i 1 | 4 |
| House of Representatives | 175 | 5 1 | 174 | 709 | 2 | 707 | 697 | 2 | 6 |
| Joint Items | 2 | 2 | 2 | 8 | | 8 | 7 | · | |
| Capitol Police | 63 | 3 | 63 | 254 | · | 254 | 235 | i | : |
| Congressional Budget Office | 5 | | 5 | 22 | | 22 | 22 | | |
| Architect of the Capitol | 72 | 2 (**) | 71 | 289 | 2 | 286 | 279 | 2 | : |
| Library of Congress | 77 | | 76 | 287 | · 4 | 283 | 288 | 3 | |
| Government Publishing Office | 20 | . , | 20 | 73 | | 73 | | | |
| Government Accountability Office | 64 | | 64 | | | 262 | | | |
| United States Tax Court | 7 | | 7 | | | 23 | | | |
| Other Legislative Branch Agencies | 7 | | 7 | 32 | | 32 | | | |
| Proprietary Receipts from the Public | | | -1 | | 40 | -10 | | 0 | |
| Intrabudgetary Transactions | (**) | | (**) | -3 | | -10 | | | |
| TotalLegislative Branch | 607 | | | | | | | | 2, |
| - | | J | 004 | 2,401 | 19 | 2,302 | 2,291 | 10 | ۷, |
| udicial Branch: | | | | | | | | | |
| Supreme Court of the United States | 17 | · | 17 | 51 | | 51 | 46 | ; | |
| Courts of Appeals, District Courts, and Other Judicial | | | | | | | | | |
| Services | 968 | | 968 | 3,202 | | 3,202 | | | 2, |
| Other | 127 | · | 127 | 298 | | 298 | 256 | ; | |
| Proprietary Receipts from the Public | | 7 | 7 | | 35 | -35 | | . 44 | |
| Intrabudgetary Transactions | -136 | ; | -136 | -187 | · | -187 | -64 | · | |
| TotalJudicial Branch | 976 | -7 | 983 | 3,363 | 35 | 3,328 | 3,082 | 44 | 3, |
| epartment of Agriculture: | | : | | | | | | : | |
| Agricultural Research Service | 149 |) | 149 | 614 | · | 614 | 631 | | |
| National Institute of Food and Agriculture: | | | | 0 | | 0 | | | |
| Research and Education Activities | 86 | | 86 | 368 | | 368 | 313 | | |
| | | | | | | | | | |
| Extension Activities | 50 | | 50 | 206 | | 206 | | | : |
| Other | 13 | | 13 | 55 | | 55 | | | |
| Animal and Plant Health Inspection Service | 207 | | 207 | 663 | | 663 | | | |
| Food Safety and Inspection Service | 93 | | 93 | 343 | | 343 | | | |
| Agricultural Marketing Service | 246 | 67 | 240 | 1,044 | 17 | 1,027 | 1,167 | ′ 12 | 1, |
| Risk Management Agency: | | | | | | | | | |
| Administrative and Operating Expenses | 5 | ; | 5 | 22 | | 22 | 24 | | |
| Federal Crop Insurance Corporation Fund | 2,322 | 2 22 | 2,300 | 12,163 | 578 | 11,585 | 12,352 | 5,406 | 6,9 |
| Farm Service Agency: | | | | | | | | | |
| Salaries and Expenses | 44 | ۰ | 44 | 323 | | 323 | 348 | | : |
| USDA Supplemental Assistance | (**) | | (**) | (**) | | (**) | | | |
| Agricultural Disaster Relief Fund | (**) | | (**) | (**) | | (**) | | | |
| Commodity Credit Corporation | 1,164 | | | 9,288 | | 7,979 | | | 7. |
| Tobacco Trust Fund | (**) | | (**) | (**) | | (**) | | | |
| | 137 | | | | | | | | |
| Agricultural Credit Insurance Fund | | | | 297 | | | | | |
| Other | 364 | | 364 | 411 | | 411 | | | - |
| TotalFarm Service Agency | 1,709 | 483 | 1,226 | 10,320 | 1,317 | 9,003 | 9,717 | 1,142 | 8, |
| Natural Resources Conservation Service: | | | | | | | | | |
| Conservation Operations | 100 |) | 100 | 431 | | 431 | 339 |) | |
| Farm Security and Rural Investment Programs | 404 | ۱ | 404 | 1,868 | | 1,868 | 1,533 | | 1, |
| Other | 39 | | 00 | 133 | | 133 | 126 | | |
| Rural Development | 56 | | 56 | 28 | | 28 | | | |
| Rural Housing Service: | | | | | | | | | |
| Rural Housing Insurance Fund | 15 | 5 -1 | 16 | 242 | 70 | 171 | 210 | 156 | |
| Rental Assistance Program | 150 | | | 563 | | 563 | | | |
| Other | 32 | | 32 | | | 135 | | | |
| Rural Utilities Service: | | | 52 | 100 | | 100 | 120 | | |
| Rural Electrification and Telecommunications Fund | 3 | 2 (**) | 3 | 30 | 7 | 23 | 55 | i 148 | |
| | | . , | | | | | | | |
| Other | 76 | , | | | | | | | |
| Foreign Agricultural Service | 87 | | 87 | 663 | | 663 | 784 | | |
| Food and Nutrition Service: | | | | | | | | | |
| Supplemental Nutrition Assistance Program | 9,200 |) | 9,200 | 37,067 | · · · · · | 37,067 | 36,602 | | 36, |
| Child Nutrition Programs | 3,499 |) | 3,499 | 12,612 | | 12,612 | 11,532 | | 11, |
| Special Supplemental Nutrition Program for Women, | | | | | | | | | |
| Infants, and Children (WIC) | 854 | ۰ | 854 | 2,834 | · | 2,834 | 2,291 | | 2, |
| Other | 55 | | 55 | | | 215 | | | _, |
| | 13,608 | | 13,608 | 52,728 | | 52,728 | | | 50, |

| | | [\$ million This Month | | Current | Fiscal Year | to Date | Prior Fiscal Year to | | Date |
|--|------------------|---------------------------|---------|------------------|------------------------|---------|----------------------|------------------------|---------|
| Classification | Gross Outlays | Applicable Receipts | Outlays | Gross Outlays | Applicable Receipts | Outlays | Gross Outlays | Applicable Receipts | Outlays |
| Department of Agriculture: - Continued | 1 | 1 1 | I | | | | | 1 1 | |
| Forest Service: | | | | | | | | | |
| National Forest System | 182 | | 182 | 786 | ; | 786 | 916 | 6 | 91 |
| Capital Improvement and Maintenance | 24 | · | 24 | 118 | | 118 | 90 |) | g |
| Wildland Fire Management | 233 | ۰۰۰۰۰ I | 233 | 2,203 | | 2,203 | 1,427 | 7 | 1,42 |
| Forest Service Permanent Appropriations | 19 |) | 19 | | | 83 | 73 | 3 | 7 |
| Other | 155 | | 155 | 811 | | 811 | 838 | | 83 |
| TotalForest Service | 614 | | 614 | 4,001 | | 4,001 | 3,344 | ۰ | 3,34 |
| Other | 329 | (**) | 329 | 1,892 | . (**) | 1,892 | 4,065 | 5 25 | 4,04 |
| Proprietary Receipts from the Public | (**) | 529 | -528 | | . 853 | -853 | (**) |) 625 | -62 |
| Intrabudgetary Transactions | -51 | | -51 | 1,055 | | 1,055 | 26 | <u> </u> | 2 |
| TotalDepartment of Agriculture | 20,343 | 1,042 | 19,300 | 89,989 | 2,849 | 87,139 | 87,726 | 5 7,522 | 80,20 |
| Department of Commerce: | | | | | | | | | |
| Economic Development Administration | 91 | | 91 | 343 | · | 343 | 264 | 1 | 26 |
| Bureau of the Census | 117 | | 117 | 470 | | 470 | 473 | | 47 |
| International Trade Administration | 40 |) | 40 | 177 | · | 177 | 193 | 3 | 19 |
| National Oceanic and Atmospheric Administration | 861 | 1 | 860 | 2,988 | 4 | 2,984 | 1,993 | 3 4 | 1,98 |
| National Institute of Standards and Technology | 1,908 | · | 1,908 | 4,943 | | 4,943 | 511 | 1 | 51 |
| National Telecommunications and Information Administration | 202 | 267 | -65 | 720 | 267 | 454 | 613 | 3 (**) | 61 |
| Other | -98 | 5 5 | -103 | 55 | 5 24 | 32 | 312 | 2 21 | 29 |
| Proprietary Receipts from the Public | | . 13 | -13 | | . 85 | -85 | | 38 | 3 |
| Intrabudgetary Transactions | 1 | | 1 | 1 | | 1 | (**) | | (* |
| Offsetting Governmental Receipts | <u> </u> | | (**) | | | | | | (* |
| TotalDepartment of Commerce | 3,120 | 286 | 2,834 | 9,697 | 381 | 9,317 | 4,358 | 3 -13 | 4,37 |
| Department of DefenseMilitary Programs: Military Personnel: | | | | | | | | | |
| Department of the Army | 5,303 | l | 5,303 | 27,559 | | 27,559 | 23,374 | 1 | 23,37 |
| Department of the Navy | 4,928 | | 4,928 | | | 24,103 | | | 19,77 |
| Department of the Air Force | 3,649 | | 3,649 | | | 19,374 | | | 14,93 |
| Defense Agencies | | | | 22,588 | | 00 500 | 19,874 | | 19,87 |
| TotalMilitary Personnel | 13,880 | | 13,880 | 93,624 | | 93,624 | | | 77,96 |
| Operation and Maintenance: | -, | | -, | ,- | | /- | , | | , |
| Department of the Army | 6,036 | i | 6,036 | 25,131 | | 25,131 | 23,672 | 2 | 23,67 |
| Department of the Navy | 7,158 | | 7,158 | | | 07.400 | | | 24,72 |
| Department of the Air Force | 7,033 | | 7,033 | | | | | | 24,21 |
| Defense Agencies | 8,875 | | 8,875 | 35,323 | | | 30,317 | | 30,31 |
| TotalOperation and Maintenance | 29,101 | | 29,101 | 112,930 | | 112,930 | | | 102,92 |
| Procurement: | | | , | , | | , | , | | , |
| Department of the Army | 1,358 | | 1,358 | 9,099 | | 9,099 | 8,663 | 3 | 8,66 |
| Department of the Navy | 3,966 | | 0.000 | | | 00 500 | | | 21,89 |
| Department of the Air Force | 3,894 | | 0.004 | | | 20,958 | | | 19,77 |
| Defense Agencies | 2,592 | | 2,592 | | | 5,747 | | | 2,93 |
| TotalProcurement | 11,810 | | 44.040 | | | 50.000 | | | 53,25 |
| Research, Development, Test, and Evaluation: | - | : | | | | | | : | |
| Department of the Army | 936 | i | 936 | 5,186 | i | 5,186 | 5,961 | I | 5,96 |
| Department of the Navy | 1,774 | | | | | 0.4.47 | | | 8,07 |
| Department of the Air Force | 5,315 | | 5,315 | | | 20,475 | 18,069 | | 18,06 |
| Defense Agencies | 2,740 | | 2,740 | | | 11,722 | | | 10,87 |
| TotalResearch, Development, Test, and Evaluation | 10,765 | | 10,765 | | | 45,530 | 42,977 | | 42,97 |
| Military Construction: | | | | | | | | | |
| Department of the Army | 18 | | 18 | 948 | | 948 | 727 | 7 | 72 |
| Department of the Navy | 219 | | 219 | | | 1,266 | | | 1,41 |
| Department of the Air Force | 262 | | 000 | | | 4.000 | | | 1,06 |
| Defense Agencies | 241 | | | 964 | | 004 | | | 93 |
| TotalMilitary Construction | 740 | | 740 | | | 4,441 | 4,146 | | 4,14 |
| Family Housing: | | | | | | | | 1 | |
| Department of the Army | 57 | · | 57 | 207 | · | 207 | 170 |) | 17 |
| Department of the Navy | 27 | | 27 | | | 404 | | | 10 |
| Department of the Air Force | 27 | , | 27 | 140 | | 1/2 | 131 | | 10 |

Department of the Navy Defense Agencies:

Defense Agencies

Department of the Air Force

Revolving and Management Funds:

.....

.....

.....

27

58

3

142

74

17

.....

.....

.....

142

74

17

131

15

4

.....

.....

.....

131

15

4

27

58

3

| | | This Month | | Current | Fiscal Year | to Date | Prior Fiscal Year to Date | | | |
|--|------------------|------------------------|---------|------------------|------------------------|---------|---------------------------|------------------------|---------|--|
| Classification | Gross Outlays | Applicable Receipts | Outlays | Gross Outlays | Applicable Receipts | Outlays | Gross Outlays | Applicable Receipts | Outlays | |
| Department of DefenseMilitary Programs: - Continued | | | | | | | | | | |
| Working Capital Fund | 1,599 | | 1,599 | 3,087 | , | 3,087 | 1,611 | | 1,6 | |
| Other | 44 | | 44 | , | | 63 | 70 | | 7 - | |
| Trust Funds: | | | | | | | | | | |
| Department of the Army | 2 | | 2 | 3 | | 3 | 7 | 7 | | |
| Department of the Navy | 1 | | 1 | | | 10 | 6 | | | |
| Department of the Air Force | (**) | | (**) | | | 1 | 2 | | | |
| Defense Agencies | 46 | | 46 | | | 189 | 125 | | 1 | |
| Proprietary Receipts from the Public: | | | | | | | | | | |
| Department of the Army | | 5 | 5 | | -89 | 89 | | . 48 | - | |
| Department of the Navy | <u></u> | 24 | | | 05 | | | 74 | - | |
| Department of the Air Force | | 10 | 10 | | 00 | | | | | |
| Defense Agencies | | 153 | | | 050 | -356 | | 500 | | |
| Intrabudgetary Transactions: | | | | | | | | | | |
| Department of the Army | -1 | | -1 | -7 | · | -7 | -63 | 3 | -(| |
| Department of the Navy | -4 | | -4 | | | -20 | -15 | | | |
| Department of the Air Force | -5 | | -5 | | | -65 | 11 | | | |
| Defense Agencies | -23 | | -23 | | | -1 | 39 | | ; | |
| Offsetting Governmental Receipts: | | | 20 | • | | | | | | |
| Department of the Army | ····· | . (**) | (**) | | . (**) | (**) | | | | |
| TotalDepartment of DefenseMilitary Programs | 68,128 | | | | | 318,219 | 283,489 | | 282,7 | |
| | 00,120 | 172 | 07,950 | 310,002 | 443 | 310,219 | 203,403 | , ,,, | 202,1 | |
| Department of Education: | | | | | | | | | | |
| Office of Elementary and Secondary Education: | | | | | | | | | | |
| Accelerating Achievement and Ensuring Equity | 3,566 | | 3,566 | | | 8,120 | 6,083 | | 6,08 | |
| Impact Aid | 24 | | 24 | | | 680 | 809 | | | |
| Education Improvement Programs | 904 | | 904 | , | | 2,568 | 2,006 | | | |
| Other | 2,650 | | 2,650 | 13,199 | | 13,199 | 20,850 |) | 20,85 | |
| TotalOffice of Elementary and Secondary Education | 7,144 | | 7,144 | 24,566 | | 24,566 | 29,748 | 3 | 29,74 | |
| Office of Innovation and Improvement | 231 | | 231 | 569 | | 569 | 424 | l | 42 | |
| Office of English Language Acquisition | 117 | · | 117 | 361 | | 361 | 293 | 3 | 29 | |
| Office of Special Education and Rehabilitative Services: | | | | | | | | | | |
| Special Education | 2,784 | | 2,784 | 6,519 | | 6,519 | 5,656 | s | 5,65 | |
| Rehabilitation Services and Disability Research | 683 | | 683 | 1,792 | ! | 1,792 | 1,298 | 3 | 1,29 | |
| Special Institutions for Persons with Disabilities | 33 | ۰ | 33 | 115 | i | 115 | 104 | ۰ | 1(| |
| Office of Vocational and Adult Education | 257 | · | 257 | 857 | · | 857 | 766 | ····. | 76 | |
| Office of Postsecondary Education: | | | | | | | | | | |
| Higher Education | 618 | | 618 | 1,456 | i | 1,456 | 973 | 3 | 97 | |
| Other | 94 | | 94 | , | | 164 | 86 | | 51 | |
| TotalOffice of Postsecondary Education | 712 | | 712 | | | 1,620 | 1,059 | | 1,05 | |
| • | | | 712 | 1,020 | | 1,020 | 1,000 | () | 1,00 | |
| Office of Federal Student Aid: | 0.004 | | 0.004 | 45.000 | | 45 000 | 40.000 | | 40.00 | |
| Student Financial Assistance | 8,281 | | 8,281 | | | 15,329 | 10,606 | ` | 7/ | |
| Student Aid Administration | 211 | | 211 | | | 864 | 726 | | | |
| Federal Direct Student Loans | | | | | | 10,339 | 6,595 | | 6,59 | |
| Federal Family Education Loans | -3 | | -3 | | | -9 | -9 | | | |
| Other | | | | 18 | | 18 | 17 | | | |
| TotalOffice of Federal Student Aid | 8,489 | | 8,489 | 26,540 | | 26,540 | 17,936 | <u> </u> | 17,93 | |
| Institute of Education Sciences | 65 | | 65 | 246 | | 246 | 236 | <u> </u> | 23 | |
| Departmental Management | 53 | i | 53 | 238 | I | 238 | 221 | I | 22 | |
| Other | 10 |) | 10 | 21 | | 21 | 14 | ۱۰۰۰۰۰ I | | |
| Proprietary Receipts from the Public | | . 588 | -588 | | . 815 | -815 | | . 386 | -38 | |
| Intrabudgetary Transactions | -2 | | -2 | g |) | 9 | -60 |) | -6 | |
| TotalDepartment of Education | 20,575 | 588 | 19,987 | 63,455 | 815 | 62,640 | 57,695 | 388 | 57,30 | |
| Department of Energy: | | | -, | , | | . , | . , | | . ,- | |
| National Nuclear Security Administration: | | | | | | | | | | |
| Naval Reactors | 169 | | 169 | 649 | | 649 | 591 | | 59 | |
| | | | | | | | | | | |
| Weapons Activities | 1,631 | 1 | 1,631 | | | 6,388 | 5,898 | 1 | | |
| Defense Nuclear Nonproliferation | 224 | | 224 | | | 868 | 851 | ` | 8 | |
| Other | 43 | | 43 | 179 |) | 179 | 163 | 3 | 10 | |
| Environmental and Other Defense Activities: | | | 000 | 0.504 | | 0.504 | 0.000 | 、 、 | 0.0 | |
| Defense Environmental Cleanup | 606 | | | | | 2,501 | 2,306 | ` | | |
| Other Defense Activities | 99 | | 99 | | | 374 | 319 | | 3 | |
| Defense Nuclear Waste Disposal | (**) | | (**) | (**) | | (**) | (**) |) | (* | |
| Energy Drograms: | | | | | | | | | | |

Energy Programs:

| | | This Month | | Curren | t Fiscal Year | to Date | Prior | Prior Fiscal Year to | | |
|--|------------------|------------------------|-------------|------------------|------------------------|---------------|------------------|------------------------|---------|--|
| Classification | Gross Outlays | Applicable Receipts | Outlays | Gross Outlays | Applicable Receipts | Outlays | Gross Outlays | Applicable Receipts | Outlays | |
| Department of Energy: - Continued | | | | | | | | | | |
| Science | 788 | | 788 | 3,009 |) | 3,009 | 2,738 | 3 | 2,73 | |
| Energy Supply | 234 | · | 234 | 947 | · | 947 | 802 | 2 | 80 | |
| Energy Efficiency and Renewable Energy | 526 | i | 526 | 1,700 |) | 1,700 | 1,121 | | 1,12 | |
| Fossil Energy Research and Development | 64 | · | 64 | 309 |) | 309 | 268 | 3 | 20 | |
| Uranium Enrichment Decontamination and Decommissioning Fund | 70 |) | 70 | 289 |) | 289 | 280 |) | 28 | |
| Advanced Technology Vehicles Manufacturing Loan Program | 32 | | 32 | 65 | | 65 | 49 | | | |
| Title 17 Innovative Technology Loan Guarantee Program | -18 | | -18 | -11 | | -11 | 28 | | | |
| Other | 475 | | | 1,972 | | | 945 | | | |
| TotalEnergy Programs | 2,170 | | | 8,280 | | , | 6,231 | | | |
| Power Marketing Administration | 415 | | 57 | 1,824 | | | 2,020 | | | |
| Departmental Administration | 29 | | 29 | 193 | | 193 | 187 | | | |
| Proprietary Receipts from the Public | | 00 | -80 | | 005 | | | 000 | | |
| Intrabudgetary Transactions | -71 | | -71 | -535 | | | -562 | | | |
| TotalDepartment of Energy | 5,314 | | 4,874 | 20,721 | 1 | | 18,004 | | | |
| Department of Health and Human Services: | - , - | | 7- | - / | , | -, | -, | , | | |
| Food and Drug Administration | 432 | ! 1 | 431 | 1,091 | 3 | 1,089 | 738 | 3 2 | 73 | |
| Health Resources and Services Administration | 1,210 | | 1,210 | 5,098 | | 5,098 | 4,805 | | | |
| Indian Health Service | 1,346 | | 1,346 | 4,700 | | 4,700 | 5,077 | | 5,07 | |
| Centers for Disease Control and Prevention | 1,044 | | 1,044 | 4,136 | | 4,136 | 3,793 | 3 | 3,79 | |
| National Institutes of Health | 3,554 | | 3,554 | 15,697 | · | 15,697 | 15,102 | | 15,10 | |
| Substance Abuse and Mental Health Services Administration | 675 | i | 675 | 2,831 | | 2,831 | 3,006 | ; | 3,00 | |
| Agency for Healthcare Research and Quality | 28 | | 28 | 104 | ۰ | 104 | 121 | | 12 | |
| Centers for Medicare and Medicaid Services: | | | | | | | | | | |
| Grants to States for Medicaid | 51,220 | | 51,220 | 210,650 |) | 210,650 | 194,315 | ; | 194,31 | |
| Payments to Health Care Trust Funds | 56,318 | | 56,318 | 188,022 | 2 | 188,022 | 161,156 | i | 161,15 | |
| Children's Health Insurance Fund | 1,914 | | 1,914 | 7,440 | | 7,440 | 5,679 |) | 5,67 | |
| State Grants and Demonstrations | 76 | i <u></u> | 76 | 233 | 3 | 233 | 167 | | 16 | |
| Federal Hospital Insurance Trust Fund: | | | | | | | | | | |
| Benefit Payments | 51,668 | | 51,668 | 155,498 | | 155,498 | 123,928 | | 123,92 | |
| Administrative Expenses | 51 002 | | 324 | 1,274 | · | | 1,224 | · · · · · · | | |
| TotalFederal Hospital Insurance Trust Fund | 51,992 | | 51,992 | 156,771 | | 156,771 | 125,152 | | 125,15 | |
| Health Care Fraud and Abuse Control | 149 | | 149 | 842 | | 842 | 738 | 3 | 73 | |
| Federal Supplementary Medical Insurance Trust Fund: | | | | | | | | | | |
| Benefit Payments | 68,251 | | 68,251 | 205,841 | | 205,841 | 149,956 | | | |
| Administrative Expenses | 426 | • | 426 | 1,466 |) | 1,466 | 1,421 | | 1,42 | |
| Medicare Prescription Drugs: | 20.202 | 1 | 20.262 | 60.400 | <u>۱</u> | 62,420 | 20.050 | ` | 20.0 | |
| Benefit Payments | 30,363 | | 30,363 | 63,429 | | 63,429 | 29,950 | | 29,95 | |
| TotalFederal Supplementary Medical Insurance Trust Fund | 99,040 | | 99,040 | 270,735 | ; | 270,735 | 181,327 | , | 181,32 | |
| Other | 46 | | 46 | 6,228 | | 6,228 | 6,668 | | 6,60 | |
| TotalCenters for Medicare and Medicaid Services | 260,756 | | 260,756 | 840,921 | | 840,921 | 675,203 | | 675,20 | |
| Administration for Children and Families: | 200,750 | | 200,730 | 040,321 | | 040,321 | 075,200 | ····· | 075,20 | |
| Temporary Assistance for Needy Families | 1,559 | 1 | 1,559 | 5,650 | 1 | 5,650 | 5,963 | • | 5,96 | |
| Contingency Fund | 14 | | 1,559 | 3,030 | | | | | | |
| Payments to States for Child Support Enforcement and | -1 | · | | 0. | , | 00 | |) | _ | |
| Family Support Programs | 418 | | 418 | 1,433 | 3 | 1,433 | 1,504 | ۰ | 1,50 | |
| Low Income Home Energy Assistance | 410 | | 410 | 1,643 | | | 1,895 | | | |
| Refugee and Entrant Assistance | 529 | | 529 | 2,265 | | | 2,160 | | | |
| Child Care Entitlement to States | 405 | | 405 | 1,459 | | 4 450 | 1,115 | | | |
| Payments to States for the Child Care and Development | | | | | | | | | | |
| Block Grant | 1,031 | | 1,031 | 3,717 | · | 3,717 | 5,148 | 3 | 5,14 | |
| Social Services Block Grant | 144 | | 144 | 564 | ۰ | 564 | 526 | | | |
| Children and Families Services Programs | 1,358 | · | 1,358 | 5,175 | ; | 5,175 | 4,853 | 3 | 4,85 | |
| Payments to States for Foster Care and Adoption | 040 | , | 040 | 0.000 | , | 2 2 2 2 | 0.000 | , | 2.00 | |
| Assistance | 913 | | 913 | , | | 3,320 | 3,220 | | | |
| Other TotalAdministration for Children and Families | 35 | | 35 6,816 | 202 25,514 | | 202 25,514 | 194 26,624 | | 26,62 | |
| | | | | | | | | | · · · · | |
| Administration for Community Living | 277 | | 277 | 1,136 | | 1,136 | 927 5 442 | | | |
| Departmental Management | 883 | | 883 | | i | 4,026 | 5,442 | 2 | | |
| Other | 282 | | 282 | 1,195 | ; | 1,195 | 414 | ۰ | 4 | |

| | | This Month | | Current | Fiscal Year | to Date | Prior Fiscal Year to Dat | | |
|--|-------------------|---------------------------------------|-------------------|--------------------------|------------------------|--------------------------|--------------------------|------------------------|--------------|
| Classification | Gross Outlays | Applicable Receipts | Outlays | Gross Outlays | Applicable Receipts | Outlays | Gross Outlays | Applicable Receipts | Outlays |
| Department of Health and Human Services: - Continued | | | | | | | | | |
| Intrabudgetary Transactions: | | | | | | | | | |
| Payments for Health Insurance for the Aged: Federal Supplementary Medical Insurance Trust Fund | -48,343 | 3 | -48,343 | -180,040 | · | -180,040 | -152,983 | i | -152,98 |
| Payments for Tax and Other Credits: | 40,040 | , | +0,0+0 | 100,040 | ••••• | 100,040 | 102,000 | · | 102,00 |
| Federal Hospital Insurance Trust Fund | -7,975 | | -7,975 | -7,983 | | -7,983 | -8,174 | | -8,17 |
| Other | -310 |) | -310 | -369 | | -369 | -519 | | -51 |
| TotalDepartment of Health and Human Services | 220,675 | 15,944 | 204,731 | 718,057 | 61,015 | 657,042 | 579,577 | 56,706 | 522,87 |
| Department of Homeland Security: | | | , | , | | , | | | |
| Departmental Management and Operations | 215 | ; | 215 | 828 | | 828 | 810 |) | 81 |
| Citizenship and Immigration Services | 465 | ; | 465 | 1,883 | | 1,883 | 1,889 | | 1,88 |
| United States Secret Service | 324 | ۰ | 324 | 1,103 | | 1,103 | 1,007 | · | 1,00 |
| Transportation Security Administration | 1,311 | | 1,311 | 3,451 | | 3,451 | 3,314 | | 3,31 |
| Immigration and Customs Enforcement | 768 | | 768 | 3,152 | | 3,152 | 3,264 | | 3,26 |
| U.S. Customs and Border Protection | 1,630 | | 1,626 | 6,837 | | 6,821 | 7,380 | | 7,36 |
| United States Coast Guard | 1,159 | | 1,159 | 4,798 | | 4,798 | 4,208 | | 4,20 |
| National Protection and Programs Directorate | 233 | <u> </u> | 233 | 1,014 | | 1,014 | 988 | | 98 |
| Federal Emergency Management Agency: | | | 0.017 | 1= == = | | 17 | o == : | | |
| Disaster Relief | 3,946 | | 3,946 | 17,763 | | 17,763 | 9,774 | | 9,77 |
| National Flood Insurance Fund Other | 1,596 240 | | 1,469 240 | 5,243 967 | | 4,775 967 | 536 758 | | 9 75 |
| TotalFederal Emergency Management Agency | 5,782 | | 5,654 | | | 23,505 | 11,068 | | 10,62 |
| | | | | | | | | | 29 |
| Science and Technology Domestic Nuclear Detection Office | 59 | | 59 39 | | | 260 120 | 297 132 | | 29 |
| Other | 51 | | 51 | 120 | | 120 | 246 | | 24 |
| Proprietary Receipts from the Public | | 70 | -70 | | 474 | -474 | | 477 | -47 |
| Intrabudgetary Transactions | -128 | | -128 | 309 | | 309 | -4 | | - |
| Offsetting Governmental Receipts | | 1 070 | -1,973 | | F 004 | -5,831 | | 4.050 | -4,95 |
| TotalDepartment of Homeland Security | 11,909 | | 9,735 | 47,923 | | 41,135 | 34,600 | | 28,71 |
| Department of Housing and Urban Development: | | , | -, | , | | , | - , | | - 7 |
| Public and Indian Housing Programs: | | | | | | | | | |
| Tenant Based Rental Assistance | 3,034 | l | 3,034 | 11,924 | | 11,924 | 10,714 | | 10,71 |
| Housing Certificate Fund | (**) | | (**) | (**) | | (**) | 54 | · | 5 |
| Public Housing Capital Fund | 21 | | 21 | 97 | · | 97 | 302 | | 30 |
| Public Housing Operating Fund | 778 | 3 | 778 | 3,170 | | 3,170 | 2,330 | | 2,33 |
| Revitalization of Severely Distressed Public Housing | | | | | | | | | |
| (Hope VI) | (**) | | (**) | (**) | | (**) | 1 | | |
| Native American Housing Block Grant | 159 | | 159 | 435 | | 435 | 326 | | 32 |
| Other | 30 | · · · · · · · · · · · · · · · · · · · | 30 | | | 132 | | | 9 |
| TotalPublic and Indian Housing Programs | 4,021 | | 4,021 | 15,759 | | 15,759 | 13,823 | | 13,82 |
| Community Planning and Development: | | | | | | | | | |
| Housing Opportunities for Persons with AIDS | 61 | | 61 | 168 | | 168 | 147 | | 14 |
| Community Development Fund Home Investment Partnership Program | 1,087 221 | | 1,087 221 | 3,360 622 | | 3,360 622 | 2,902 428 | | 2,90 42 |
| Neighborhood Stabilization Program | (**) | | (**) | 2 | | 2 | | | 42 |
| Homeless Assistance Grants | 441 | | 441 | 1,238 | | 1,238 | 1,093 | | 1,09 |
| Other | 36 | | 36 | | | 189 | 148 | | 14 |
| TotalCommunity Planning and Development | 1,847 | | 1,847 | 5,578 | | 5,578 | 4,718 | | 4,71 |
| Housing Programs: | | | | · · · | | | · · · | | |
| Credit Accounts: | | | | | | | | | |
| FHA-Mutual Mortgage Insurance Fund, Program Account | 15 | ; | 15 | 53 | | 53 | 45 | | 4 |
| FHA-Mutual Mortgage Insurance Capital Reserve Account | -2,785 | ; | -2,785 | -5,477 | · | -5,477 | -2,853 | | -2,85 |
| FHA-Mutual Mortgage and Cooperative Housing Insurance | | | | | | | | | |
| Fund, Liquidating Account | (**) | | (**) | 1 | | (**) | 1 | | - |
| | 19 |) 14 | 4 | 32 | 47 | -15 | 22 | 36 | -1 |
| FHA-General and Special Risk Fund, Liquidating Account | | | | | | | | | |
| Housing for the Elderly or Handicapped Fund, | | | - | (**) | 20 | -20 | (**) | 26 | -2 |
| Housing for the Elderly or Handicapped Fund, Liquidating Account | (**) | | | | | | | | |
| Housing for the Elderly or Handicapped Fund, Liquidating Account HUD Project-Based Rental Assistance | 1,393 | 3 | 1,393 | 5,541 | | 5,541 | 4,999 | | |
| Housing for the Elderly or Handicapped Fund, Liquidating Account HUD Project-Based Rental Assistance Housing for the Elderly | 1,393 81 | ····· | 1,393 81 | 5,541 331 | | 5,541 331 | 4,999 309 |)) | 4,99 30 |
| Housing for the Elderly or Handicapped Fund, Liquidating Account HUD Project-Based Rental Assistance Housing for the Elderly Housing for Persons with Disabilities | 1,393 81 22 | 3 2 | 1,393 81 22 | 5,541 331 84 | | 5,541 331 84 | 4,999 309 76 | | 30 7 |
| Housing for the Elderly or Handicapped Fund, Liquidating Account HUD Project-Based Rental Assistance Housing for the Elderly | 1,393 81 | 3 2 4 | 1,393 81 | 5,541 331 84 14 | ······ | 5,541 331 84 14 | 4,999 309 76 12 | 0 0 6 2 | 30 7 1 |

| - | | This Month | | Curren | Fiscal Year | to Date | Prior Fiscal Year to Date | | | |
|---|------------------|------------------------|-------------|------------------|------------------------|-------------|---------------------------|------------------------|----------|--|
| Classification | Gross Outlays | Applicable Receipts | Outlays | Gross Outlays | Applicable Receipts | Outlays | Gross Outlays | Applicable Receipts | Outlays | |
| Department of Housing and Urban Development: - Continued Government National Mortgage Association: | | | | | | | | | | |
| Guarantees of Mortgage-Backed Securities | -69 | (**) | -69 | -286 | 2 | -288 | -309 | 2 | -31 | |
| Management and Administration | 193 | | 193 | 778 | | 778 | 758 | ۰ | 75 | |
| Other | 38 | | 38 | 132 | | 132 | 119 |) | 11 | |
| Proprietary Receipts from the Public: | | | | | | | | | | |
| FHA-General and Special Risk Fund | | | -11 | | - | | | | | |
| Other | | | -1 | | | | | | | |
| Intrabudgetary Transactions Offsetting Governmental Receipts | -1 | | -1 -1 | | 0 | (**) -6 | -1 | - | | |
| TotalDepartment of Housing and Urban Development | 4,782 | | 4,749 | | | | 21,741 | | | |
| Department of the Interior: | | | | , | | | | | | |
| Land and Minerals Management: | | | | | | | | | | |
| Bureau of Land Management: | 100 | | 100 | 400 | | 400 | 450 | | 40 | |
| Management of Lands and Resources Other | 102 61 | | 102 59 | | | 430 183 | | | 45 15 | |
| Bureau of Ocean Energy Management | 17 | | 17 | | | 58 | | | | |
| Office of Surface Mining Reclamation and Enforcement | 533 | | 533 | | | 750 | | | | |
| TotalLand and Minerals Management | 712 | | 710 | | | | | | | |
| Water and Science: | | | | | | | | | | |
| Bureau of Reclamation: | E 4 0 | | E10 | 1 205 | | 1 205 | 707 | , | 70 | |
| Water and Related Resources Other | 518 68 | | 518 | 1,205 178 | | | | | 76 | |
| Central Utah Project | 4 | | 4 | | | | | | | |
| United States Geological Survey | 92 | | 92 | | | 580 | 540 | | 54 | |
| TotalWater and Science | 681 | | 614 | | | | 1,487 | | | |
| Fish and Wildlife and Parks: | | | | · · · | | | | | | |
| United States Fish and Wildlife Service | 514 | | 514 | 1,536 | | 1,536 | 1,276 | | 1,27 | |
| National Park Service | 357 | ′ (**) | 357 | 1,545 | 1 | 1,544 | 1,461 | (**) | 1,46 | |
| TotalFish and Wildlife and Parks | 872 | (**) | 871 | 3,081 | 1 | 3,081 | 2,736 | 6 (**) | 2,73 | |
| Indian Affairs: | | | | | | | | | | |
| Bureau of Indian Affairs and Bureau of Indian Education | 493 | | 493 | 1,232 | . , | 1,232 | 1,083 | | 1,08 | |
| TotalIndian Affairs | 493 | | 493 | 1,232 | (**) | 1,232 | 1,083 | (**) | 1,08 | |
| Departmental Offices: | | | | | | | | | | |
| Mineral Leasing and Associated Payments | 247 | | 247 | | | 1,295 | 1,485 | | 1,48 | |
| Other | 30 | | 30 | | | | | | | |
| Insular Affairs | 27 | | 27 | | | 626 | | | 9 | |
| Office of the Special Trustee for American Indians Department-Wide Programs | 8 190 | | 8 190 | | | 36 1,474 | | | 1,23 | |
| TotalDepartmental Offices | 503 | | 503 | | | 0.000 | , | | 0.00 | |
| Other | 193 | | 193 | | | 769 | | | 60 | |
| Proprietary Receipts from the Public | | 000 | -692 | | | | | | | |
| Intrabudgetary Transactions | -57 | | -57 | | | | -613 | | | |
| TotalDepartment of the Interior | 3,397 | | 2,636 | | | | 9,504 | | | |
| Department of Justice: | | | | | | | | : | | |
| General Administration | 177 | · | 177 | 714 | · | 714 | 669 | | 66 | |
| Legal Activities and U.S. Marshals: | | | | | | | | | | |
| General Legal Activities | 267 | | 267 | | | 704 | 1,290 | | | |
| United States Attorneys | 180 | | 180 | | | | | | | |
| United States Marshals Service Assets Forfeiture Fund | 129 229 | | 129 229 | | | 505 | 570 520 | | 57 52 | |
| Other | 213 | | 213 | | | | 826 | | 00 | |
| Federal Bureau of Investigation | 912 | | 912 | | | 0 500 | 3,771 | | 0.75 | |
| Drug Enforcement Administration | 245 | | 245 | | | 050 | | | 4.00 | |
| Bureau of Alcohol, Tobacco, Firearms, and Explosives | 138 | | 138 | 536 | | 500 | | | 55 | |
| Federal Prison System | 769 | 40 | 729 | 2,943 | 154 | 2,788 | 2,861 | 139 | 2,72 | |
| Office of Justice Programs: | | | | | | | | | | |
| State and Local Law Enforcement Assistance | 406 | | 406 | | | | | | | |
| Community Oriented Policing Services | 102 | | 102 | | | 239 | | | 12 | |
| Crime Victims Fund | 329 | | 329 | | | | | | | |
| Other | 158 | | 158 | | | 474 | | | 48 | |
| Other Proprietany Receipts from the Public | 44 | | 44 | | 0.4.4 | | | = 0 | | |
| Proprietary Receipts from the Public Intrabudgetary Transactions | -481 | | -21 -481 | -758 | | | -390 | | | |
| | -401 | | | | | | -390 | | | |
| Offsetting Governmental Receipts | | . 88 | -88 | | 277 | -277 | | . 262 | -26 | |

Table 5. Outlays of the U.S. Government, January 2025 and Other Periods - Continued [\$ millions]

| Г | | [\$ millio | nsj | - | | | Prior Fiscal Year to Date | | | |
|---|---------|--------------------------|---------|------------------|-------------|---------|---------------------------|------------------------------|---------|--|
| Classification | Gross | This Month Applicable | | Current Gross | Fiscal Year | | Prior I Gross | Fiscal Year to Applicable | | |
| | Outlays | Receipts | Outlays | Outlays | Receipts | Outlays | Outlays | Receipts | Outlays | |
| Department of Labor: | | | | | | | | | | |
| Employment and Training Administration: | | | | | | | | | | |
| Training and Employment Services | 253 | 3 | 253 | 1,241 | | 1,241 | 1,173 | | 1,173 | |
| Office of Job Corps | 121 | | 121 | 613 | | 613 | | | | |
| Community Service Employment for Older Americans | 36 | | 36 | | | | | | . 124 | |
| Federal Unemployment Benefits and Allowances | -1 | · | -1 | 15 | | 15 | 46 | | 46 | |
| Federal Additional Unemployment Compensation | | | | | | | | | | |
| Program-Recovery Act | 3 | 3 | 3 | 4 | • ••••• | 4 | -189 | | -189 | |
| State Unemployment Insurance and Employment Service | | | | | | | | | | |
| Operations | -106 | j | -106 | -6 | | | | | | |
| Payments to the Unemployment Trust Fund | | | | 198 | | 198 | | | 40 | |
| Program Administration | 4 | + | 4 | 30 | | 30 | 46 | | 46 | |
| Unemployment Trust Fund: | | | | | | | | | | |
| Federal-State Unemployment Insurance: | | | | | | | | | | |
| State Unemployment Benefits | 3,907 | | 3,907 | 12,718 | | | | | - | |
| State Administrative Expenses | 475 | | | , | | | | | | |
| Federal Administrative Expenses | 95 | | 95 | | | | | | | |
| Other | 1 | | 1 | 32 | | | | | | |
| TotalUnemployment Trust Fund | 4,478 | | | 14,408 | | | | | | |
| Other | (**) |) | (**) | (**) | | (**) | (**) | | (**) | |
| TotalEmployment and Training Administration | 4,788 | 3 | 4,788 | 16,639 | | 16,639 | 15,202 | | 15,202 | |
| Pension Benefit Guaranty Corporation | 693 | 3 179 | 514 | 4,407 | 4,719 | -312 | 2,809 | 5,834 | -3,025 | |
| Office of Workers' Compensation Programs: | | | | | | | | | | |
| Special Benefits | 350 |) | 350 | -203 | | -203 | -250 | | -250 | |
| Energy Employees Occupational Illness Compensation Fund | 271 | I | 271 | 973 | | 973 | 802 | | . 802 | |
| Special Benefits for Disabled Coal Miners | 3 | 3 | 3 | 12 | | 12 | 14 | · | . 14 | |
| Black Lung Disability Trust Fund | 18 | 3 | 18 | 69 | | 69 | 67 | · | . 67 | |
| Other | 30 |) | 30 | 117 | · | 117 | 115 | | 115 | |
| Wage and Hour Division | 23 | 3 | 23 | 88 | | 88 | 101 | | . 101 | |
| Occupational Safety and Health Administration | 46 | 3 | 46 | 206 | | 206 | 217 | · | . 217 | |
| Mine Safety and Health Administration | 28 | 3 | 28 | 114 | · | 114 | 109 | | . 109 | |
| Bureau of Labor Statistics | 49 | | 49 | 215 | | 215 | 214 | · | . 214 | |
| Departmental Management | 34 | ۰ | 34 | 248 | | 248 | 280 | | . 280 | |
| Other | 28 | 3 | 28 | 117 | · | 117 | 116 | | . 116 | |
| Proprietary Receipts from the Public | | . 1 | -1 | | | | | | | |
| Intrabudgetary Transactions | -1 | | -1 | -262 | | -262 | -58 | | -58 | |
| TotalDepartment of Labor | 6,360 |) 179 | 6,181 | 22,738 | 4,722 | 18,016 | 19,738 | 5,836 | 13,901 | |
| Department of State: | | | | | | | | | | |
| Administration of Foreign Affairs: | | | | | | | | | | |
| Diplomatic and Consular Programs | 806 | 6 | 806 | 3,244 | · | 3,244 | 3,011 | | 3,011 | |
| Educational and Cultural Exchange Programs | 64 | 1 | 64 | 266 | | 266 | 244 | · | . 244 | |
| Embassy Security, Construction, and Maintenance | 174 | ۱۰۰۰۰۰ ^۱ | 174 | 708 | | 708 | 689 | | 689 | |
| Payment to Foreign Service Retirement and Disability | | | | | | | | | | |
| Fund | | | | 35 | | 35 | 54 | · | . 54 | |
| Foreign Service Retirement and Disability Fund | 102 | 2 | 102 | 402 | | 402 | 394 | · | . 394 | |
| Other | 506 | з | 506 | 2,444 | · | 2,444 | 2,365 | | 2,365 | |
| TotalAdministration of Foreign Affairs | 1,653 | 3 | 1,653 | 7,100 | | 7,100 | 6,756 | | 6,756 | |
| International Organizations and Conferences | 13 | 3 | 13 | 448 | | 448 | 1,079 | | 1,079 | |
| Global Health and Child Survival | 519 | | 519 | 2,989 | | 2,989 | 2,936 | | 0.000 | |
| Migration and Refugee Assistance | 320 |) | 320 | 1,717 | · | 1,717 | 1,509 | | 1,509 | |
| International Narcotics Control and Law Enforcement | 116 | 6 | 116 | 539 | | 539 | 542 | | 542 | |
| Andean Counterdrug Programs | | | | | | | (**) | | . (**) | |
| Other | 218 | 3 | 218 | 751 | | 751 | | | | |
| Proprietary Receipts from the Public | | . 486 | -486 | | 1,728 | -1,728 | | 1,707 | -1,707 | |
| Intrabudgetary Transactions | 65 | 5 | 65 | -59 | | -59 | -180 | | -180 | |
| TotalDepartment of State | 2,904 | 486 | 2,418 | 13,486 | 1,728 | 11,758 | 12,921 | 1,707 | 11,214 | |
| Department of Transportation: | | | | | | | | | | |
| Office of the Secretary | 123 | 3 | 123 | 749 | | 749 | 605 | | 605 | |
| Federal Aviation Administration: | | | | | | | | | | |
| Operations | -220 |) | -220 | -10 | | -10 | 324 | | 324 | |
| Airport and Airway Trust Fund: | | | | | | | | | | |
| Grants-In-Aid for Airports | 314 | ۱۰۰۰۰ ^۱ | 314 | 1,329 | | 1,329 | 1,574 | · | 1,574 | |
| | | | | | | | | | | |

| | | | This Month | | Current | Fiscal Year | to Date | Prior Fiscal Year to I | | |
|---|----------------------------------|--------|--|---------|---------|------------------------|---------|------------------------|------------------------|-----------|
| Products and Equipment 133 193 954 77 True Fund Share of FAA Operations 1,200 | Classification | | Applicable Receipts | Outlays | | Applicable Receipts | Outlays | | Applicable Receipts | Outlays |
| Incluies and Equipment 193 193 954 | Transportation: - Continued | · | | | | | | | | |
| Bessenci, Engineering, and Development 21 77 77 77 77 77 Total-Apport and Airway Total Fund 1.200 | - | 193 | 3 | 193 | 954 | | 954 | 973 | | 9 |
| Trust Fund Shire of FAA Operators 1.200 | | | | | | | | | | 5 |
| Total-Apport and Airway Truis Fund 1.728 1.728 6.664 6.354 Other 209 14 316 1.306 66 5.239 7.452 Total-Foderal Aviation Administration 1.837 14 1.824 8.020 66 7.552 7.525 Control Administration 3.240 17.089 17.089 16.13 Other Program 546 2.545 | | | | | | | | | | 3,7 |
| Other 329 14 316 1,286 6.86 1,296 4,47 Total-Federal Aviano Administration: 1,837 14 1,824 8,020 6.86 7,952 7,952 Highway Trast Fund: - - 3,240 - 3,240 - 7,952 | • | | | | | | | | | 6,3 |
| Table-Federal Aviation Administration 1.837 1.4 1.924 8.020 6.8 7.952 7.825 Federal Holpsyn Trait Find Federal Along Aviantistration 3.240 17.080 17.080 17.080 14.090 17.080 17.080 17.080 17.080 17.080 17.080 17.080 17.080 17.080 17.080 17.080 17.080 17.080 17.080 17.080 17.080 18.034 | and Allway Husti und | | | | | | | | | |
| Federal Pairway Transit Add Highway Administration: 3,240 | | 329 | 14 | 316 | 1,366 | 68 | 1,298 | 847 | 24 | 8 |
| Highway Total Fund: S240 T/08 T/080 I/180 Other (*) <td>al Aviation Administration</td> <td>1,837</td> <td>7 14</td> <td>1,824</td> <td>8,020</td> <td>68</td> <td>7,952</td> <td>7,525</td> <td>24</td> <td>7,5</td> | al Aviation Administration | 1,837 | 7 14 | 1,824 | 8,020 | 68 | 7,952 | 7,525 | 24 | 7,5 |
| Forder Add Highways 3.240 | vay Administration: | | | | | | | | | |
| Other (*) </td <td>st Fund:</td> <td></td> <td></td> <td></td> <td></td> <td></td> <td></td> <td></td> <td></td> <td></td> | st Fund: | | | | | | | | | |
| Other (*) </td <td></td> <td>3.240</td> <td>)</td> <td>3,240</td> <td>17,089</td> <td></td> <td>17,089</td> <td>16,113</td> <td></td> <td>16,1</td> | | 3.240 |) | 3,240 | 17,089 | | 17,089 | 16,113 | | 16,1 |
| Other Programs 546 | 5 <i>,</i> | | | | | | | | | |
| Total-Rederal Highway Administration 3.786 | ams | | `````````````````````````````````````` | | | | | | | 2,2 |
| Special Mather Carrier Safety Administration 97 35.4 35.4 252 National Highway Traffic Safety Administration 114 114 53.8 502 Capital and Debt Service Grants to the National Railroad Passenger Corporation 366 11.162 519 Chief and Debt Service Grants to the National Railroad Passenger Corporation 366 366 1.162 1.162 519 Federal Transit Administration: 569 | | 3,786 | | 3,786 | | | | | | 18,3 |
| National Highway Traftic Safety Administration 114 114 Safe Safe Safety Administration 538 502 Peaderal Failwood Administration (*) (*) Passenger Corporation (*) (*) (*) (*) (*) (*) (*) (*) (*) (*) (*) (*) (*) (*) (*) (*) (*) (*) (*) (*) | | | | | | | | | | 2 |
| Federal Rainoad Administration: | - | | | | | | | | | 5 |
| Capital and Debt Service Grants to the National Railroad passenger Corporation | | | | 114 | 550 | | 550 | 502 | | |
| Passanger Corporation | | | | | | | | | | |
| Other 366 | | | | | | | | | | |
| Total-Federal Transit Administration: 366 1,162 1,162 519 Federal Transit Administration: (*) <td>Corporation</td> <td></td> <td></td> <td></td> <td></td> <td></td> <td></td> <td></td> <td></td> <td></td> | Corporation | | | | | | | | | |
| Federal Transit Administration: (*) | | | | | | | | | | 5 |
| Formula Grants (*') | al Railroad Administration | 366 | <u> </u> | 366 | 1,162 | | 1,162 | 519 | | Ę |
| Capital Investment Grants 424 | it Administration: | | | | | | | | | |
| Transit Formula Grants 1.361 1.361 4.404 4.404 3.262 Other 549 | nts | (**) |) | (**) | (**) | | (**) | (**) | | |
| Other 549 2,334 2,897 2,191 Total-Federal Transit Administration 2,334 2,334 8,394 6,323 Watrime Administration 112 1 112 225 4 222 220 220 2211 2044 Other 54 (*) 54 223 12 211 2044 Poprietary Receipts from the Public 23 23 66 6.6 Other -1 23 23 66 6.6 Other -1 1 -1 72 -1 Other (*) (*) 11 112 Housing and Economic Records | stment Grants | 424 | ۱۰۰۰۰۰ I | 424 | 1,093 | | 1,093 | 869 | | ŧ |
| Total-Federal Transit Administration 2,334 2,334 8,394 8,394 6,323 Maritime Administration 112 1 112 226 4 222 250 Other 54 (*) 54 223 12 211 204 Proprietary Receipts from the Public 23 23 23 66 -66 Other -1 1 -2 2 -1 Other -1 1 -2 2 -1 Other -1 (*) (*) 1 -1 Other -1 (*) 1 -1 -2 -1 Other 8,823 38 8,785 39,299 150 39,149 34,504 Exchange Stabilization Fund 84 -84 28 447 -420 112 Housing and Economic Recovery Programs (*) (*) < | ula Grants | 1,361 | | 1,361 | 4,404 | · | 4,404 | 3,262 | | 3,2 |
| Maritime Administration 112 1 112 226 4 222 250 Other 54 (**) 54 223 12 211 204 Proprietary Receipts from the Public 23 -23 66 66 Other (*) 1 22 2 2 64 66 7 2 7 2 | | 549 |) | 549 | 2,897 | | 2,897 | 2,191 | | 2,7 |
| Other 54 (**) 54 223 12 211 204 Proprietary Receipts from the Public | al Transit Administration | 2,334 | ł | 2,334 | 8,394 | | 8,394 | 6,323 | | 6,3 |
| Other 54 (**) 54 223 12 211 204 Proprietary Receipts from the Public | inistration | 112 | 2 1 | 112 | 226 | 4 | 222 | 250 | 1 | 2 |
| Propriatary Receipts from the Public | | | | | | | | | | |
| Intrabudgetary Transactions: Other -1 (*) (*) 2 -2 -1 Offsetting Governmental Receipts (*) (*) (*) 1 1 1 Total-Department of Transportation 8,823 38 8,785 39,299 150 39,149 34,504 Department of the Treasury: Exchange Stabilization Fund 84 -84 28 447 -420 112 Housing and Economic Recovery Programs (*) (*) 19 1 Air Carrier Worker Support (*) (*) 33 358 368 236 Emergency Capital Investment Program 19 19 14 4 4.9 4.4 4.08 4.09 152 Emergency Capital Investment Program 19 106 106 106 106 152 106 <t< td=""><td>eceipts from the Public</td><td></td><td>00</td><td></td><td></td><td></td><td></td><td></td><td></td><td></td></t<> | eceipts from the Public | | 00 | | | | | | | |
| Other -1 ('') ('') 1 -1 Offsetting Governmental Receipts ('') ('') ('') 1 -1 Total-Department of Transportation 8,823 38 8,785 39,299 150 39,149 34,504 Department of the Treasury: Exchange Stabilization Fund 84 -84 28 447 -420 112 Housing and Economic Recovery Programs ('') | - | | . 20 | 20 | | | 00 | | | |
| Offsetting Governmental Receipts (**) (**) 1 -1 Total-Department of transportation 8,823 38 8,785 39,299 150 39,149 34,504 Department of the Treasury: Department of Offices: 34,504 Housing and Economic Recovery Programs 84 -84 28 447 -420 112 Housing and Economic Recovery Programs (*') (*') 1 -1 SF - Economic Stabilization Program ('') (*') (*') 1 -1 1 -1 Air Carrier Worker Support ('') ('') ('') 53 358 368 236 Emergency Capital Investment Program 19 54 54 209 16 54 209 16 | | -1 | 1 | -1 | -2 | | -2 | _1 | | |
| Total-Department of Transportation 8,823 38 8,785 39,299 150 39,149 34,504 Department of the Treasury: Departmental Offices: | ernmental Receipts | | | | | 4 | | | | |
| Department of the Treasury: Note of the Treasury: Departmental Offices: Exchange Stabilization Fund | • | | | | | | | | | 24.4 |
| Departmental Offices: 84 -84 28 447 -420 112 Housing and Economic Recovery Programs | · · | 8,823 | 38 | 8,785 | 39,299 | 150 | 39,149 | 34,504 | 78 | 34,4 |
| Exchange Stabilization Fund 84 -84 28 447 -420 112 Housing and Economic Recovery Programs (*') (*') | - | | | | | | | | | |
| Housing and Economic Recovery Programs (**) | Offices: | | | | | | | | | |
| ESF - Economic Stabilization Program (**) (**) 19 11 Air Carrier Worker Support (**) (**) -3 3 (**) Coronavirus Relief Fund 53 53 358 358 236 Emergency Capital Investment Program 19 19 54 54 209 Emergency Rental Assistance -53 -53 -106 2106 -152 Transportation Services (**) (**) (**) (**) (**) 816 2,305 1,054 816 2,305 1,054 Bureau of the Fiscal Service: 216 2,16 460 460 460 Financial Agent Services 352 352 1,856 1,856 720 Other 32 32 468 468 468 Total-Bureau of the Fiscal Service 732 732 3,31 | abilization Fund | | . 84 | -84 | | | | | | -3 |
| Air Carrier Worker Support (**) (**) -3 -3 (**) Coronavirus Relief Fund 53 53 358 358 236 Emergency Capital Investment Program 19 19 54 54 209 Emergency Capital Investment Program 19 (**) 54 209 Transportation Services (**) (**) (**) 106 73 Bureau of the Fiscal Service: 816 816 2,305 2,305 1,054 Bureau of the Fiscal Services 132 132 534 408 720 Other 32 352 1,856 1,856 720 Other 32 3,318 3,318 2,076 Federal Financial Agent Service 732 732 3,318 | Economic Recovery Programs | | | | | | (**) | (**) | | (|
| Coronavirus Relief Fund 53 53 358 358 236 Emergency Capital Investment Program 19 19 54 54 209 Emergency Rental Assistance -53 753 -106 710 -110 -152 Transportation Services (*') 763 -106 710 -106 -152 Bureau of the Fiscal Service: 816 816 2,305 2,305 1,054 Bureau of the Fiscal Service: 732 132 534 460 460 Financial Agent Services 132 132 534 408 720 Other 32 32 1,856 1,856 720 Other 32 32 3,318 3,318 2,076 Federal Financing Bank | mic Stabilization Program | | | (**) | 19 | | 19 | | | |
| Emergency Capital Investment Program 19 19 54 54 209 Emergency Rental Assistance -53 -53 -106 610 -152 Transportation Services (") (") (") (") (") (") 816 2,305 1,054 Bureau of the Fiscal Service: Payment to the Resolution Funding Corporation 216 816 2,305 1,054 Payment to the Resolution Funding Corporation 216 816 2,305 400 460 Financial Agent Services 132 132 534 534 408 Claims, Judgements, and Relief Acts 352 322 468 468 488 Total-Bureau of the Fiscal Service 732 732 3,318 2,076 Federal Financing Bank -99 732 3,318 2,076 Salaries and Expenses | /orker Support | (**) |) | (**) | -3 | | -3 | (**) | | |
| Emergency Rental Assistance -53 -53 -106 -106 -152 Transportation Services (**) (**) (**) (**) 8 Other 816 (**) (**) (**) 8 Bureau of the Fiscal Service: 2,305 1,054 460 <td>Relief Fund</td> <td>53</td> <td>3</td> <td>53</td> <td>358</td> <td></td> <td>358</td> <td>236</td> <td>;</td> <td>2</td> | Relief Fund | 53 | 3 | 53 | 358 | | 358 | 236 | ; | 2 |
| Transportation Services (**) (**) (**) (**) 8 Other 816 816 2,305 1,054 Bureau of the Fiscal Service: Payment to the Resolution Funding Corporation 216 216 460 460 460 Financial Agent Services 132 132 534 534 408 Claims, Judgements, and Relief Acts 352 352 1,856 1,856 720 Other 32 352 1,856 1,856 720 Other 32 732 3,318 3,318 2,076 Federal Financing Bank -99 732 3,318 597 -906 Alcohol and Tobacco Tax and Trade Bureau: Salaries and Expenses 14 14 49 49 48 Internal Revenue Collections for Puerto Rico 30 30 116 16 125 Bureau of | Capital Investment Program | 19 |) | 19 | 54 | · | 54 | 209 | | 2 |
| Other 816 816 2,305 1,054 Bureau of the Fiscal Service: Payment to the Resolution Funding Corporation 216 216 460 460 460 Financial Agent Services 132 132 534 534 408 Claims, Judgements, and Relief Acts 352 352 1,856 468 488 TotalBureau of the Fiscal Service 732 732 3,318 3,318 2,076 Federal Financing Bank -99 732 3,318 3,318 2,076 Federal Financing Bank -99 732 3,318 2,076 Alcohol and Tobacco Tax and Trade Bureau: 14 49 49 48 Internal Revenue Collections for Puerto Rico 30 30 116 116 125 Bureau of Engraving and Printing 10 10 -20 | Rental Assistance | -53 | 3 | -53 | -106 | | -106 | -152 | | -1 |
| Other 816 816 2,305 1,054 Bureau of the Fiscal Service: 216 460 460 460 Financial Agent Services 132 132 534 400 460 Claims, Judgements, and Relief Acts 352 | on Services | (**) |) | (**) | (**) | | (**) | 8 | | |
| Payment to the Resolution Funding Corporation 216 216 460 460 460 Financial Agent Services 132 132 534 534 408 Claims, Judgements, and Relief Acts 352 352 1,856 1,856 720 Other 32 32 468 468 488 Total-Bureau of the Fiscal Service 732 732 3,318 3,318 2,076 Federal Financing Bank -99 799 -597 -597 -906 Alcohol and Tobacco Tax and Trade Bureau: Salaries and Expenses 14 14 49 49 48 Internal Revenue Collections for Puerto Rico 30 30 116 116 125 Bureau of Engraving and Printing 10 10 -20 -20 9 United States Mint < | | 816 | з | 816 | 2,305 | | | | | 1,0 |
| Payment to the Resolution Funding Corporation 216 216 460 460 460 Financial Agent Services 132 132 534 534 408 Claims, Judgements, and Relief Acts 352 352 1,856 1,856 720 Other 32 32 468 468 488 Total-Bureau of the Fiscal Service 732 732 3,318 3,318 2,076 Federal Financing Bank -99 -99 -597 -597 -906 Alcohol and Tobacco Tax and Trade Bureau: Salaries and Expenses 14 14 49 49 48 Internal Revenue Collections for Puerto Rico 30 30 116 116 125 Bureau of Engraving and Printing 10 10 -20 -20 9 United States Mint 492 480 12 1,470 1,425 45 1,312 | Fiscal Service: | | | | | | | | : | |
| Financial Agent Services 132 132 534 408 Claims, Judgements, and Relief Acts 352 352 1,856 1,856 720 Other 32 32 468 468 488 Total-Bureau of the Fiscal Service 732 732 3,318 3,318 2,076 Federal Financing Bank -99 732 3,318 3,318 2,076 Alcohol and Tobacco Tax and Trade Bureau: -99 -99 -597 -906 Alcohol and Tobacco Tax and Trade Bureau: -99 30 116 116 125 Bureau of Engraving and Printing 10 10 -20 -20 9 United States Mint 492 480 12 1,470 1,425 45 1,312 Internal Revenue Service: | | 216 | \$ | 216 | 460 | | 460 | 460 |) | 4 |
| Claims, Judgements, and Relief Acts 352 352 1,856 1,856 720 Other 32 32 468 468 488 Total-Bureau of the Fiscal Service 732 732 3,318 3,318 2,076 Federal Financing Bank -99 -99 -99 -597 -906 Alcohol and Tobacco Tax and Trade Bureau: 14 49 49 48 Internal Revenue Collections for Puerto Rico 30 30 116 116 125 Bureau of Engraving and Printing 10 10 -20 -20 9 United States Mint 492 480 12 1,470 1,425 45 1,312 Internal Revenue Service: 301 1,326 1,326 1,337 Enforcement 529 529 2,278 2,032 2,087 Operations S | | | | | | | | | • | 4 |
| Other 32 32 468 468 488 Total-Bureau of the Fiscal Service 732 732 3,318 3,318 2,076 Federal Financing Bank -99 732 3,318 3,318 2,076 Alcohol and Tobacco Tax and Trade Bureau: -99 -99 -597 -597 -906 Alcohol and Tobacco Tax and Trade Bureau: -99 14 49 49 48 Internal Revenue Collections for Puerto Rico 30 30 116 116 125 Bureau of Engraving and Printing 10 10 -20 -20 9 United States Mint 492 480 12 1,470 1,425 45 1,312 Internal Revenue Service: | | | | | | | | | | 7 |
| Total-Bureau of the Fiscal Service 732 3,318 3,318 2,076 Federal Financing Bank -99 -99 -597 -597 -906 Alcohol and Tobacco Tax and Trade Bureau: -99 -99 -597 -597 -906 Salaries and Expenses 14 14 49 49 48 Internal Revenue Collections for Puerto Rico 30 30 116 116 125 Bureau of Engraving and Printing 10 10 -20 -20 9 United States Mint 492 480 12 1,470 1,425 45 1,312 Internal Revenue Services | | | 、 | | | | 400 | | | |
| Federal Financing Bank -99 -597 -597 -906 Alcohol and Tobacco Tax and Trade Bureau: -99 -99 -597 -906 Salaries and Expenses 14 | u of the Field Service | | <u> </u> | | | | | | . , | |
| Alcohol and Tobacco Tax and Trade Bureau: Salaries and Expenses 14 14 49 49 48 Internal Revenue Collections for Puerto Rico 30 30 116 116 125 Bureau of Engraving and Printing 10 10 -20 -20 9 United States Mint 492 480 12 1,470 1,425 45 1,312 Internal Revenue Service: 301 301 1,326 1,326 1,337 Enforcement 529 529 2,278 2,027 Operations Support 466 466 2,032 2,087 | | - | · · · · · · · · · · · · · · · · · · · | | | | | | | 2,0 |
| Salaries and Expenses 14 14 49 48 Internal Revenue Collections for Puerto Rico 30 30 116 116 125 Bureau of Engraving and Printing 10 10 -20 -20 9 United States Mint 492 480 12 1,470 1,425 45 1,312 Internal Revenue Service: | 5 | -99 | | -99 | -597 | · | -597 | -906 | · | -(|
| Internal Revenue Collections for Puerto Rico 30 30 116 116 125 Bureau of Engraving and Printing 10 10 -20 -20 9 United States Mint 492 480 12 1,470 1,425 45 1,312 Internal Revenue Service: | obacco Tax and Trade Bureau: | | | | | | | | | |
| Bureau of Engraving and Printing 10 10 -20 -20 9 United States Mint 492 480 12 1,470 1,425 45 1,312 Internal Revenue Service: | Expenses | 14 | ۰ | 14 | 49 | | 49 | 48 | | |
| United States Mint 492 480 12 1,470 1,425 45 1,312 Internal Revenue Service: | enue Collections for Puerto Rico | 30 |) | 30 | 116 | | 116 | 125 | i | |
| Internal Revenue Service: 301 1,326 1,337 Taxpayer Services 301 301 1,326 1,337 Enforcement 529 529 2,278 2,278 2,027 Operations Support 466 466 2,032 2,032 2,087 | graving and Printing | 10 |) | 10 | -20 | | -20 | ç | | |
| Taxpayer Services 301 301 1,326 1,326 1,337 Enforcement 529 529 2,278 2,278 2,027 Operations Support 466 466 2,032 2,032 2,087 | Mint | 492 | 2 480 | 12 | 1,470 | 1,425 | 45 | 1,312 | 1,459 | -1 |
| Taxpayer Services 301 301 1,326 1,326 1,337 Enforcement 529 529 2,278 2,278 2,027 Operations Support 466 466 2,032 2,032 2,087 | nue Service: | | | | | | | | | |
| Enforcement 529 529 2,278 2,278 2,027 Operations Support 466 466 2,032 2,032 2,087 | | 301 | | 301 | 1 326 | | 1.326 | 1 337 | · | 1,3 |
| Operations Support 466 466 2,032 2,032 2,087 | | | ` | | | | | | | 2,0 |
| | | | • | | | | | | | 2,0 |
| Duniu America Donu Faymento, Neutovery Aut. 100 100 | | | 、 | | | | | | | 2,0 بر |
| Refundable Premium Tax Credits and Cost Sharing | | 100 | , | 100 | 593 | | 293 | 598 | | i |
| Reductions 10,069 10,069 44,301 44,301 34,564 | - | 40.000 |) | 40.000 | 44.004 | | 44.004 | 24.504 | | 34, |

| | | This Month | | Current | Fiscal Year | to Date | Prior Fiscal Year to Date | | |
|--|------------------|------------------------|---------|------------------|------------------------|---------|---------------------------|------------------------|---------|
| Classification | Gross Outlays | Applicable Receipts | Outlays | Gross Outlays | Applicable Receipts | Outlays | Gross Outlays | Applicable Receipts | Outlays |
| Department of the Treasury: - Continued | | | | | | | | | |
| Payment Where Earned Income Credit Exceeds Liability for | | | | | | | | | |
| Tax | 724 | · | 724 | 1,613 | | 1,613 | 1,430 |) | 1,43 |
| Payment Where Child Tax Credit Exceeds Liability for Tax | 19 |) | 19 | 600 | | 600 | 597 | · | 59 |
| Payment Where American Opportunity Tax Credit Exceeds | | | | | | | | | |
| Liability for Tax | 30 |) | 30 | 95 | | 95 | 61 | | 6 |
| Refunding Internal Revenue Collections, Interest | 320 |) | 320 | 2,446 | | 2,446 | 1,406 | ; | 1,40 |
| Other | 1,406 | | 4 400 | | | 5,773 | 1,199 | | 1,19 |
| TotalInternal Revenue Service | 14,044 | | 14,044 | | | 61,059 | 45,307 | | 45,30 |
| Comptroller of the Currency | 101 | | 98 | | | 392 | 449 | | |
| | | | | -10 | | | | | |
| Interest on the Public Debt: | | | | | | | | | |
| Interest on Treasury Debt Securities (Gross): | 75 707 | | 75 707 | 240.000 | | 240.000 | 070.057 | , | 070.05 |
| Public Issues (Accrual Basis) | 75,727 | | | | | 310,099 | 273,657 | | 273,65 |
| Special Issues (Cash Basis) | 8,094 | | | | | 82,075 | 83,550 | | 83,55 |
| TotalInterest on Treasury Debt Securities (Gross) | 83,821 | | 83,821 | | | 392,174 | 357,207 | | 357,20 |
| TotalInterest on the Public Debt | 83,821 | | 83,821 | 392,174 | | 392,174 | 357,207 | | 357,20 |
| Other | 17 | 3 | 13 | -695 | 11 | -706 | 53 | 3 10 | 4 |
| Proprietary Receipts from the Public | | . 232 | -232 | | 2,390 | -2,390 | | . 2,379 | -2,37 |
| Intrabudgetary Transactions | -208 | | -208 | -1,970 | | -1,970 | -1,705 | ; | -1,70 |
| TotalDepartment of the Treasury | 99,790 | 803 | 98,987 | 457,975 | 4,296 | 453,679 | 405,443 | 4,331 | 401,11 |
| Department of Veterans Affairs: | | | | - , | | , | , - | , | |
| Joint DOD-VA Medical Facility Demonstration Fund | 76 | • | 76 | 238 | | 238 | 193 | 2 | 19 |
| Veterans Health Administration: | 70 | • | 70 | 230 | | 230 | 190 | s | 19 |
| | (**) | 1 | (**) | (**) | | (**) | (**) | ۰. ۱ | (*) |
| Veterans Choice Fund, Veterans Health Administration | (**) | | | | | (**) | (**) | | (** |
| Medical Services | 9,790 | | | | | 36,366 | 36,626 | | 36,62 |
| Medical Support and Compliance | 1,304 | | | | | 4,011 | 3,482 | | 3,48 |
| Medical Facilities | 865 | | 865 | | | 3,039 | 2,714 | | 2,71 |
| Other | 155 | 34 | 121 | 618 | 141 | 477 | 929 |) 145 | 78 |
| Benefits Programs: | | | | | | | | | |
| Public Enterprise Funds: | | | | | | | | | |
| Housing Accounts | (**) | (**) | (**) | (**) | 1 | -1 | (**) | | - |
| Other | 14 | | | | | | 358 | | |
| Compensation and Pensions | 15,886 | | 15,886 | | | 77,338 | 41,430 | | 41,43 |
| Readjustment Benefits | 1,121 | | | | | 6,101 | 4,273 | | |
| Veterans Housing Benefit Program Fund | 592 | ! | 592 | 872 | | 872 | 92 | 2 | 9 |
| Insurance Funds: | | | | | | | | | |
| National Service Life | 20 | | 20 | | | 69 | 82 | | 8 |
| Veterans Special Life | 12 | . , | 12 | | | 32 | 50 | | 3 |
| Other | 816 | | | | | | 2,440 | | |
| TotalBenefits Programs | 18,462 | 83 | 18,379 | 85,721 | 449 | 85,272 | 48,725 | 565 | 48,16 |
| Departmental Administration: | | | | | | | | | |
| Construction | 76 | i | 76 | 315 | | 315 | 321 | | 32 |
| Information Technology Systems | 434 | · | 434 | 1,996 | | 1,996 | 1,799 |) | 1,79 |
| General Operating Expenses | (**) | | (**) | (**) | | (**) | (**) | | (** |
| Other | 2,828 | | 2,828 | | | 8,507 | 2,219 | | 2,21 |
| Proprietary Receipts from the Public: | , | | , | - , | | - / | , - | | , |
| National Service Life | | 1 | 1 | | 2 | -2 | | . 3 | - |
| Other | | 000 | | | 4 507 | -1,537 | | 4 405 | |
| Intrabudgetary Transactions | -7 | | -7 | | | -5 | -31 | | -3 |
| TotalDepartment of Veterans Affairs | 33,982 | | | | | 138,677 | | : | |
| - | 33,962 | 423 | 33,558 | 140,805 | 2,129 | 130,077 | 96,977 | 2,110 | 94,05 |
| Corps of Engineers: | | | | | | | | | |
| Construction | 290 | | | | | 1,810 | 1,230 | | 1,23 |
| Operation and Maintenance | 385 | | | | | 1,948 | 1,699 | | 1,69 |
| Flood Control and Coastal Emergencies | -29 | | | | | 186 | 534 | | 53 |
| Rivers and Harbors Contributed Funds | 41 | | | | | 226 | 212 | | 21 |
| Other | 94 | | | | | 802 | 715 | | 71 |
| Proprietary Receipts from the Public | | . 49 | | | | -231 | | . 383 | -38 |
| Intrabudgetary Transactions | -1 | | | . , | | (**) | 1 | | |
| TotalCorps of Engineers | 779 | 49 | 730 | 4,971 | 231 | 4,740 | 4,392 | 383 | 4,00 |
| Other Defense Civil Programs: | | | | | | | - | | |
| Military Retirement: | | | | | | | | | |
| Payment to Military Retirement Fund | | | | 154,387 | | 154,387 | 151,521 | | 151,52 |
| Military Retirement Fund | 6,802 | | 6,802 | | | 32,682 | 19,764 | | 19,76 |
| · · · · · · · | 2,502 | | -, | , | | , | | | , |

| | [\$ millions] This Month Current Fiscal Year to Date | | | | | | Prior Fiscal Year to I | | |
|--|---|------------------------|-----------|------------------|------------------------|----------|------------------------|------------------------|------------|
| Classification | Gross Outlays | Applicable Receipts | Outlays | Gross Outlays | Applicable Receipts | Outlays | Gross Outlays | Applicable Receipts | Outlays |
| Other Defense Civil Programs: - Continued | I | | I | I | 1 | I | | | |
| Retiree Health Care: | | | | | | | | | |
| Payment to Department of Defense Medicare-Eligible Retiree Health Care Fund | | | | 14,569 |) | 14,569 | 9,584 | ۰ | 9,58 |
| Department of Defense Medicare-Eligible Retiree Health Care Fund | 1,484 | L | 1,484 | 4,817 | , | 4,817 | 4,527 | , | 4,5 |
| Educational Benefits | ç |) | 9 | 62 | | 62 | 63 | 3 | |
| Other | 29 |) | 29 | 113 | 3 | 113 | 107 | · | 1 |
| Proprietary Receipts from the Public | | . 2 | -2 | | . 6 | -6 | | . 9 | |
| Intrabudgetary Transactions | -541 | | | -171,970 | | -171,970 | | | -165,6 |
| TotalOther Defense Civil Programs | 7,782 | 2 2 | 7,780 | 34,661 | 6 | 34,655 | 19,871 | 9 | 19,8 |
| nvironmental Protection Agency: | | | | | | | | | |
| Science and Technology | 57 | | 57 | | | 246 | | | 2 |
| Environmental Programs and Management | 470 | | | | | | | | 9 |
| State and Tribal Assistance Grants | 1,225 | | 1,225 | 0.40 | | 0.40 | | | 2,4 |
| Payment to the Hazardous Substance Superfund | | | | | | | | | 4 |
| Hazardous Substance Superfund Other | 167 40 | | 167 | | | | | | 6 |
| Proprietary Receipts from the Public | 40 | 10 | | | 447 | | | | -2 |
| Intrabudgetary Transactions | | | | | | | | | -2 |
| Offsetting Governmental Receipts | | | | | 0 | | | 0 | |
| TotalEnvironmental Protection Agency | 1,979 | | | | | | | | |
| executive Office of the President: | | | , | -, | | - / - | , - | | , |
| The White House | 11 | I | 11 | 31 | | 31 | 24 | ۰ | |
| Office of Management and Budget | 15 | | 15 | | | 40 | | | |
| Unanticipated Needs | 1 | | | | | | | | |
| Other | 31 | | | 109 | | 100 | 99 | | |
| Proprietary Receipts from the Public | | . (**) | (**) | | . (**) | (**) | | . (**) | (|
| Intrabudgetary Transactions | -1 | I | -1 | (**) |) | (**) | 1 | | |
| TotalExecutive Office of the President | 57 | 7 (**) | 57 | 184 | l (**) | 184 | 184 | · (**) | 18 |
| General Services Administration: | | | | | | | | | |
| Real Property Activities | -83 | 3 | -83 | -84 | ۰ | -84 | -14 | ۰ | - |
| Supply and Technology Activities | 82 | | | | | 162 | | | -1 |
| General Activities | 54 | | 54 | | | | 80 | | |
| Proprietary Receipts from the Public | | | | | | - | | | |
| Intrabudgetary Transactions TotalGeneral Services Administration | -49 | | | | | | | | -1 |
| | 4: | -1 | 50 | 241 | 31 | 209 | -113 | 10 | -1 |
| nternational Assistance Programs: | 10 |) | 40 | 000 | , | 000 | 260 | ` | 0 |
| Millennium Challenge Corporation | 48 | · ····· | 48 | 232 | | 232 | 269 | | 2 |
| International Security Assistance: | 4- | 7 | 47 | 4 4 4 7 | , | 4 4 4 7 | 2 700 | • | 0.7 |
| Foreign Military Financing Program Economic Support Fund | 17 407 | | 17 407 | , | | 5.0.40 | | | 3,7 2,2 |
| Other | 407 | | 0.4 | | | | 485 | | |
| TotalInternational Security Assistance | 507 | | 507 | | | | 6,516 | | |
| Multilateral Assistance: | | | | ., | | ., | | | |
| Other | 169 |) | 169 | 683 | 3 | 683 | 512 | 2 | 5 |
| TotalMultilateral Assistance | 169 | | 100 | | | | | | 5 |
| Agency for International Development: | | | | | | | | | |
| Development Assistance Program | 278 | 3 | 278 | 1,265 | ; | 1,265 | 1,004 | ۰ | 1,0 |
| Assistance for Europe, Eurasia and Central Asia | 128 | | | | | | | | 29 |
| International Disaster Assistance | 339 | | 339 | | | 0.000 | | | 2,3 |
| Operating Expenses | 181 | | 404 | | | = | | | 5 |
| Other | 46 | 6 | 46 | 755 | 5 | 755 | -135 | 5 (**) | -1 |
| Proprietary Receipts from the Public | | . 5 | -5 | | . 38 | -38 | | | - |
| Intrabudgetary Transactions | -6 | | | | | | -1 | | |
| TotalAgency for International Development | 961 | 5 | 956 | 5,268 | 38 | 5,230 | 4,082 | 2 61 | 4,0 |
| Overseas Private Investment Corporation: | | | | | | | | | |
| Overseas Private Investment Corporation Accounts | (** | | . , | | | , | | | (|
| TotalOverseas Private Investment Corporation | (**) |) | (**) | (**) |) | (**) | (**) |) | (|
| Peace Corps | 35 | 5 (**) | | | | | | 3 (**) | 1 |
| Proprietary Receipts | | . , | | | | | | . 1 | |
| International Monetary Programs | 4 | l | 4 | 13 | 3 | 13 | | | |

| | | This Month | | | Fiscal Year | to Date | Prior | Fiscal Year to | Date |
|---|---------------------------|------------------------|---------------------------|------------------|------------------------|--------------------|--------------------|------------------------|---------------|
| Classification | Gross Outlays | Applicable Receipts | Outlays | Gross Outlays | Applicable Receipts | Outlays | Gross Outlays | Applicable Receipts | Outlays |
| nternational Assistance Programs: - Continued | | | | | | | | | |
| Foreign Military Sales Trust Fund | 3,479 | | 3,479 | 16,376 | | 16,376 | 15,858 | 3 | 15,8 |
| Other | 4 | | 3 | 65 | | , | 55 | | |
| Proprietary Receipts from the Public | | 1.0.40 | -4,643 | | | -21,898 | | | -16,4 |
| Other | 49 | | 28 | 318 | | 159 | 315 | | 1 |
| TotalInternational Assistance Programs | 5,258 | | 587 | 30,582 | | 8,448 | 27,754 | | 11,0 |
| | | 4,071 | 507 | 50,502 | 22,134 | 0,++0 | 21,134 | 10,723 | |
| ational Aeronautics and Space Administration: | | | | 0.500 | | 0.500 | 0.550 | | |
| Science | 557 | | 557 | 2,506 | | 2,506 | 2,558 | 1 | 2,5 |
| Aeronautics | 74 | | 74 | 335 | | 335 | 304 | | : |
| Exploration | 423 | | 423 | 2,638 | | 2,638 | 2,459 | • | 2,4 |
| Cross Agency Support | 265 | | 265 | 982 | | 982 | 976 | | 1 (|
| Space Operations | 252 | | 252 | 1,502 | | 1,502 | 1,638 | | 1,0 |
| Other | 102 | | 102 | 483 | | 483 | 603 | | 6 |
| Proprietary Receipts from the Public | | | (**) | | | (**) | (**) | | |
| Intrabudgetary Transactions | -1 | | -1 | -1 | | -1 | (**) | | |
| TotalNational Aeronautics and Space Administration | 1,674 | (**) | 1,674 | 8,445 | (**) | 8,445 | 8,538 | 8 1 | 8,5 |
| ational Science Foundation: | | | | | | | | | |
| Research and Related Activities | 439 | | 439 | 2,224 | | 2,224 | 2,134 | | 2, |
| Education and Human Resources | 80 | | 80 | 417 | | 417 | 409 | | |
| Other | 71 | | 71 | 278 | | 278 | 214 | | : |
| Proprietary Receipts from the Public | | | | | | -7 | | | |
| TotalNational Science Foundation | 590 | 3 | 587 | 2,919 | 7 | 2,912 | 2,757 | 13 | 2, |
| office of Personnel Management: | | | | | | | | | |
| Government Payment for Annuitants, Employees Health and | | | | | | | | | |
| Life Insurance Benefits | 1,300 | | 1,300 | 5,144 | | 5,144 | 4,929 |) | 4,9 |
| Postal Service Retiree Health Benefits Fund | 394 | · | 394 | 1,531 | | 1,531 | 1,484 | ۰ | 1,4 |
| Civil Service Retirement and Disability Fund | 9,436 | | 9,436 | 36,518 | | 36,518 | 35,664 | · | 35, |
| Employees Life Insurance Fund | 275 | 454 | -179 | 1,142 | 1,580 | -438 | 1,161 | 1,429 | -3 |
| Employees and Retired Employees Health Benefits Fund | 5,966 | 6,566 | -599 | 24,604 | 23,270 | 1,334 | 23,063 | 3 21,368 | 1,0 |
| Other | 28 | | 28 | 133 | | 133 | 94 | ۰ | |
| Proprietary Receipts from the Public | | (**) | (**) | | (**) | (**) | | . 1 | |
| Intrabudgetary Transactions: | | | | | | | | | |
| Postal Service Contributions | (**) | | (**) | -303 | | -303 | -355 | ; | -3 |
| Civil Service Retirement and Disability Fund: | | | | | | | | | |
| Other | -4 | | -4 | -16 | | -16 | -15 | 5 | |
| TotalOffice of Personnel Management | 17,395 | 7,020 | 10,375 | 68,752 | 24,850 | 43,902 | 66,025 | 22,797 | 43,2 |
| mall Business Administration: | | | | | | | | | |
| Salaries and Expenses | 114 | · | 114 | 295 | | 295 | 269 |) (**) | 2 |
| Business Loans Program | 5 | (**) | 4 | 80 | (**) | 80 | 81 | | |
| Disaster Loans Program | 142 | (**) | 142 | 388 | (**) | 388 | 154 | l (**) | 1 |
| Other | 41 | 3 | 38 | 127 | · 11 | 115 | 134 | l 9 | 1 |
| Proprietary Receipts from the Public | | -284 | 284 | | -52 | 52 | | 30 | |
| Intrabudgetary Transactions | -121 | | -121 | -162 | | -162 | 2 | | |
| TotalSmall Business Administration | 181 | | 462 | 728 | | 769 | | · | (|
| ocial Security Administration: | - | | | | | | | | |
| Payments to Social Security Trust Funds | 15,137 | · | 15,137 | 29,485 | | 29,485 | 27,277 | · | 27,2 |
| Supplemental Security Income Program | 5,755 | | 5,755 | 27,816 | | 27,816 | 16,877 | , | 16,8 |
| | | | 0,100 | 21,010 | | 27,010 | 10,077 | | 10,0 |
| Federal Old-Age and Survivors Insurance Trust Fund | | | | | | | | | |
| (Off-Budget): | 444.050 | | 444.050 | 447.000 | | 447.000 | 440.005 | - | 440.0 |
| Benefit Payments | 114,253 | | 114,253 | 447,860 | | 447,860 | 418,365 | | 418,3 |
| Administrative Expenses | 586 | | 586 | 1,565 | | 1,565 | 1,358 | | 1,3 |
| TotalFederal Old-Age and Survivors Insurance Trust | | | | | | | | | |
| Fund (Off-Budget) | 114,839 | | 114,839 | 449,425 | | 449,425 | 419,723 | 3 | 419,7 |
| Federal Disability Insurance Trust Fund (Off-Budget): | | | | | | | | | |
| Benefit Payments | 12,980 | | 12,980 | 51,899 | | 51,899 | 50,692 | | 50, |
| Administrative Expenses | 271 | | 271 | 958 | | 958 | 934 | ۰ | ę |
| TotalFederal Disability Insurance Trust Fund | | | | | | | | | |
| (Off-Budget) | 13,251 | | 13,251 | 52,857 | | 52,857 | 51,626 | i | 51,6 |
| Other | 17 | | 17 | 74 | | 74 | 60 |) | |
| Proprietary Receipts from the Public: | | | | | | | | | |
| On-Budget | | 260 | -260 | | 1,186 | -1,186 | | . 861 | -8 |
| Off-Budget | | 0 | | | • | | | | |
| Intrabudgetary Transactions: | | | | | | | | | |
| | | | | ~~ ~~ | | ~~ ~~ | 07.070 | | 07/ |
| | -15.137 | · | -15.137 | -29.728 | | -29.728 | -27.276 | j | -27,2 |
| Off-Budget ¹ TotalSocial Security Administration | -15,137 133,861 | | -15,137 133,599 | -29,728 | | -29,728 528,734 | -27,276 488,286 | | -27,. 487, |

| | | This Month | | Current | Fiscal Year | to Date | Prior | Fiscal Year to | Date |
|--|------------------|------------------------|---------|------------------|------------------------|---------|------------------|------------------------|---------|
| Classification | Gross Outlays | Applicable Receipts | Outlays | Gross Outlays | Applicable Receipts | Outlays | Gross Outlays | Applicable Receipts | Outlays |
| dependent Agencies | | | | | | | | | |
| Jnited States Agency for Global Media | 139 | | 139 | 339 | | 339 | 298 | 8 (**) | 2 |
| Bureau of Consumer Financial Protection | 67 | | 67 | 2,284 | | 2,284 | 229 | | 2 |
| Corporation for National and Community Service | 121 | | 121 | 451 | | 451 | 399 | | 3 |
| Corporation for Public Broadcasting | | | | 534 | | 534 | | | 5 |
| District of Columbia: | | | | | | | | | - |
| Courts | 29 | | 29 | 113 | | 113 | 108 | 3 | 1 |
| General and Special Payments | 152 | | 129 | | | | 250 | | |
| Equal Employment Opportunity Commission | 51 | | 50 | | | 173 | | | |
| Export-Import Bank of the United States | 5 | | 5 | | | 25 | | | |
| · · | U | | 5 | 20 | () | 25 | 4 | • () | |
| Federal Communications Commission: | 700 | | 700 | 0.047 | | 0.047 | 0.040 | | 0.1 |
| Universal Service Fund | 722 | | 722 | | | 2,947 | | | 2,9 |
| Other | 151 | 2 | 149 | 891 | 9 | 882 | 4,197 | 8 | 4, |
| ederal Deposit Insurance Corporation: | | | | | | | | | |
| Deposit Insurance Fund | -47 | · | -47 | -8,907 | · | -8,907 | 58,540 |) | 58, |
| FSLIC Resolution Fund | (**) | 4 | -4 | (**) | 20 | -20 | (**) |) 18 | |
| TotalFederal Deposit Insurance Corporation | -47 | 4 | -51 | -8,907 | 20 | -8,927 | 58,540 |) 18 | 58, |
| ederal Drug Control Programs | 23 | | 23 | 97 | | 97 | 96 |) | |
| Federal Housing Finance Agency | 36 | | 36 | | | | | | |
| nstitute of Museum and Library Services | 27 | | 27 | 120 | | 120 | | | |
| ntelligence Community Management Account | 29 | | 27 | | | 105 | | | |
| Legal Services Corporation | 129 | | 129 | 253 | | 253 | | | |
| National Archives and Records Administration | | | | | | | | | |
| Vational Credit Union Administration | 60 | | 55 | | | | | | |
| | 44 | | 20 | | | | | | |
| National Endowment for the Arts | 26 | () | 26 | | . , | 76 | | . , | |
| National Endowment for the Humanities | 31 | | 31 | | . , | 81 | 64 | . , | |
| National Labor Relations Board | 34 | () | 34 | | () | 108 | | . , | |
| Nuclear Regulatory Commission | 110 |) 112 | -2 | 346 | 312 | 34 | 289 | 9 316 | |
| Postal Service: | | | | | | | | | |
| Off-Budget: | | | | | | | | | |
| Public Enterprise Funds | 19,996 | | 882 | | | -646 | , | | -' |
| Other | 62 | | 62 | 123 | | 123 | 119 |) | |
| Other | 455 | 5 (**) | 455 | 455 | (**) | 455 | | | |
| Railroad Retirement Board: | | | | | | | | | |
| Federal Windfall Subsidy | (**) | | (**) | 2 | | 2 | 2 | 2 | |
| Federal Payments to the Railroad Retirement Accounts | 215 | | 215 | | | 425 | 420 | | 4 |
| Railroad Unemployment Insurance Trust Fund: | | | | | | | | | |
| Benefit Payments | 6 | i | 6 | 30 | | 30 | 23 | 3 | |
| Transfer To Administrative Funds | 5 | | 5 | | | | | | |
| Other | (**) | · | (**) | (**) | | (**) | (**) | | |
| Rail Industry Pension Fund: | | | () | () | | () | | | |
| - | 400 | | 400 | 4 000 | | 4 000 | 4.045 | | |
| Benefit Payments | 486 | | 486 | | | 1,932 | | | 1,9 |
| Advances from FOASDI Fund | -16 | | -16 | | | | | | |
| OASDI Certifications | (**) | | (**) | -1 | | -1 | | | |
| Transfer to Administrative Funds | 25 | | 25 | | | 33 | | | |
| Other | (**) | | (**) | (**) | | (**) | 1 | | |
| National Railroad Retirement Investment Trust: | | | | | | | | | |
| Administrative Expenses | 8 | ۰ | 8 | 22 | | 22 | 23 | 3 | |
| Transfers to the Railroad Retirement Trust Funds from the National Railroad Retirement Investment Trust | 318 | ı | 318 | 565 | | 565 | 247 | · | |
| Railroad Social Security Equivalent Benefit Account: | 704 | | 704 | 0.050 | | 0.050 | 0.047 | , | _ |
| Benefit Payments | 721 | | 721 | 2,853 | | | | , | |
| Transfer To Administrative Funds | 6 | | 6 | | | 8 | | | |
| Other | 5 | | 5 | | | | • • • | | |
| Proprietary Receipts from the Public | | 415 | 415 | | 198 | -198 | | . 1,044 | -1,0 |
| Intrabudgetary Transactions: | | | | | | | | | |
| Other | -533 | | -533 | -991 | | -991 | -668 | 3 | -1 |
| TotalRailroad Retirement Board | 1,244 | -415 | 1,659 | 4,889 | 198 | 4,690 | 4,826 | 5 1,044 | 3, |
| Securities and Exchange Commission | 247 | (**) | 247 | 902 | (**) | 902 | 1,113 | 113 | 1,0 |
| Smithsonian Institution | 93 | | 93 | | | 398 | | | ., |
| | | () | 178 | | , | | | | |
| Tennessee Vallev Authority | 4,455 | 4.210 | 1/0 | | | | | | |
| Tennessee Valley Authority Other | 4,455 290 | | -128 | 1,315 | | - | | | |

| | | This Month | | Current | Fiscal Year | to Date | Prior | Fiscal Year to | Date |
|---|------------------|------------------------|----------|------------------|------------------------|-----------|------------------|------------------------|-------------|
| Classification | Gross Outlays | Applicable Receipts | Outlays | Gross Outlays | Applicable Receipts | Outlays | Gross Outlays | Applicable Receipts | Outlays |
| Indistributed Offsetting Receipts: | | | | | | | | | |
| Other Interest | -1 | | -1 | -2 | | -2 | -3 | | |
| Employer Share, Employee Retirement: | | | | | | | | | |
| Department of Health and Human Services: | | | | | | | | | |
| Federal Hospital Insurance Trust Fund: | | | | | | | | | |
| Federal Employer Contributions | -417 | · | -417 | -1,729 | | -1,729 | -1,563 | | -1,5 |
| Postal Service Employer Contributions | -61 | | -61 | -285 | | -285 | -261 | | -2 |
| Department of State: | | | | | | | | | |
| Foreign Service Retirement and Disability Fund Other Defense Civil Programs: | -35 | i | -35 | -155 | · | -155 | -147 | · | -1 |
| Military Retirement Fund | -1,967 | · | -1,967 | -29,917 | · | -29,917 | -28,181 | | -28,1 |
| Department of Defense Medicare-Eligible Retiree Health Care Fund | | | | -11,377 | , | -11,377 | -10,837 | | -10,8 |
| Office of Personnel Management: | | | | | | | | | |
| Civil Service Retirement and Disability Fund | -5,317 | · | -5,317 | -18,280 | | -18,280 | -16,564 | · | -16,5 |
| Social Security Administration: | | | | | | | | | |
| Federal Old-Age and Survivors Insurance Trust Fund: | | | | | | | | | |
| Federal Employer Contributions | -1,739 |) | -1,739 | -6,558 | | -6,558 | -5,985 | | -5,9 |
| Federal Disability Insurance Trust Fund: | | | | | | | | | |
| Federal Employer Contributions | -295 | | -295 | -1,113 | | -1,113 | -1,016 | | -1,0 |
| Other | (**) | | (**) | (**) | | (**) | (**) | | (|
| TotalEmployer Share, Employee Retirement | -9,831 | | -9,831 | -69,415 | | -69,415 | -64,555 | | -64,5 |
| Interest Received by Trust Funds: | | | | | | | | | |
| Judicial Branch: | | | | | | | | | |
| Judicial Survivors Annuity Fund | (**) |) | (**) | -6 | ; | -6 | -6 | | |
| Department of Health and Human Services: | | | | | | | | | |
| Federal Hospital Insurance Trust Fund | -87 | | -87 | -3,916 | | -3,916 | -2,713 | | -2,7 |
| Federal Supplementary Medical Insurance Trust Fund | -107 | · | -107 | -1,744 | · | -1,744 | -1,880 | | -1,8 |
| Department of Homeland Security: | | | | | | | | | |
| Oil Spill Liability Trust Fund | -33 | | -33 | -138 | | -138 | -124 | | -1 |
| Other | -6 | i | -6 | -45 | | -45 | -21 | | - |
| Department of Labor: | | | • | 4.050 | | 4 050 | 4 005 | | 1.0 |
| Unemployment Trust Fund | -6 | i | -6 | -1,350 | | -1,350 | -1,065 | | -1,0 |
| Department of State: | /** | | (**) | 000 | | 000 | 005 | | 0 |
| Foreign Service Retirement and Disability Fund Department of Transportation: | (**) |) | (**) | -368 | | -368 | -295 | | -2 |
| Airport and Airway Trust Fund | -2 |) | -2 | -247 | • | -247 | -211 | | -2 |
| Highway Trust Fund | -343 | | -343 | -1,451 | | -1,451 | -2,119 | | -2,1 |
| Department of Veterans Affairs: | 010 | · ····· | 010 | 1,101 | | 1,101 | 2,110 | | <i></i> , י |
| National Service Life Insurance Fund | (** |) | (**) | -7 | · | -7 | -11 | | - |
| United States Government Life Insurance Fund | (**) | | (**) | (**) | | (**) | (**) | | (|
| Corps of Engineers | -32 | | -32 | | | -172 | -187 | | -1 |
| Other Defense Civil Programs: | | | | | | | | | |
| Military Retirement Fund | -1,836 | i | -1,836 | -7,025 | | -7,025 | -12,832 | | -12,8 |
| Educational Benefits Fund | , -1 | | -1 | -3 | | -3 | -3 | | , |
| Armed Forces Retirement Home | -1 | | -1 | -3 | ۰ | -3 | -3 | | |
| Environmental Protection Agency | -5 | | -5 | -21 | | -21 | -52 | | - |
| Office of Personnel Management: | | | | | | | | | |
| Civil Service Retirement and Disability Fund | -1 | | -1 | -14,720 | | -14,720 | -12,969 | | -12,9 |
| Social Security Administration: | | | | | | | | | |
| Federal Old-Age and Survivors Insurance Trust Fund | -174 | ۰ | -174 | -31,559 | | -31,559 | -30,625 | | -30,6 |
| Federal Disability Insurance Trust Fund | -14 | ۰ | -14 | -2,908 | | -2,908 | -2,029 | | -2,0 |
| Independent Agencies: | | | | | | | | | |
| Railroad Retirement Board | -7 | | -7 | -25 | · | -25 | -14 | · | - |
| Other | -3 | | -3 | -24 | | -24 | -19 | | - |
| Other | -36 | · | -36 | -145 | | -145 | -122 | | -1 |
| TotalInterest Received by Trust Funds | -2,695 | ····· | -2,695 | -65,877 | · | -65,877 | -67,299 | | -67,2 |
| Rents and Royalties on the Outer Continental Shelf Lands | | . 573 | -573 | | 1,957 | -1,957 | | 2,434 | -2,4 |
| TotalUndistributed Offsetting Receipts | -12,527 | 573 | -13,100 | -135,293 | 1,957 | -137,251 | -131,857 | 2,434 | -134,2 |
| otal Outlays | 701,361 | 59,426 | 641,935 | 2,638,057 | 202,239 | 2,435,818 | 2,315,388 | 198,634 | 2,116,7 |
| Total On-Budget | 570,572 | | 530,261 | 2,166,006 | | 2,005,934 | 1,865,425 | | 1,712,4 |
| - | | | 111,673 | | | 429,884 | | | 404,3 |
| Total Off-Budget | 130,789 | 19,115 | · · · | 472,051 | 42,107 | · · | 449,963 | 40,015 | |
| Fotal Surplus (+) or Deficit (-) | | | -128,640 | | | -839,585 | | | -531,8 |
| Total On-Budget | | | -138,000 | | | -811,871 | | | -516,1 |
| Total Off-Budget | | | +9,360 | | | -27,713 | | | -15,7 |

[\$ millions]

MEMORANDUM

Receipts Offset Against Outlays (In Millions)

| | Current | Comparable |
|---------------------------------------|----------------|--------------|
| | Fiscal Year to | Period Prior |
| | Date | Fiscal Year |
| Proprietary Receipts | 99,067 | 90,061 |
| Intrabudgetary Transactions | 530,089 | 492,072 |
| Governmental Receipts | 6,442 | 5,579 |
| Total Receipts Offset Against Outlays | 635,599 | 587,712 |
| | | |

1 Includes FICA and SECA tax credits, non-contributory military service credits, special benefits for the aged and credit for the unnegotiated OASI benefit checks.

Note: Details may not add to totals due to rounding.

... No Transactions

(**) Less than absolute value of \$500,000

Table 6. Means of Financing the Deficit or Disposition of Surplus by the U.S. Government, January 2025 and Other Periods

[\$ millions]

| | [\$ millio | ons] | | | | |
|--|------------|--|-------------------------|---------------------|---------------------------------------|------------------------|
| Assets and Liabilities Directly Related to | (-) denote | Net Transactions es net reduction o ity or asset accou | nts | C | ccount Balances urrent Fiscal Year | r |
| Budget Off-Budget Activity | This Month | Fiscal Yea This Year | r to Date Prior Year | Beginn This Year | ing of This Month | Close of This Month |
| Liability Accounts: | • • | • | ľ | • | | |
| Borrowing from the Public: | | | | | | |
| Treasury Securities, Issued Under General Financing Authorities: | | | | | | |
| Debt Held by the Public | 74,513 | 604,196 | 741,719 | 28,307,311 | 28,836,995 | 28,911,508 |
| Intragovernmental Holdings | -72,911 | 151,336 | 282,097 | 7,157,362 | 7,381,609 | 7,308,698 |
| Total Treasury Securities Outstanding | 1,601 | 755,533 | 1,023,816 | 35,464,674 | 36,218,605 | 36,220,207 |
| Plus Premium on Treasury Securities | -700 | -2,702 | 4,945 | 70,546 | 68,544 | 67,844 |
| Less Discount on Treasury Securities | 3,952 | 28,318 | 59,388 | 325,726 | 350,092 | 354,044 |
| Total Treasury Securities Net of Premium and Discount | -3,050 | 724,513 | 969,374 | 35,209,493 | 35,937,056 | 35,934,006 |
| Agency Securities, Issued Under Special Financing Authorities (See | | | | | | |
| Schedule B; for Other Agency Borrowing, See Schedule C) | 182 | 372 | 674 | 20,265 | 20,456 | 20,638 |
| Total Federal Securities | -2,868 | 724,885 | 970,048 | 35,229,758 | 35,957,512 | 35,954,643 |
| Deduct: | | | | | | |
| Federal Securities Held as Investments of Government Accounts | | | | | | |
| (See Schedule D) | -73,383 | 147,137 | 279,778 | 7,138,959 | 7,359,480 | 7,286,096 |
| Less Discount on Federal Securities Held as Investments of | | | | | | 100.05 |
| Government Accounts | -63 | 24,440 | 34,796 | 108,514 | 133,018 | 132,954 |
| Net Federal Securities Held as Investments of Government | 70 000 | 100 007 | 244.004 | 7 020 445 | 7 000 400 | 7 450 4 40 |
| Accounts | -73,320 | 122,697 | 244,981 | 7,030,445 | 7,226,462 | 7,153,142 |
| Total Borrowing from the Public | 70,451 | 602,188 | 725,066 | 28,199,313 | 28,731,050 | 28,801,501 |
| Accrued Interest Payable to the Public | 17,555 | 23,909 | 10,067 | 134,069 | 140,423 | 157,978 |
| Allocations of Special Drawing Rights | -34 | -6,035 | 1,711 | 155,795 | 149,795 | 149,760 |
| Uninvested Balances, Deposit Funds | 154,159 | 152,092 | -4,449 | 33,700 | 31,633 | 185,792 |
| Miscellaneous Liability Accounts (Includes Checks Outstanding Etc.) | -15,249 | 1,859 | 11,145 | 38,838 | 55,947 | 40,698 |
| Total Liability Accounts | 226,881 | 774,013 | 743,540 | 28,561,716 | 29,108,848 | 29,335,729 |
| Asset Accounts (Deduct) | | | | | | |
| Cash and Monetary Assets: | | | | | | |
| U.S. Treasury Operating Cash: | 74 400 | -92,700 | 200 502 | 005 705 | 704 000 | 793.025 |
| Federal Reserve Account ¹ Balance | 71,133 | -92,700 | 208,592 208,592 | 885,725 885,725 | 721,892 721,892 | 793,025 |
| | 71,100 | -32,700 | 200,392 | 000,720 | 721,032 | 195,020 |
| Special Drawing Rights: | -38 | 6.044 | 3,469 | 172 905 | 166,889 | 166 961 |
| Total Holdings SDR Certificates Issued to Federal Reserve Banks | | -6,044 -5,000 | , | 172,895 -10,200 | -15,200 | 166,851 -15,200 |
| Balance | -38 | -11,044 | 3,469 | 162,695 | 151,689 | 151,651 |
| Reserve Position on the U.S. Quota in the IMF: | | 11,011 | 0,100 | 102,000 | 101,000 | 101,001 |
| U.S. Subscription to International Monetary Fund: | | | | | | |
| Direct Quota Payments | | | | 111,629 | 111.629 | 111,629 |
| Maintenance of Value Adjustments | -26 | -4,361 | 1,237 | 942 | -3,393 | -3,419 |
| Letter of Credit Issued to IMF | 843 | -952 | -1,625 | -81,066 | -82,861 | -82,018 |
| Dollar Deposits with the IMF | (**) | (**) | 9 | -279 | -279 | -278 |
| Receivable/Payable (-) for Interim Maintenance of Value | | | | | | |
| Adjustments | 27 | 3,284 | -894 | -2,493 | 764 | 791 |
| Balance | 844 | -2,029 | -1,273 | 28,733 | 25,859 | 26,704 |
| Loans to International Monetary Fund | | | | (**) | (**) | (**) |
| Other Cash and Monetary Assets | 62 | -628 | 16 | 25,986 | 25,296 | 25,358 |
| Total Cash and Monetary Assets | 72,001 | -106,401 | 210,803 | 1,103,139 | 924,737 | 996,738 |
| Non-Federal Securities of the National Railroad Retirement | | | | | | |
| Investment Trust | -784 | -651 | 482 | 26,131 | 26,264 | 25,480 |
| Net Activity, Guaranteed Loan Financing (See Schedule E) | 774 | 890 | 3,454 | 109,710 | 109,826 | 110,600 |
| Net Activity, Direct Loan Financing (See Schedule E) | 27,418 | 43,565 | -2,656 | 1,505,907 | 1,522,054 | 1,549,472 |
| Miscellaneous Asset Accounts | | -117 | -59 | 13 | -111 | -103 |
| Total Asset Accounts | 99,418 | -62,713 | 212,023 | 2,744,901 | 2,582,770 | 2,682,187 |
| Excess of Liabilities (+) or Assets (-) | 127,463 | 836,727 | 531,517 | 25,816,815 | 26,526,079 | 26,653,542 |
| Transactions Not Applied to Current Year's Surplus or Deficit (See | | | | | | |
| Schedule A for Details) | 1,177 | 2,858 | 343 | | 1,681 | 2,858 |
| Total Budget and Off-Budget Federal Entities (Financing of Deficit (+) | | | | | | |
| | | | | | | |

1 Major sources of information used to determine Treasury's operating cash balance include Federal Reserve Banks, Treasury Regional Finance Centers, Internal Revenue Service Centers, various electronic systems, and information on the Public Debt. Information is presented on a modified cash basis. Deposits are reflected as received and withdrawals are reflected as processed.

Note: Details may not add to totals due to rounding.

... No Transactions

(**) Less than absolute value of \$500,000

Table 6. Schedule A-Analysis of Change in Excess of Liabilities of the U.S. Government, January 2025 and Other Periods

| | [\$ millions] | | |
|--|---------------|------------|------------|
| Clossification | This Month | Fiscal Yea | r to Date |
| Classification | This Month | This Year | Prior Year |
| Excess of Liabilities Beginning of Period: | | | |
| Based on Composition of Unified Budget in Preceding Period | 26,526,079 | 25,816,815 | 23,869,621 |
| Adjustments During Current Fiscal Year for Changes in Composition of | | | |
| Unified Budget: | | | |
| Revisions by Federal Agencies to the Prior Budget Results | | | 119,216 |
| Excess of Liabilities Beginning of Period (Current Basis) | 26,526,079 | 25,816,815 | 23,988,837 |
| Budget Surplus (-) or Deficit: | | | |
| Based on Composition of Unified Budget in Prior Fiscal Year | 128,640 | 839,585 | 531,860 |
| Total Surplus (-) or Deficit (Table 2) | 128,640 | 839,585 | 531,860 |
| Total-On-Budget (Table 2) | 138,000 | 811,871 | 516,137 |
| Total-Off-Budget (Table 2) | -9,360 | 27,713 | 15,723 |
| Transactions Not Applied to Current Year's Surplus or Deficit: | | | |
| Premium/Discount on Buyback of U.S. Treasury Securities | -1,176 | -3,935 | |
| Other | -1 | 1,077 | -343 |
| Total-Transactions Not Applied to Current Year's Surplus or Deficit | -1,177 | -2,858 | -343 |
| Excess of Liabilities Close of Period | 26,653,542 | 26,653,542 | 24,520,354 |

Note: Details may not add to totals due to rounding.

... No Transactions

Table 6. Schedule B-Securities Issued by Federal Agencies Under Special Financing Authorities, January 2025 and Other Periods [\$ millions]

| Classification | (-) de | Net Transactions notes net reducti liability accounts | on of | Account Balances Current Fiscal Year | | | |
|--|------------|---|------------|---|------------|------------|--|
| Classification | This Month | Fiscal Ye | ar to Date | Beginn | ning of | Close of | |
| | | This Year | Prior Year | This Year | This Month | This Month | |
| Agency Securities, Issued Under Special Financing Authorities: | | | | | | | |
| Obligations Guaranteed by the United States, Issued By: | | | | | | | |
| Department of Housing and Urban Development: | | | | | | | |
| Federal Housing Administration | | | | 19 | 19 | 19 | |
| Obligations Not Guaranteed by the United States, Issued By: | | | | | | | |
| Legislative Branch: | | | | | | | |
| Architect of the Capitol | | | (**) | (**) | (**) | (** | |
| Independent Agencies: | | | | | | | |
| Federal Communications Commission | | | | (**) | (**) | (** | |
| National Archives and Records Administration | ····· | · ····· | | (**) | (**) | (** | |
| Tennessee Valley Authority | 182 | 372 | 673 | 20,247 | 20,437 | 20,619 | |
| Total Agency Securities | 182 | 372 | 674 | 20,265 | 20,456 | 20,638 | |

Note: Details may not add to totals due to rounding.

(**) Less than absolute value of \$500,000

... No Transactions

Table 6. Schedule C (Memorandum)-Federal Agency Borrowing Financed Through the Issue of Treasury Securities, January 2025 and Other Periods

| | | Transactions | | Cı | ccount Balances Irrent Fiscal Year | |
|---|------------|-------------------------|-------------------------|----------------------|---------------------------------------|------------------------|
| Classification | This Month | Fiscal Yea This Year | r to Date Prior Year | Beginni This Year | ng of This Month | Close of This Month |
| | | | | inio i oui | | |
| Sorrowing from the US Treasury: Department of Agriculture: | | | | | | |
| Office of the Secretary: | | | | | | |
| Food Supply Chain and Agriculture Pandemic Response | | 26 | | | 26 | : |
| Farm Service Agency: | | 20 | | | 20 | |
| Commodity Credit Corporation | 1,626 | 1,817 | -4,780 | 13.920 | 14,111 | 15,7 |
| Agricultural Credit Insurance Fund | 233 | 1,027 | 931 | 19,191 | 19,985 | 20,2 |
| Farm Storage Facility Loans | 2 | 77 | 167 | 1,858 | 1,933 | 1,9 |
| Rural Housing Service: | | | | | | |
| Rural Housing Insurance | 96 | 408 | 545 | 21,404 | 21,716 | 21,8 |
| Rural Community Facility Loans Fund | 29 | 262 | 407 | 12,940 | 13,173 | 13,2 |
| Rural Business - Cooperative Service: | | | | | | |
| Rural Business and Industry Loans | | | | 147 | 147 | 1 |
| Rural Development Loan Fund | 1 | 2 | 5 | 261 | 263 | 2 |
| Rural Economic Development Loan Fund | 7 | 19 | 18 | 259 | 271 | 2 |
| Renewable Energy Guaranteed Loan Account | (**) | 1 | | 31 | 31 | |
| Rural Microenterprise Investment Loans | (**) | (**) | 1 | 42 | 42 | |
| Biorefinery Assistance Loan Account | | ••••• | | 230 | 230 | 2 |
| Rural Utilities Service: | 40 | 200 | 200 | 45 407 | | 45.0 |
| Rural Water and Waste Disposal Fund | 43 256 | 360 | 390 | 15,197 | 15,514 | 15,5 |
| Rural Electrification and Telecommunications Fund Rural Telephone Bank | | 1,162 | 487 | 10,998 | 11,904 56 | 12,1 |
| Distance Learning and Telemedicine Program | | 32 | 35 | 56 605 | 633 | (|
| Foreign Agricultural Service | | | | 199 | 199 | 1 |
| Department of Commerce: | | | | 133 | 155 | |
| National Oceanic and Atmospheric Administration: | | | | | | |
| Fisheries Finance | (**) | 6 | 97 | 446 | 452 | 4 |
| Department of DefenseMilitary Programs: | () | Ũ | 0. | | | |
| Family Housing Improvement Loans | | | | 1,739 | 1,739 | 1,7 |
| Defense Agencies | | | | 259 | 259 | 2 |
| Department of Education: | | | | | | |
| College Housing and Academic Facilities Loans | | | | 1 | 1 | |
| Historically Black College and University Capital Financing | | | | | | |
| Fund | | | | 37 | 37 | 4 457 5 |
| Federal Direct Student Loans | | 49,786 | 65,069 | 1,107,801 | 1,157,586 | 1,157,5 |
| Teach Grant Loans | | 17 -27 | 10 -204 | 576 | 592 | 10 5 |
| Temporary Student Loan Purchase Authority Federal Family Education Loans | | | | 18,557 28,355 | 18,530 28,355 | 18,5 28,3 |
| Department of Energy: | | | | 20,000 | 20,000 | 20,0 |
| Bonneville Power Administration Fund | | 340 | -44 | 5,961 | 6,301 | 6,3 |
| Western Area Power Administration - Recovery Act | | | | 76 | 76 | 0,0 |
| Title 17 Innovative Technology Loans | 2 | 3 | 4 | 724 | 725 | 7 |
| Department of Health and Human Services: | | | | | | |
| Consumer Operated and Oriented Plan | | | | 387 | 387 | 3 |
| Consumer Operated and Oriented Plan Program Contingency Fund | | | | 100 | 100 | 1 |
| Department of Homeland Security: | | | | | | |
| National Flood Insurance Fund | | | | 20,525 | 20,525 | 20,5 |
| Disaster Assistance Loan Fund | 1 | 2 | 2 | 7 | 8 | |
| Department of Housing and Urban Development: | | | | | | |
| Public and Indian Housing Programs: | | | | | | |
| Low-Rent Public Housing - Loans and Other Expenses | | ······ | | 32 | 32 | |
| Native Hawaiian Housing Loans | | (**) | (**) | 6 | 6 | |
| | | | | | | |
| Housing Programs: | | | | 1 | 1 | |
| Housing Programs: Emergency Homeowners' Relief Fund | | | | | | |
| Housing Programs: Emergency Homeowners' Relief Fund Federal Housing Administration | | | | 127,298 | 127,298 | 127,2 |
| Housing Programs: Emergency Homeowners' Relief Fund Federal Housing Administration Home Ownership Preservation Equity Fund | | | | 127,298 7 | 7 | |
| Housing Programs: Emergency Homeowners' Relief Fund Federal Housing Administration Home Ownership Preservation Equity Fund Green Retrofit Program for Multifamily Housing-Recovery Act | | | | 127,298 | | |
| Housing Programs: Emergency Homeowners' Relief Fund Federal Housing Administration Home Ownership Preservation Equity Fund Green Retrofit Program for Multifamily Housing-Recovery Act Department of the Interior: | ····· | 11 | ····· | 127,298 7 266 | 7 277 | 2 |
| Housing Programs: Emergency Homeowners' Relief Fund Federal Housing Administration Home Ownership Preservation Equity Fund Green Retrofit Program for Multifamily Housing-Recovery Act | | | | 127,298 7 | 7 | 127,2 2 (|

Table 6. Schedule C (Memorandum)-Federal Agency Borrowing Financed Through the Issue of Treasury Securities, January 2025 and Other Periods - Continued

| | | Transactions | | Account Balances Current Fiscal Year | | | | |
|---|------------|--------------|------------|---|---------------|-------------------|--|--|
| Classification | This Manth | Fiscal Yea | r to Date | Beginn | ing of | Close of | | |
| | This Month | This Year | Prior Year | This Year | This Month | This Month | | |
| Borrowing from the US Treasury: - Continued | | | | | | | | |
| Department of Labor: | | | | | | | | |
| Black Lung Disability Trust Fund | | ······ | | 4,969 | 4,969 | 4,96 | | |
| Department of State: | | | | | | | | |
| Repatriation Loans | (**) | 2 | 1 | 5 | 6 | | | |
| Department of Transportation: | | | | | | | | |
| Federal Highway Administration: | | . ==0 | | (0.000 | | | | |
| Transportation Infrastructure Finance and Innovation Fund | 1,516 | 1,776 | 299 | 19,800 | 20,060 | 21,57 | | |
| Federal Railroad Administration: | | 450 | 070 | 0.400 | 0.507 | 0.04 | | |
| Railroad Rehabilitation and Improvement Loan Fund | 411 | 458 | 272 | 2,460 | 2,507 | 2,91 | | |
| Other Maritime Administration: | ••••• | | | (**) | (**) | (* | | |
| Maritime Guaranteed Loan (Title XI) Fund | | | | 5 | 5 | | | |
| Maritime Guaranteed Loan (Title XI) FBB Financing Account | | | | 8 | 8 | | | |
| Department of the Treasury: | | | | 0 | 0 | | | |
| Departmental Offices: | | | | | | | | |
| Community Development Financial Institutions Fund | | 4 | 1 | 110 | 114 | 11 | | |
| Temporary Credit and Liquidity Program | | | | 927 | 927 | 92 | | |
| Small Business Lending Financing Fund | | | | 31 | 31 | | | |
| ESF - Economic Stabilization Program | | -1,498 | -6,195 | 5,698 | 4,201 | 4,20 | | |
| Federal Financing Bank Revolving Fund | 5,745 | 31,467 | 44,193 | 177,292 | 203,015 | 208,76 | | |
| Department of Veterans Affairs: | | | | | | | | |
| Veterans Housing Benefit Program Fund | -465 | 2,411 | 231 | 861 | 3,738 | 3,27 | | |
| Native American Veteran Housing Fund | | 9 | 8 | 97 | 106 | 1(| | |
| Vocational Rehabilitation Loan Fund | | 1 | 1 | 1 | 1 | | | |
| Environmental Protection Agency: | | | | | | | | |
| Water Infrastructure Finance and Innovation Loan Program | 451 | 1,083 | 2,032 | 6,882 | 7,514 | 7,96 | | |
| International Assistance Programs: | | | | | | | | |
| International Security Assistance: | | | | | | | | |
| Foreign Military Loan Program | | 3,940 | 1,945 | 1,945 | 5,885 | 5,88 | | |
| Military Debt Reduction | | ····· | | 41 | 41 | 2 | | |
| Agency for International Development: | | | | | | | | |
| Development Credit Authority Loan Fund | 495 | 495 | | 275 | 275 | 77 | | |
| International Monetary Programs | -4 | 3,641 | | | 3,645 | 3,64 | | |
| United States International Development Finance Corporation | 208 | 975 | 647 | 12,314 | 13,081 | 13,28 | | |
| Small Business Administration: | | | | 0 =00 | | 0 == | | |
| Business Loan Fund | | -16 | 68 | 2,792 | 2,776 | 2,77 | | |
| Disaster Loan Fund | | -4,169 | -2,661 | 261,870 | 257,702 | 257,70 | | |
| Independent Agencies: | | F | 454 | 11 200 | 11 200 | 44.00 | | |
| Export-Import Bank of the United States Presidio Trust | | 5 | 154 | 11,200 | 11,206 250 | 11,20 | | |
| Railroad Retirement Board: | ••••• | | | 250 | 250 | 25 | | |
| Social Security Equivalent Benefit Account | 447 | 1,741 | 1,750 | 4,605 | 5,898 | 6,34 | | |
| Other: | | 1,741 | 1,750 | 4,000 | 5,030 | 0,0- | | |
| Borrowing from the US Treasury - Other | | | | 1 | 1 | | | |
| Total Borrowing from the US Treasury | 11,106 | 97,656 | 105,886 | 1,924,971 | 2,011,520 | 2,022,62 | | |
| | | 51,000 | 100,000 | 1,524,571 | 2,011,020 | 2,022,02 | | |
| Borrowing from the Federal Financing Bank: | | | | | | | | |
| Department of Agriculture: Rural Utilities Service: | | | | | | | | |
| Rural Electrification and Telecommunications Fund | 200 | 187 | -116 | 54,332 | 54,319 | 54,5 ² | | |
| Department of Education: | 200 | 107 | -110 | 54,552 | 54,515 | 54,5 | | |
| Historically Black College and University Capital Financing Fund | 2 | 80 | 28 | 547 | 625 | 62 | | |
| Department of Energy: | 2 | | 20 | 547 | 020 | 02 | | |
| Advanced Technology Vehicles Manufacturing Loans | 5,112 | 10,632 | 832 | 1,971 | 7,492 | 12,60 | | |
| Title 17 Innovative Technology Loans | 426 | 414 | -195 | 14,965 | 14,953 | 15,3 | | |
| Department of Health and Human Services: | 120 | | | ,000 | ,000 | ,01 | | |
| Health Maintenance Organization Loan and Loan Guarantee Fund | | ····· | | (**) | (**) | (* | | |
| Department of Housing and Urban Development: | | | | | | (| | |
| Housing Programs: | | | | | | | | |
| Federal Housing Administration | 5 | 11 | -11 | 2,823 | 2,829 | 2,8 | | |
| - | | | | | | , | | |

Table 6. Schedule C (Memorandum)-Federal Agency Borrowing Financed Through the Issue of Treasury Securities, January 2025 and Other Periods - Continued

| | [\$ milli | ons] | | | | | | |
|---|------------|----------------------|-----------|---|------------|------------|--|--|
| | | Transactions | | Account Balances Current Fiscal Year | | | | |
| Classification | This Manth | Fiscal Yea | r to Date | Beginn | ing of | Close of | | |
| | This Month | This Year Prior Year | | This Year | This Month | This Month | | |
| Borrowing from the Federal Financing Bank: - Continued | | | | | | | | |
| Maritime Administration: | | | | | | | | |
| Maritime Guaranteed Loan (Title XI) FFB Financing Account | | -4 | -4 | 317 | 313 | 313 | | |
| Department of the Treasury: | | | | | | | | |
| Departmental Offices: | | | | | | | | |
| Community Development Financial Institutions Fund | | 63 | -6 | 1,324 | 1,387 | 1,387 | | |
| Department of Veterans Affairs: | | | | | | | | |
| Guaranteed Transitional Housing Loans for Homeless Veterans | (**) | (**) | (**) | 4 | 4 | 4 | | |
| International Assistance Programs: | | | | | | | | |
| Agency for International Development: | | | | | | | | |
| Sovereign Credit Direct Loan Financing Account | | 20,000 | | | 20,000 | 20,000 | | |
| Independent Agencies: | | | | | | | | |
| Federal Deposit Insurance Corporation | | | | | | | | |
| FDIC (acting in its capacity as Receiver) | | | 43,333 | 93,333 | 93,333 | 93,333 | | |
| National Credit Union Administration | | | 1 | | | | | |
| Postal Service | | | | 15,000 | 15,000 | 15,000 | | |
| Total Borrowing from the Federal Financing Bank | 5,745 | 31,384 | 43,861 | 184,616 | 210,255 | 216,000 | | |

Note: Details may not add to totals due to rounding.

Note: This table includes lending by the Federal Financing Bank accomplished by the purchase of agency financial assets, by the acquisition of agency debt securities, and by direct loans on behalf of an agency. The Federal Financing Bank borrows from Treasury and issues its own securities and in turn may loan

these funds to agencies in lieu of agencies borrowing directly through Treasury or issuing their own securities.

... No Transactions

(**) Less than absolute value of \$500,000

Table 6. Schedule D-Investments of Federal Government Accounts in Federal Securities, January 2025 and Other Periods

[\$ millions]

| | [\$ milli Net F | onsj Purchases or Sales | Securiti | es Held as Invest | ments | | | |
|--|--------------------|----------------------------|--------------------------|---------------------|------------|------------------------|--|--|
| Classification | | | ., | Current Fiscal Year | | | | |
| | This Month | Fiscal Yea This Year | ar to Date Prior Year | Beginn This Year | This Month | Close of This Month | | |
| Federal Funds: | | | | | | | | |
| Department of Agriculture | -111 | -100 | (**) | 385 | 396 | 28 | | |
| Department of Commerce | 2 | 2 | 2 | | | 2 | | |
| Department of DefenseMilitary Programs: | | | | | | | | |
| Defense Cooperation Account | | | | 9 | 9 | ę | | |
| Department of Energy | 1,930 | 2,368 | 562 | 70,364 | 70,803 | 72,732 | | |
| Department of Health and Human Services | 208 | 23,840 | 20,750 | | 23,632 | 23,840 | | |
| Department of Homeland Security | | -4,948 | 408 | 4,948 | | | | |
| Department of Housing and Urban Development: | | | | | | | | |
| Housing Programs: | | | | | | | | |
| Federal Housing Administration Fund | 1,485 | 3,984 | 2,830 | 155,941 | 158,440 | 159,928 | | |
| Government National Mortgage Association: | 00 | 4 070 | 4 007 | 00.405 | 04.000 | 05.00 | | |
| Guarantees of Mortgage-Backed Securities | 93 | 1,876 | 1,937 | 23,185 | 24,969 | 25,062 | | |
| Department of the Interior | -12,633 | -10,744 | 1,839 | 31,072 | 32,961 | 20,328 | | |
| Department of Justice Department of Labor | -6 | -124 | 62 | 3,475 | 3,339 | 3,35 | | |
| • | -0 | 2,967 | 4,301 | 63,366 | 66,340 | 66,334 | | |
| Department of State: Foreign Service Retirement and Disability Fund | 4 | 12 | 16 | 412 | 420 | 423 | | |
| Other | | | | 412 | 420 | 42. | | |
| Department of Transportation | | 45 | | 2,586 | 2,575 | 2,63 | | |
| Department of the Treasury | -158 | 6,919 | -596 | 18,774 | 25,851 | 2,03 | | |
| Department of Veterans Affairs: | -150 | 0,919 | -030 | 10,774 | 23,031 | 20,002 | | |
| Veterans Reopened Insurance Fund | (**) | -1 | -2 | 25 | 24 | 24 | | |
| National Service Life Insurance | 7 | 37 | 13 | 64 | 94 | 10' | | |
| Servicemen'S Group Life Insurance Fund | 64 | 223 | 197 | 4,225 | 4,384 | 4,448 | | |
| Other Defense Civil Programs: | • | 220 | | .,==0 | 1,001 | ., | | |
| Uniformed Services Retiree Health Care Fund | -924 | 24,053 | 26,249 | 386,778 | 411,755 | 410,830 | | |
| International Assistance Programs | 142 | 240 | 162 | 6,753 | 6,851 | 6,993 | | |
| Office of Personnel Management: | | | | -, | -, | -, | | |
| Postal Service Contributions | -726 | -1,560 | -1,129 | 28,197 | 27,363 | 26,630 | | |
| Independent Agencies: | | , | , | , | , | , | | |
| Federal Deposit Insurance Corporation: | | | | | | | | |
| Deposit Insurance Fund | 42 | 9,333 | -16,569 | 88,950 | 98,241 | 98,283 | | |
| FSLIC Resolution Fund | 4 | 15 | 18 | 983 | 995 | 998 | | |
| Federal Housing Finance Agency | -32 | 80 | 77 | 178 | 289 | 25 | | |
| National Credit Union Administration | -20 | 679 | 464 | 23,886 | 24,585 | 24,565 | | |
| Postal Service | -1,393 | -115 | -639 | 19,447 | 20,726 | 19,332 | | |
| Other | | | | | | | | |
| Treasury Securities | -11 | -83 | 599 | 13,289 | 13,216 | 13,20 | | |
| Other | 110 | 2,521 | 2,283 | 1,859 | 4,270 | 4,380 | | |
| Total Treasury Securities | -11,855 | 61,519 | 43,854 | 949,172 | 1,022,545 | 1,010,690 | | |
| Total Federal Funds | -11,855 | 61,519 | 43,854 | 949,172 | 1,022,545 | 1,010,690 | | |
| Trust Funds: | | | | | | | | |
| Legislative Branch: | | | | | | | | |
| Library of Congress | (**) | (**) | 1 | 66 | 65 | 65 | | |
| United States Tax Court | (**) | (**) | (**) | 14 | 14 | 14 | | |
| Other | (**) | 1 | 2 | 34 | 35 | 35 | | |
| Judicial Branch: | | | | | | | | |
| Judicial Retirement Funds | 58 | 94 | 78 | 2,169 | 2,205 | 2,262 | | |
| Department of Agriculture | | 1 | | 6 | 6 | (| | |
| Department of DefenseMilitary Programs: | | | | | | | | |
| Voluntary Separation Incentive Fund | (**) | -1 | -1 | 35 | 35 | 3 | | |
| Other | -13 | -216 | -54 | 1,181 | 978 | 96 | | |
| Department of Health and Human Services: | | | | | | | | |
| Federal Supplementary Medical Insurance Trust Fund | -36,415 | -31,396 | 26,573 | 164,412 | 169,431 | 133,016 | | |
| Other | -6,677 | -4,623 | 18,639 | 239,600 | 241,654 | 234,97 | | |
| Department of Homeland Security | 33 | 272 | 262 | 12,480 | 12,720 | 12,75 | | |
| Department of the Interior | 4 | 38 | 30 | 743 | 777 | 78 | | |
| Department of Labor: | | | | | | | | |
| | -2,592 | -6,031 | -3,658 | 88,030 | 84,591 | 81,999 | | |
| Unemployment Trust Fund | | | | | | | | |
| Other Department of State: | -8 | -28 | -23 | 77 | 57 | 49 | | |

Table 6. Schedule D-Investments of Federal Government Accounts in Federal Securities, January 2025 and Other Periods - Continued

| [\$ | millions] |
|-----|-----------|
|-----|-----------|

| Classification | Net I | Purchases or Sales | s (-) | Securities Held as Investments Current Fiscal Year | | | | |
|--|------------|--------------------|------------|---|------------|------------|--|--|
| Classification | | Fiscal Yea | ar to Date | Beginn | Close of | | | |
| | This Month | This Year | Prior Year | This Year | This Month | This Month | | |
| Trust Funds: - Continued | | | | | | | | |
| Other | | | (**) | 49 | 49 | 49 | | |
| Department of Transportation: | | | | | | | | |
| Airport and Airway Trust Fund | -778 | -1,056 | 850 | 16,677 | 16,399 | 15,621 | | |
| Highway Trust Fund | -1,265 | -4,850 | -2,858 | 96,549 | 92,965 | 91,699 | | |
| Department of the Treasury | -94 | -395 | -457 | 4,719 | 4,417 | 4,323 | | |
| Department of Veterans Affairs: | | | | | | | | |
| General Post Fund, National Homes | | | | 120 | 120 | 120 | | |
| National Service Life Insurance | -22 | -61 | -69 | 586 | 546 | 525 | | |
| United States Government Life Insurance Fund | (**) | (**) | (**) | 1 | 1 | 1 | | |
| Veterans Special Life Insurance Fund | -12 | -32 | -36 | 663 | 643 | 631 | | |
| Corps of Engineers | 177 | 799 | 814 | 10,527 | 11,149 | 11,326 | | |
| Other Defense Civil Programs: | | | | | | | | |
| Military Retirement Fund | -2,707 | 181,766 | 216,415 | 1,599,141 | 1,783,614 | 1,780,907 | | |
| Other | -5 | -38 | -45 | 937 | 905 | 900 | | |
| Environmental Protection Agency | -14 | 130 | 395 | 13,166 | 13,310 | 13,296 | | |
| National Aeronautics and Space Administration | 1 | 1 | 1 | 16 | 16 | 16 | | |
| Office of Personnel Management: | | | | | | | | |
| Civil Service Retirement and Disability Fund | | | | | | | | |
| Treasury Securities | -22,670 | -20,039 | -3,758 | 1,072,349 | 1,074,979 | 1,052,309 | | |
| Employees Life Insurance Fund | 164 | 421 | 269 | 55,035 | 55,292 | 55,457 | | |
| Employees and Retired Employees Health Benefits Fund | 444 | -1,527 | -1,694 | 23,768 | 21,798 | 22,241 | | |
| Social Security Administration: | | | | | | | | |
| Federal Old-Age and Survivors Insurance Trust Fund | 5,394 | -38,613 | -24,444 | 2,582,205 | 2,538,198 | 2,543,592 | | |
| Federal Disability Insurance Trust Fund | 5,033 | 10,366 | 8,545 | 177,775 | 183,107 | 188,140 | | |
| Independent Agencies: | , | , | , | | , | , | | |
| Harry S Truman Scholarship Foundation | 19 | 19 | 30 | 35 | 35 | 53 | | |
| Japan-United States Friendship Commission | | | -1 | 35 | 35 | 35 | | |
| Railroad Retirement Board | | | | | | | | |
| Treasury Securities | 441 | 615 | 47 | 2.876 | 3.050 | 3,491 | | |
| Agency Securities | | -2 | | 3 | 1 | 1 | | |
| Other | | | | | | | | |
| Treasury Securities | 37 | -174 | -52 | 2,129 | 1,918 | 1,955 | | |
| Total Treasury Securities | -61,528 | 85,620 | 235,924 | 6,189,784 | 6,336,933 | 6,275,405 | | |
| Total Agency Securities | 01,020 | -2 | | 3 | 1 | 1 | | |
| Total Trust Funds | -61,528 | 85,618 | 235,924 | 6,189,788 | 6,336,934 | 6,275,406 | | |
| Grand Total | -73,383 | 147,137 | 279,778 | 7,138,959 | 7,359,480 | 7,286,096 | | |
| | -13,383 | 147,137 | 219,110 | 1,100,909 | 1,309,460 | 1,200,090 | | |

Note: Details may not add to totals due to rounding.

Note: Investments are in Treasury securities unless otherwise noted.

... No Transactions

(**) Less than absolute value of \$500,000

Table 6. Schedule E-Net Activity, Guaranteed and Direct Loan Financing, January 2025 and Other Periods [\$ millions]

| | [\$ milli | ons] | | | | | | |
|--|------------|--|------------|---|------------|------------------------|--|--|
| Classification | | Net Transactions notes net reductio asset accounts | n of | Account Balances Current Fiscal Year | | | | |
| | | Fiscal Yea | r to Date | Beginn | | | | |
| | This Month | This Year | Prior Year | This Year | This Month | Close of This Month | | |
| | I | This real | Thorread | | | | | |
| Guaranteed Loan Financing Activity: | | | | | | | | |
| Department of Agriculture: | | | | | | | | |
| Office of the Secretary: | | | | | | | | |
| Food Supply Chain and Agriculture Pandemic Response | | 26 | -3 | -28 | -2 | -2 | | |
| Farm Service Agency: | (**) | 05 | 22 | 07 | 2 | | | |
| Commodity Credit Corporation Export Fund | (**) | -35 | -32 | 27 | -8 | - | | |
| Agricultural Credit Insurance Fund | 323 | 315 | -40 | -197 | -205 | 118 | | |
| Natural Resources Conservation Service: | | | | (**) | (**) | (** | | |
| Agricultural Resource Conservation Demonstration Program Rural Housing Service: | | | | (**) | (**) | (** | | |
| Rural Community Facility Loans | (**) | (**) | -1 | 1 | 1 | | | |
| Rural Housing Insurance Fund | -47 | -71 | -43 | 2,470 | 2,446 | 2,399 | | |
| Rural Business - Cooperative Service: | 11 | , , | -10 | 2,470 | 2,440 | 2,000 | | |
| Rural Business and Industry Loans | 60 | 79 | -14 | -15 | 4 | 64 | | |
| Renewable Energy Guaranteed Loan Account | (**) | (**) | (**) | 19 | 19 | 19 | | |
| Biorefinery Assistance Loan Account | | -7 | | 91 | 83 | 83 | | |
| Rural Utilities Service: | | | | | | | | |
| Rural Water and Waste Disposal Fund | (**) | (**) | (**) | -25 | -25 | -25 | | |
| Department of Commerce: | . , | . , | | | | | | |
| General Administration: | | | | | | | | |
| Emergency Oil, Gas, and Steel Account | | | | 5 | 5 | Ę | | |
| Department of DefenseMilitary Programs | | | | -28 | -28 | -28 | | |
| Department of Education: | | | | | | | | |
| Office of Student Financial Assistance: | | | | | | | | |
| Federal Family Education Loans | -125 | -423 | -571 | -19,319 | -19,617 | -19,742 | | |
| Department of Energy: | | | | | | | | |
| Title 17 Innovative Technology Loans | (**) | (**) | | -83 | -83 | -83 | | |
| Tribal Energy Direct Loan Financing Account | | -1 | | -1 | -2 | -2 | | |
| Department of Health and Human Services: | | | | | | | | |
| Health Resources and Services Administration: | | | (++) | | | - | | |
| Health Center Loans | | | (**) | -2 | -2 | -2 | | |
| Health Education Assitance Loans | | | | -70 | -70 | -7(| | |
| Department of Housing and Urban Development: | | | | | | | | |
| Public and Indian Housing Programs: Indian Housing Loans | (**) | -1 | -4 | -47 | -49 | -48 | | |
| Native Hawaiian Housing Loans | (**) | (**) | (**) | (**) | -43 | (**) | | |
| Community Planning and Development: | () | () | () | () | • | (| | |
| Community Development Loans | | (**) | -1 | -2 | -2 | -2 | | |
| Housing Programs: | | () | | | | | | |
| FHA-Mutual Mortgage Insurance Loans | -1,166 | -5,143 | -423 | 92,118 | 88,141 | 86,975 | | |
| FHA-General and Special Risk Fund | -155 | -811 | 702 | 13,974 | 13,318 | 13,163 | | |
| Home Ownership Preservation Entity Fund | (**) | (**) | (**) | 4 | 4 | 2 | | |
| Government National Mortgage Association: | | | | | | | | |
| Guarantees of Mortgage-Backed Securities | -470 | -1,895 | -1,823 | 1,148 | -278 | -748 | | |
| Department of the Interior: | | | | | | | | |
| Bureau of Indian Affairs and Bureau of Indian Education | (**) | (**) | 1 | -58 | -58 | -58 | | |
| Department of Transportation: | | | | | | | | |
| Federal Highway Administration: | | | | | | | | |
| Transportation Infrastructure Finance and Innovation Fund | | | | (**) | (**) | (** | | |
| Maritime Administration: | | | | | | | | |
| Maritime Guaranteed Loan (Title XI) Fund | (**) | (**) | (**) | -176 | -176 | -176 | | |
| Department of the Treasury: | | | | | | | | |
| Departmental Offices: | | | | | | | | |
| Air Transportation Stabilization Fund | | | | (**) | (**) | (** | | |
| Troubled Assets Insurance Financing Fund | | | | (**) | (**) | (** | | |
| Department of Veterans Affairs: | | | | | | | | |
| Veterans Benefits Administration: | | 000 | 0.40 | 0.447 | 0.050 | 0.75 | | |
| Veterans Housing Benefit Program Fund | -96 | -338 | -249 | -8,417 | -8,659 | -8,755 | | |
| International Assistance Programs: Other | | -19 | | | -19 | -19 | | |
| | | -19 | | | -19 | -18 | | |
| | | | | | | | | |

Table 6. Schedule E-Net Activity, Guaranteed and Direct Loan Financing, January 2025 and Other Periods - Continued [\$ millions]

| Classification | | Net Transactions notes net reduction asset accounts | A Cu | | | |
|--|------------|---|------------|---------------|-------------|------------|
| | | Fiscal Yea | r to Date | Beginn | Close of | |
| | This Month | This Year | Prior Year | This Year | This Month | This Month |
| | | | | | | |
| Guaranteed Loan Financing Activity: - Continued | | | | | | |
| Agency for International Development: | | | | | | |
| Ukraine Export Credit Insurance Fund | | | | -267 | -267 | -267 |
| Loan Guarantees to Israel | | | | -895 | -895 | -895 |
| Urban and Environmental Credit Guaranteed Loans | | | | -38 | -38 | -38 |
| Microenterprise and Small Enterprise Development Development Credit Authority Loan Fund | | | | (**) -99 | (**) -99 | -99 |
| Tunisia Loan Fund | | | | -614 | -614 | -614 |
| Overseas Private Investment Corporation | | | | 278 | 278 | 278 |
| United States International Development Finance Corporation | -18 | -66 | -273 | -280 | -329 | -347 |
| Microenterprise and Small Enterprise Development | | | | (**) | (**) | (** |
| Urban and Environmental Credit | 1 | 1 | 2 | 18 | 18 | 19 |
| Small Business Administration: | | | | | | |
| Business Loan Fund | -189 | -734 | -710 | -51,738 | -52,283 | -52,472 |
| Independent Agencies: | | | | | | |
| Export-Import Bank of the United States | -39 | -140 | -586 | -5,982 | -6,083 | -6,122 |
| Net Activity, Guaranteed Loan Financing | -1,921 | -9,265 | -4,068 | 21,769 | 14,424 | 12,504 |
| Direct Loan Financing Activity: | | | | | | |
| Department of Agriculture: | | | | | | |
| Farm Service Agency: | | | | | | |
| Agricultural Credit Insurance Fund | -129 | -52 | 66 | 17,201 | 17,278 | 17,149 |
| Farm Storage Facility Loans | -6 | 11 | 48 | 1,450 | 1,467 | 1,461 |
| Rural Housing Service: | | | | | | |
| Rural Community Facility Loans Fund | 7 | 36 | 67 | 12,141 | 12,170 | 12,178 |
| Rural Housing Insurance Fund | -40 | -111 | 26 | 16,264 | 16,193 | 16,153 |
| Multifamily Housing Revitalization Loan Account | | | | 524 | 524 | 524 |
| Rural Business - Cooperative Service: | | | | | | |
| Rural Business and Industry Loan Fund | (**) | (**) | (**) | (**) | (**) | (** |
| Rural Development Loan Fund | (**) | -5 | -6 | 235 | 230 | 230 |
| Rural Economic Development Loan Fund | 4 | 5 | 5 | 221 | 222 | 226 |
| Rural Microenterprise Investment Loans Rural Utilities Service: | (**) | -1 | (**) | 37 | 37 | 37 |
| Rural Water and Waste Disposal Loans | -22 | 150 | 72 | 13,610 | 13,782 | 13,760 |
| Rural Electrification and Telecommunications Fund | 399 | 1,159 | 582 | 61,239 | 62,000 | 62,398 |
| Rural Telephone Bank | (**) | -1 | -1 | 42 | 42 | 42 |
| Distance Learning and Telemedicine Program | (**) | 14 | 13 | 550 | 563 | 563 |
| Rural Development Insurance Fund | | | | 1,065 | 1,065 | 1,065 |
| Foreign Agricultural Service: | | | | ., | ., | ., |
| P.L. 480 Direct Loan Fund | -1 | -14 | -21 | 174 | 162 | 160 |
| International Debt Reduction | -5 | -31 | -8 | -151 | -178 | -182 |
| Department of Commerce: | | | | | | |
| National Oceanic and Atmospheric Administration: | | | | | | |
| Fisheries Finance | -2 | -17 | 86 | 340 | 325 | 323 |
| Department of DefenseMilitary Programs | -14 | -52 | -40 | 1,993 | 1,955 | 1,941 |
| Department of Education: | | | | | | |
| Office of Postsecondary Education: | | | | | | |
| College Housing and Academic Facilities Loans | (**) | (**) | (**) | 1 | 1 | |
| Historically Black College and University Capital Financing | | | | | | |
| Fund | 2 | 80 | 27 | 474 | 552 | 554 |
| Office of Student Financial Assistance: | | | | | | |
| Federal Direct Student Loans | -6,433 | -34,730 | -34,875 | 827,555 | 799,258 | 792,82 |
| Teach Grant Loans | -2 | -26 | -31 | 458 | 434 | 432 |
| Temporary Student Loan Purchase Authority | -7 | -97 | -1,272 | 23,990 | 23,899 | 23,892 |
| Department of Energy: | E 075 | 40 5 47 | 40 | 660 | 6 405 | 44.044 |
| Advanced Technology Vehicles Manufacturing Loans | 5,075 | 10,547 | -43 | 662 15 204 | 6,135 | 11,210 |
| Title 17 Innovative Technology Loans Department of Health and Human Services: | 398 | 407 | -103 | 15,294 | 15,303 | 15,701 |
| Consumer Operated and Oriented Plan | | -26 | -3 | 63 | 37 | 37 |
| Consumer Operated and Oriented Plan Program Contingency Fund | | -20 | -3 | 49 | 16 | 16 |
| | | | - 1 | 73 | 10 | |
| Department of Homeland Security: | | | | | | |

Table 6. Schedule E-Net Activity, Guaranteed and Direct Loan Financing, January 2025 and Other Periods - Continued

[\$ millions]

| | [\$ millio | ons] | | | | | |
|---|------------|--|---|--------------|-------------|---------------------------------------|--|
| Classification | (-) der | Net Transactions notes net reductio asset accounts | Account Balances Current Fiscal Year | | | | |
| | This Month | Fiscal Yea | ar to Date | Beginning of | | Close of | |
| | | This Year | Prior Year | This Year | This Month | This Month | |
| Direct Loop Financing Activity, Continued | | | | | | | |
| Direct Loan Financing Activity: - Continued Department of Housing and Urban Development: | | | | | | | |
| Housing Programs: | | | | | | | |
| Emergency Homeowners' Relief Fund | (**) | (**) | (**) | (**) | -1 | -* | |
| FHA-Mutual Mortgage Insurance Loans | | | | (**) | (**) | (** | |
| FHA-General and Special Risk Fund | 5 | 12 | -13 | 3,193 | 3,200 | 3,20 | |
| Green Retrofit Program for Multifamily Housing Fund | 1 | 2 | (**) | 12 | 14 | 1: | |
| Department of the Interior: | | | | | | | |
| Bureau of Reclamation | | | | 24 | 24 | 24 | |
| Bureau of Indian Affairs and Bureau of Indian Education | | (**) | (**) | (**) | (**) | (** | |
| Assistance to American Samoa Loan Fund | | | | 6 | 6 | | |
| Department of State: Administration of Foreign Affairs: | | | | | | | |
| Repatriation Loans | (**) | -1 | 3 | (**) | -1 | - | |
| Department of Transportation: | | -1 | J | () | -1 | | |
| Federal Highway Administration: | | | | | | | |
| Transportation Infrastructure Finance and Innovation Fund | 1,424 | 922 | -150 | 16,270 | 15,768 | 17,19 | |
| Tiger Tifia Loan Fund | -1 | -1 | -1 | 60 | 60 | 59 | |
| Federal Railroad Administration: | | | | | | | |
| Railroad Rehabilitation and Improvement Loan Fund | 387 | 402 | 230 | 1,985 | 2,000 | 2,387 | |
| Maritime Administration: | | | | | | | |
| Maritime Guaranteed Loan (Title XI) FFB Financing Account | | -4 | -4 | 314 | 310 | 310 | |
| Department of the Treasury: | | | | | | | |
| Departmental Offices: | | | | | | | |
| Community Development Financial Institutions Fund | (**) | 65 | -8 | 1,415 | 1,480 | 1,480 | |
| GSE Mortgage-Backed Securities Purchase Program | -17 | | | 4,613 | 4,613 | 4,613 | |
| Temporary Credit and Liquidity Program Troubled Asset Relief Program | | -29 (**) | -71 (**) | 899 (**) | 888 (**) | 870 | |
| Small Business Lending Program | -1 | -1 | -1 | -107 | -108 | -109 | |
| ESF - Economic Stabilization Program | (**) | -1,262 | -6,876 | 5,126 | 3.864 | 3,864 | |
| Bureau of the Fiscal Service | | .,202 | | (**) | (**) | (** | |
| Department of Veterans Affairs: | | | | | () | , , , , , , , , , , , , , , , , , , , | |
| Veterans Benefits Administration: | | | | | | | |
| Veterans Housing Benefit Program Fund | 703 | 2,393 | -2 | -408 | 1,282 | 1,98 | |
| Native American Veteran Housing Fund | (**) | 1 | (**) | 71 | 71 | 71 | |
| Transitional Housing Loans | (**) | (**) | (**) | -1 | -1 | -* | |
| Vocational Rehabilitation Loan Fund | (**) | (**) | (**) | (**) | (**) | (** | |
| Environmental Protection Agency: | | | | | | | |
| Water Infrastructure Finance and Innovation Loan Program | -20 | -37 | 2,013 | 5,903 | 5,887 | 5,867 | |
| International Assistance Programs: | | | | | | | |
| International Security Assistance: Foreign Military Loan Program | -3 | -3 | -309 | -51 | -51 | 5. | |
| Military Debt Reduction | | | | -51 | -51 | -54 4 | |
| Agency for International Development: | | | | 41 | 41 | 4 | |
| International Debt Reduction | | | | -172 | -172 | -172 | |
| Development Credit Authority Loan Fund | 495 | 494 | (**) | 275 | 274 | 769 | |
| Sovereign Credit Direct Loan Financing Account | | 19,465 | | | 19,465 | 19,46 | |
| Overseas Private Investment Corporation | | | | 2,902 | 2,902 | 2,902 | |
| International Monetary Programs | -4 | 3,641 | | -278 | 3,367 | 3,363 | |
| United States International Development Finance Corporation | -145 | 296 | 199 | 7,831 | 8,271 | 8,120 | |
| International Debt Reduction | | -39 | -39 | -266 | -305 | -30 | |
| Small Business Administration: | | | | | | | |
| Business Loan Fund | -4 | -17 | -15 | 111 | 98 | 94 | |
| Disaster Loan Fund | -2,017 | -7,569 | -7,364 | 246,852 | 241,300 | 239,283 | |
| Independent Agencies: | | 150 | 40- | 1001 | 1000 | 101 | |
| Export-Import Bank of the United States | -22 | -458 | -405 | 4,804 | 4,368 | 4,340 | |
| Federal Communications Commission: Spectrum Auction Loan Fund | (**) | (**) | (**) | (**) | (**) | (** | |
| Net Activity, Direct Loan Financing | -3 | -4,538 | -48,237 | 1,296,780 | 1,292,245 | 1,292,242 | |
| not not neg biot Loan I manoning | -3 | -4,330 | -+0,231 | 1,230,780 | 1,232,243 | 1,232,24 | |

Note: Details may not add to totals due to rounding.

Note: Federal credit programs provide benefits to the public in the form of direct loans and loan guarantees. This table reflects cash transactions and balances of the nonbudgetary financing fund accounts that result from the disbursement of loans, collection of fees, repayment of principal, sale of collateral, interest, and subsidy received from the credit program accounts at

net present value in accordance with the Credit Reform Act of 1990. Unreimbursed costs such as administrative expenses and subsidy payments are reported on a cash basis and included within each program's budgetary totals in Table 5. ... No Transactions

(**) Less than absolute value of \$500,000

Table 7. Receipts and Outlays of the U.S. Government by Month, Fiscal Year 2025 [\$ millions]

| | | | | LΦ | millions | 1 | - | | | - | | | | |
|--|---------|---------|-----------|--|----------|-------|-------|-----|------|------|------|-------|---------------------------|---|
| Classification | Oct. | Nov. | Dec. | Jan. | Feb. | March | April | Мау | June | July | Aug. | Sept. | Fiscal Year to Date | Com- parable Period Prior F.Y. |
| Receipts: | + | | | | | • | • | • | • | • | • | | | |
| Individual Income Taxes | 168 035 | 138 455 | 211,691 | 305 135 | | | | | | | | | 823,315 | 807,58 |
| Corporation Income Taxes | 12,872 | | 87,272 | | | | | | | | | | 133,917 | |
| Social Insurance and Retirement Receipts: | , | -, | | , | | | | | | | | | ,. | , |
| Employment and General Retirement | 118,430 | 128,211 | 136,255 | 157,146 | | | | | | | | | 540,044 | 520,82 |
| Unemployment Insurance | 3,149 | | | | | | | | | | | | 11,103 | , |
| Other Retirement | 708 | | | 842 | | | | | | | | | 2,853 | |
| Excise Taxes | 10,458 | 9,578 | 6,407 | 8,516 | | | | | | | | | 34,958 | 28,53 |
| Estate and Gift Taxes | 2,777 | 2,244 | 1,639 | 2,432 | | | | | | | | | 9,092 | 11,50 |
| Customs Duties | 7,297 | 6,712 | 6,814 | 7,341 | | | | | | | | | 28,165 | 25,42 |
| Miscellaneous Receipts | 3,044 | 3,946 | 3,322 | 2,475 | | | | | | | | | 12,787 | 8,55 |
| TotalReceipts This Year | 326,770 | 301,754 | 454,415 | 513,294 | | | | | | | | | 1,596,234 | |
| (On-Budget) | 239.159 | 207.036 | 355,606 | 392.261 | | | | | | | | | 1,194,063 | |
| (Off-Budget) | | | 98,809 | | | | | | | | | | 402,171 | |
| | | | · · · · · | | | | | | | | | | | |
| TotalReceipts Prior Year | | , | 429,311 | , | | | | | | | | | | 1,584,89 |
| (On-Budget) | 321,848 | 186,993 | 327,107 | 360,321 | | | | | | | | | | 1,196,26 |
| (Off-Budget) | 81,586 | 87,837 | 102,203 | 116,999 | | | | | | | | | | 388,62 |
| Outlays: | | | | | | | | | | | | | | |
| Legislative Branch | 633 | 625 | 520 | 604 | | | | | | | | | 2,382 | 2,28 |
| Judicial Branch | 801 | 754 | | | | | | | | | | | 3,328 | |
| Department of Agriculture: | | | | | | | | | | | | | | |
| Commodity Credit Corporation | 3,338 | 2,098 | 1,858 | 685 | | | | | | | | | 7,979 | 7,41 |
| Foreign Agricultural Service | 304 | 199 | 72 | 87 | | | | | | | | | 663 | 78 |
| Other | 21,161 | 19,925 | 18,883 | 18,529 | | | | | | | | | 78,497 | 72,00 |
| Department of Commerce | 1,266 | 2,824 | 2,392 | 2,834 | | | | | | | | | 9,317 | 4,37 |
| Department of DefenseMilitary Programs: | | | | | | | | | | | | | | |
| Military Personnel | 46,416 | 18,829 | 14,499 | 13,880 | | | | | | | | | 93,624 | 77,96 |
| Operation and Maintenance | 27,741 | | | 29,101 | | | | | | | | | 112,930 | |
| Procurement | 12,674 | | | 11,810 | | | | | | | | | 58,306 | |
| Research, Development, Test, and Evaluation | 9,861 | 12,137 | | 10,765 | | | | | | | | | 45,530 | , |
| Military Construction | 1,142 | | | | | | | | | | | | 4,441 | |
| Family Housing | 133 | | | | | | | | | | | | 554 | |
| Revolving and Management Funds | 1,517 | -463 | 468 | 1,646 | | | | | | | | | 3,167 | 1,68 |
| Other | -333 | 302 | -147 | -156 | | | | | | | | | -333 | |
| Total Department of DefenseMilitary Programs | 99,151 | 72,329 | 78,783 | 67,956 | | | | | | | | | 318,219 | 282,77 |
| Department of Education | 22,563 | 9,370 | | | | | | | | | | | 62,640 | 57,30 |
| Department of Energy | 4,961 | 4,116 | | , | | | | | | | | | 18,789 | |
| Department of Health and Human Services: | 1,001 | 1,110 | 1,001 | 1,071 | | | | | | | | | 10,100 | 10,00 |
| National Institutes of Health | 4,283 | 3,906 | 3,953 | 3,554 | | | | | | | | | 15,697 | 15,10 |
| Centers for Medicare and Medicaid Services: | .,200 | 0,000 | 0,000 | 0,001 | | | | | | | | | 10,001 | |
| Grants to States for Medicaid | 53.141 | 51.161 | 55,128 | 51.220 | | | | | | | | | 210,650 | 194,31 |
| Federal Hospital Insurance Trust Fund | | | 19,968 | | | | | | | | | | 156,771 | , |
| Federal Supplementary Medical Insurance | ., | ,0.0 | , | ,,,,,,,,,,,,,,,,,,,,,,,,,,,,,,,,,,,,,, | | | | | | | | | | |
| Trust Fund | 56,164 | 92,823 | 22,708 | 99.040 | | | | | | | | | 270,735 | 181,32 |
| Other | 46,180 | | 47,792 | | | | | | | | | | 202,765 | |
| Administration for Children and Families | 6,341 | | | 6,816 | | | | | | | | | 25,514 | |
| Other | | | -56,219 | | | | | | | | | | | -194,05 |
| Department of Homeland Security | 9,707 | | 12,141 | | | | | | | | | | 41,135 | |
| Department of Housing and Urban Development | 5,515 | | | | | | | | | | | | 22,410 | |
| Department of the Interior | 1,530 | | | | | | | | | | | | 8,361 | |
| Department of Justice | 2,868 | | | | | | | | | | | | 14,432 | |
| Department of Labor: | | | | | | | | | | | | | | |
| Unemployment Trust Fund | 3,284 | 2,943 | 3,704 | 4,478 | | | | | | | | | 14,408 | 13,63 |
| Other | -3,485 | 2,473 | 2,917 | 1,703 | | | | | | | | | 3,609 | |
| Department of State | 3,065 | 2,927 | 3,348 | 2,418 | | | | | | | | | 11,758 | 11,21 |
| Department of Transportation: | | | | | | | | | | | | | | |
| Highway Trust Fund | 5,087 | 4,350 | 4,412 | 3,240 | | | | | | | | | 17,089 | 16,11 |
| Other | 4,681 | 4,894 | 6,940 | 5,546 | | | | | | | | | 22,060 | 18,31 |
| Department of the Treasury: | | | | | | | | | | | | | | |
| Interest on Treasury Debt Securities (Gross) | 81,998 | 86,593 | 139,762 | 83,821 | | | | | | | | | 392,174 | 357,20 |
| Other | 14,504 | 15,539 | 16,295 | 15,166 | | | | | | | | | 61,505 | 43,90 |
| Department of Veterans Affairs: | | | | | | | | | | | | | | |

Department of Veterans Affairs:

Table 7. Receipts and Outlays of the U.S. Government by Month, Fiscal Year 2025 - Continued [\$ millions]

| | | | | [\$ | millions | l | | | | | | | | |
|---|---------------|----------|--------------|---------------|----------|-------|-------|-----|------|------|------|-------|---------------------------|---|
| Classification | Oct. | Nov. | Dec. | Jan. | Feb. | March | April | Мау | June | July | Aug. | Sept. | Fiscal Year to Date | Com- parable Period Prior F.Y. |
| Outlays: - Continued | • | | · | | | | | | | | | | | . , |
| Compensation and Pensions | 15,406 | 30,460 | 15,585 | 15,886 | | | | | | | | | 77,338 | 41,430 |
| National Service Life | 20 | | 12 | 21 | | | | | | | | | 67 | |
| Other | 15,178 | 13,873 | 14,569 | 17,651 | | | | | | | | | 61,272 | 53,350 |
| Corps of Engineers | 1,797 | 981 | 1,231 | 730 | | | | | | | | | 4,740 | 4,009 |
| Other Defense Civil Programs | 7,030 | 12,647 | 7,198 | 7,780 | | | | | | | | | 34,655 | 19,861 |
| Environmental Protection Agency | 1,030 | 17,119 | 5,768 | 1,930 | | | | | | | | | 25,847 | 4,144 |
| Executive Office of the President | 41 | | 54 | 57 | | | | | | | | | 184 | |
| General Services Administration | 312 | -204 | 51 | 50 | | | | | | | | | 209 | -130 |
| International Assistance Programs: | | | | | | | | | | | | | | |
| International Security Assistance | 3,936 | | 2,355 | 507 | | | | | | | | | 7,471 | 6,506 |
| Multilateral Assistance | -11 | | | | | | | | | | | | 683 | |
| Agency for International Development | 1,384 | | 1,791 | 956 | | | | | | | | | 5,230 | |
| Other | -2,558 | | -1,292 | | | | | | | | | | -4,936 | |
| National Aeronautics and Space Administration | 2,177 | | 2,528 | 1,674 | | | | | | | | | 8,445 | |
| National Science Foundation | 793 | | 805 | 587 | | | | | | | | | 2,912 | |
| Office of Personnel Management Small Business Administration | 11,902 240 | | 10,292 68 | 10,375 462 | | | | | | | | | 43,902 769 | |
| Social Security Administration: | 240 | -1 | 00 | 402 | | | | | | | | | 709 | 001 |
| Federal Old-Age and Survivors Insurance Trust | | | | | | | | | | | | | | |
| Fund (Off-Budget) | 111 801 | 111,548 | 111 236 | 114 839 | | | | | | | | | 449,425 | 419,723 |
| Federal Disability Insurance Trust Fund | 111,001 | 111,040 | 111,200 | 114,000 | | | | | | | | | 440,420 | 410,720 |
| (Off-Budget) | 13.322 | 13,225 | 13,059 | 13.251 | | | | | | | | | 52,857 | 51,626 |
| Other | 5,003 | -, - | , | , | | | | | | | | | 26,452 | , |
| Deposit Insurance Fund | 19 | | -5,374 | -47 | | | | | | | | | -8,907 | |
| FSLIC Resolution Fund | -4 | | -9 | | | | | | | | | | -20 | |
| Postal Service: | | | | | | | | | | | | | | |
| Off-Budget: | | | | | | | | | | | | | | |
| Public Enterprise Funds | 355 | -254 | -1,628 | 882 | | | | | | | | | -646 | -181 |
| Other | 60 | | 1 | 62 | | | | | | | | | 123 | 119 |
| Other | | | | 455 | | | | | | | | | 455 | |
| Tennessee Valley Authority | 163 | 417 | 402 | 178 | | | | | | | | | 1,159 | 661 |
| Other | 3,790 | 5,460 | 2,647 | 3,692 | | | | | | | | | 15,589 | 15,253 |
| Undistributed Offsetting Receipts: | | | | | | | | | | | | | | |
| Employer Share, Employee Retirement | -42,728 | | -8,336 | | | | | | | | | | -69,415 | |
| Interest Received by Trust Funds | -439 | -5,542 | -57,200 | -2,695 | | | | | | | | | -65,877 | -67,299 |
| Rents and Royalties on the Outer Continental | | | = 1 0 | | | | | | | | | | | |
| Shelf Lands | -407 | | -712 | -573 | | | | | | | | | -1,957 | , |
| Other | | -1 | -1 | -1 | | | | | | | | | -2 | -3 |
| Totals This Year: | | | | | | | | | | | | | | |
| Total Outlays | 584,220 | 668,517 | 541,146 | 641,935 | | | | | | | | | 2,435,818 | |
| (On-Budget) | 475,361 | 546,637 | 453,675 | 530,261 | | | | | | | | | 2,005,934 | |
| (Off-Budget) | 108,859 | 121,880 | 87,471 | 111,673 | | | | | | | | | 429,884 | |
| Total-Surplus (+) or Deficit (-) | -257,450 | -366,763 | -86,732 | -128,640 | | | | | | | | | -839,585 | |
| (On-Budget) | -236,202 | -339,601 | -98,069 | -138,000 | | | | | | | | | -811,871 | |
| (Off-Budget) | -21,248 | -27,162 | 11,337 | 9,360 | | | | | | | | | -27,713 | |
| Total Borrowing from the Public | | 221,295 | | | | | | | | | | | 602,188 | |
| Total-Outlays Prior Year | | 588,842 | | | | | | | | | | | | 2,116,754 |
| • | | 475,132 | , | | | | | | | | | | | 1,712,406 |
| (On-Budget) | | | | | | | | | | | | | | |
| (Off-Budget) | | 113,710 | | · · · | | | | | | | | | | 404,348 |
| Total-Surplus (+) or Deficit (-) Prior Year | | -314,012 | | | | | | | | | | | | -531,860 |
| (On-Budget) | -45,137 | -288,139 | -147,952 | -34,910 | | | | | | | | | | -516,137 |
| (Off-Budget) | -21,427 | -25,873 | 18,598 | 12,979 | | | | | | | | | | -15,723 |
| | | | | | | | | | | | | | | |

Note: Details may not add to totals due to rounding.

... No Transactions

Table 8. Trust Fund Impact on Budget Results and Investment Holdings as of January 31, 2025

[\$ millions]

| Piscal Year Order Current Fiscal Year Trust Receipts, Outlays, and Investments Held: Airport and Airway 1,123 1,765 -641 4,837 6,793 -1,956 16,677 16,399 Black Lung Disability nsurance 123 1,765 -641 4,837 6,793 -1,956 16,677 16,399 Federal Disability Insurance 18,228 13,251 5,037 63,217 52,857 10,360 177,775 183,107 Federal Disability Insurance 6,268 9,571 -3,302 36,577 37,004 -427 1,096,112 1,099,109 1 Federal Did-Age and Survivors Insurance 120,101 114,839 5,267 410,828 49,425 38,596 2,582 <t< th=""><th></th><th></th><th>Įψ minoi</th><th></th><th></th><th></th><th></th><th></th><th></th><th></th></t<> | | | Įψ minoi | | | | | | | | |
|--|---|----------|------------|----------|-----------|---------------|----------|---|------------|------------|--|
| Receipts Outlays Excess Receipts Outlays Excess Beginning of This Year Cl This Want Cl This Want Cl This Year Cl This Want Cl | Classification | | This Month | | Fis | cal Year to D | Date | Securities Held as Investments Current Fiscal Year | | | |
| Trust Receipts, Outlays, and Investments Held: Airport and Airway 1,123 1,765 -641 4,837 6,793 -1,956 16,677 16,399 Black Lung Disability 29 18 10 110 69 41 Federal Disability Insurance 18,288 13,251 5,037 63,217 52,857 10,360 177,775 183,107 Federal Employees Retirement 6,268 9,571 -3,302 36,577 37,004 -427 1,096,112 1,099,019 1 Federal Chapital Insurance 45,051 52,141 -7,090 153,881 157,613 -4,232 234,960 236,965 Federal Chape and Survivors Insurance 120,106 114,839 52,677 10,828 44,9425 -33,856 2,582,202 2,531,88 2 Federal Chape and Survivors Insurance 120,106 114,839 52,677 16,420 22,235 -5,815 96,549 92,965 Military Advances 4,192 4,769 -577 16,420 | | B | 0.4 | - | | | - | Begini | ning of | Close of | |
| Airport and Airway 1,123 1,765 -641 4,837 6,793 -1,956 16,677 16,399 Black Lung Disability 29 18 10 110 69 41 | | Receipts | Outlays | Excess | Receipts | Outlays | Excess | This Year | This Month | This Month | |
| Airport and Airway 1,123 1,765 -641 4,837 6,793 -1,956 16,677 16,399 Black Lung Disability 29 18 10 110 69 41 Federal Disability Insurance 18,288 13,251 5,037 63,217 52,857 10,360 177,775 183,107 Federal Employees Life and Health | | | | | | | | | | | |
| Black Lung Disability 29 18 10 110 69 41 Federal Disability Insurance 18,288 13,251 5,037 63,217 52,857 10,360 177,775 183,107 Federal Employees Retirement 6,268 9,571 37,302 36,577 37,004 -4,232 234,960 236,965 Federal Supplementary Medical Insurance 45,051 52,141 -7,090 153,381 157,613 -4,232 234,960 236,965 Federal Supplementary Medical Insurance 63,745 99,040 -35,295 238,798 270,735 -31,938 164,412 169,431 Hazardous Substance Superfund 139 167 -28 850 702 148 11,543 11,641 Highways 4,192 4,769 -577 16,420 22,235 -5,815 96,549 92,965 Military Advances 4,643 3,479 1,164 21,898 16,376 5,522 Military Advances 4,643 3,479 1,164 21,898 16,376 1,523 2,879 | Trust Receipts, Outlays, and Investments Held: | | | | | | | | | | |
| Federal Disability Insurance 18,288 13,251 5,037 63,217 52,857 10,360 177,775 183,107 Federal Employees Life and Health | Airport and Airway | 1,123 | 1,765 | -641 | 4,837 | 6,793 | -1,956 | 16,677 | 16,399 | 15,621 | |
| Federal Employees Life and Health | Black Lung Disability | 29 | 18 | 10 | 110 | 69 | 41 | | | | |
| Federal Employees Retirement6,2689,571-3,30236,57737,004-4271,096,1121,099,0191Federal Hospital Insurance45,05152,141-7,090153,381157,613-4,232234,960236,965Federal Old-Age and Survivors Insurance120,106114,8395,267410,828449,425-38,5962,582,2052,538,1982Federal Supplementary Medical Insurance63,74599,040-35,295238,798270,735-31,938164,412169,431Hazardous Substance Superfund139167-2885070214811,53411,641Highways4,1924,769-57716,42022,235-5,81596,54992,965Military Advances4,6433,4791,16421,89816,3765,522Military Retirement3,8036,802-2,998191,32932,682158,6461,599,1411,783,6141Railroad Retirement7241,551-8273,4925,415-1,9232,8793,051Unemployment4,9774,48948912,71414,444-1,73088,03084,591Veterans Life Insurance-132-339101-921,2501,190All Other Trust6834812022,9682,61934939,46039,674Total Trust Fund Receipts and Outlays on the Basis of Tables 4 & 5105,243-37,845575,743 | Federal Disability Insurance | 18,288 | 13,251 | 5,037 | 63,217 | 52,857 | 10,360 | 177,775 | 183,107 | 188,140 | |
| Federal Hospital Insurance45,05152,141-7,090153,381157,613-4,232234,960236,965Federal Old-Age and Survivors Insurance120,106114,8395,267410,828449,425-38,5962,582,2052,538,1982Federal Supplementary Medical Insurance63,74599,040-35,295238,798270,735-31,938164,412169,431Hazardous Substance Superfund139167-2885070214811,53411,641Highways4,1924,769-57716,42022,235-5,81596,54992,965Military Advances4,6433,4791,16421,898166,765,522Military Retirement3,8036,802-2,998191,32932,682158,6461,599,1411,783,614Railroad Retirement7241,551-8273,4925,415-1,9232,8793,051Unemployment4,9774,48948912,71414,444-1,73088,03084,591Veterans Life Insurance-132-339101-921,2501,190All Other Trust6834812022,9682,61934939,46039,674Total Trust Fund Receipts and Outlays and Investments105,243581,684581,684Held from Table 6-D273,771311,615-37,845575,743488,28187,462Le | Federal Employees Life and Health | | -778 | 778 | | 896 | -896 | 78,803 | 77,090 | 77,698 | |
| Federal Old-Age and Survivors Insurance 120,106 114,839 5,267 410,828 449,425 -38,596 2,582,205 2,588,198 2 Federal Supplementary Medical Insurance 63,745 99,040 -35,295 238,798 270,735 -31,938 164,412 169,431 169,431 Hazardous Substance Superfund 139 167 -28 850 702 148 11,534 11,641 Highways 4,192 4,769 -577 16,420 22,235 -5,815 96,549 92,965 Military Retirement 3,803 6,802 -2,998 191,329 32,682 158,646 1,599,141 1,783,614 1 Railroad Retirement 724 1,551 -827 3,492 5,415 -1,923 2,879 3,051 Unemployment 4,977 4,489 489 12,714 14,444 -1,730 88,030 84,591 Veterans Life Insurance -1 32 -33 9 101 -92 1,250 1,190 All Other Trust 683 481 202 2,968 2,619 | Federal Employees Retirement | 6,268 | 9,571 | -3,302 | 36,577 | 37,004 | -427 | 1,096,112 | 1,099,019 | 1,076,345 | |
| Federal Supplementary Medical Insurance63,74599,040-35,295238,798270,735-31,938164,412169,431Hazardous Substance Superfund139167-2885070214811,53411,641Highways4,1924,769-57716,42022,235-5,81596,54992,965Military Advances4,6433,4791,16421,89816,3765,522Military Retirement3,8036,802-2,998191,32932,682158,6461,599,1411,783,6141Railroad Retirement7241,551-8273,4925,415-1,9232,8793,051Unemployment4,9774,48948912,71414,444-1,73088,03084,591Veterans Life Insurance-132-339101-921,2501,190All Other Trust6834812022,9682,61934939,46039,674Held from Table 6-D273,771311,615-37,8451,157,4271,069,96587,4626,189,7886,336,9346Less: Interfund Transactions105,243105,243581,684581,684Trust Fund Receipts and Outlays on the Basis of Tables 4 & 5168,527206,372-37,845575,743488,28187,462Total Federal Fund Receipts and Outlays344,851435,647-90,7961,020,8321,947,879-927,047< | Federal Hospital Insurance | 45,051 | 52,141 | -7,090 | 153,381 | 157,613 | -4,232 | 234,960 | 236,965 | 230,263 | |
| Hazardous Substance Superfund139167-2885070214811,53411,641Highways4,1924,769-57716,42022,235-5,81596,54992,965Military Advances4,6433,4791,16421,89816,3765,522Military Retirement3,8036,802-2,998191,32932,682158,6461,599,1411,783,6141Railroad Retirement7241,551-8273,4925,415-1,9232,8793,051Unemployment4,9774,48948912,71414,444-1,73088,03084,591Veterans Life Insurance-132-339101-921,2501,190All Other Trust6834812022,9682,61934939,46039,674Total Trust Fund Receipts and Outlays and Investments105,243105,243581,684581,684Trust Fund Receipts and Outlays on the Basis of Tables 4 & 5168,527206,372-37,845575,743488,28187,462Total Federal Fund Receipts and Outlays344,851435,647-90,7961,020,8321,947,879-927,047 | Federal Old-Age and Survivors Insurance | 120,106 | 114,839 | 5,267 | 410,828 | 449,425 | -38,596 | 2,582,205 | 2,538,198 | 2,543,592 | |
| Highways4,1924,769-57716,42022,235-5,81596,54992,965Military Advances4,6433,4791,16421,89816,3765,522Military Retirement3,8036,802-2,998191,32932,682158,6461,599,1411,783,6141Railroad Retirement7241,551-8273,4925,415-1,9232,8793,0511Unemployment4,9774,48948912,71414,444-1,73088,03084,5911Veterans Life Insurance-132-339101-921,2501,190All Other Trust6834812022,9682,61934939,46039,674Total Trust Fund Receipts and Outlays and InvestmentsHeld from Table 6-D273,771311,615-37,8451,157,4271,069,96587,4626,189,7886,336,9346Less: Interfund Transactions105,243105,243581,684581,684Trust Fund Receipts and Outlays on the Basis of Tables 4 & 5168,527206,372-37,845575,743488,28187,462Total Federal Fund Receipts and Outlays344,851435,647-90,7961,020,8321,947,879-927,047 | Federal Supplementary Medical Insurance | 63,745 | 99,040 | -35,295 | 238,798 | 270,735 | -31,938 | 164,412 | 169,431 | 133,016 | |
| Military Advances 4,643 3,479 1,164 21,898 16,376 5,522 Military Retirement 3,803 6,802 -2,998 191,329 32,682 158,646 1,599,141 1,783,614 1 Railroad Retirement 724 1,551 -827 3,492 5,415 -1,923 2,879 3,051 Unemployment 4,977 4,489 489 12,714 14,444 -1,730 88,030 84,591 Veterans Life Insurance -1 32 -33 9 101 -92 1,250 1,190 All Other Trust 683 481 202 2,968 2,619 349 39,460 39,674 Total Trust Fund Receipts and Outlays and Investments 105,243 105,243 581,684 581,684 Trust Fund Receipts and Outlays on the Basis of Tables 4 & 5 168,527 206,372 -37,845 575,743 488,281 87,462 Total Federal Fund Receipts and Outlays 344,851 435,647 -90,796 1,020,832 1,947,879 -927,047 </td <td>Hazardous Substance Superfund</td> <td>139</td> <td>167</td> <td>-28</td> <td>850</td> <td>702</td> <td>148</td> <td>11,534</td> <td>11,641</td> <td>11,597</td> | Hazardous Substance Superfund | 139 | 167 | -28 | 850 | 702 | 148 | 11,534 | 11,641 | 11,597 | |
| Military Retirement 3,803 6,802 -2,998 191,329 32,682 158,646 1,599,141 1,783,614 1 Railroad Retirement 724 1,551 -827 3,492 5,415 -1,923 2,879 3,051 Unemployment 4,977 4,489 489 12,714 14,444 -1,730 88,030 84,591 Veterans Life Insurance -1 32 -33 9 101 -92 1,250 1,190 All Other Trust 683 481 202 2,968 2,619 349 39,460 39,674 Total Trust Fund Receipts and Outlays and Investments 105,243 105,243 581,684 581,684 | Highways | 4,192 | 4,769 | -577 | 16,420 | 22,235 | -5,815 | 96,549 | 92,965 | 91,699 | |
| Railroad Retirement 724 1,551 -827 3,492 5,415 -1,923 2,879 3,051 Unemployment 4,977 4,489 489 12,714 14,444 -1,730 88,030 84,591 Veterans Life Insurance -1 32 -33 9 101 -92 1,250 1,190 All Other Trust 683 481 202 2,968 2,619 349 39,460 39,674 Total Trust Fund Receipts and Outlays and Investments 683 481 202 2,968 2,619 349 39,460 39,674 Less: Interfund Transactions 105,243 105,243 581,684 581,684 Trust Fund Receipts and Outlays on the Basis of Tables 4 & 5 168,527 206,372 -37,845 575,743 488,281 87,462 Total Federal Fund Receipts and Outlays 344,851 435,647 -90,796 1,020,832 1,947,879 -927,047 | Military Advances | 4,643 | 3,479 | 1,164 | 21,898 | 16,376 | 5,522 | | | | |
| Unemployment 4,977 4,489 489 12,714 14,444 -1,730 88,030 84,591 Veterans Life Insurance -1 32 -33 9 101 -92 1,250 1,190 All Other Trust 683 481 202 2,968 2,619 349 39,460 39,674 Total Trust Fund Receipts and Outlays and Investments 105,243 105,243 1,157,427 1,069,965 87,462 6,189,788 6,336,934 6 Less: Interfund Transactions 105,243 105,243 581,684 581,684 Trust Fund Receipts and Outlays on the Basis of Tables 4 & 5 168,527 206,372 -37,845 575,743 488,281 87,462 Total Federal Fund Receipts and Outlays 344,851 435,647 -90,796 1,020,832 1,947,879 -927,047 | Military Retirement | 3,803 | 6,802 | -2,998 | 191,329 | 32,682 | 158,646 | 1,599,141 | 1,783,614 | 1,780,907 | |
| Veterans Life Insurance -1 32 -33 9 101 -92 1,250 1,190 All Other Trust 683 481 202 2,968 2,619 349 39,460 39,674 Total Trust Fund Receipts and Outlays and Investments 273,771 311,615 -37,845 1,157,427 1,069,965 87,462 6,189,788 6,336,934 6 Less: Interfund Transactions 105,243 105,243 581,684 581,684 Trust Fund Receipts and Outlays on the Basis of Tables 4 & 5 168,527 206,372 -37,845 575,743 488,281 87,462 Total Federal Fund Receipts and Outlays 344,851 435,647 -90,796 1,020,832 1,947,879 -927,047 | Railroad Retirement | 724 | 1,551 | -827 | 3,492 | 5,415 | -1,923 | 2,879 | 3,051 | 3,492 | |
| All Other Trust 683 481 202 2,968 2,619 349 39,460 39,674 Total Trust Fund Receipts and Outlays and Investments 273,771 311,615 -37,845 1,157,427 1,069,965 87,462 6,189,788 6,336,934 6 Less: Interfund Transactions 105,243 105,243 581,684 581,684 Trust Fund Receipts and Outlays on the Basis of Tables 4 & 5 168,527 206,372 -37,845 575,743 488,281 87,462 Total Federal Fund Receipts and Outlays 344,851 435,647 -90,796 1,020,832 1,947,879 -927,047 | Unemployment | 4,977 | 4,489 | 489 | 12,714 | 14,444 | -1,730 | 88,030 | 84,591 | 81,999 | |
| Total Trust Fund Receipts and Outlays and Investments Held from Table 6-D 273,771 311,615 -37,845 1,157,427 1,069,965 87,462 6,189,788 6,336,934 6 Less: Interfund Transactions 105,243 105,243 581,684 581,684 | Veterans Life Insurance | -1 | 32 | -33 | 9 | 101 | -92 | 1,250 | 1,190 | 1,157 | |
| Held from Table 6-D 273,771 311,615 -37,845 1,157,427 1,069,965 87,462 6,189,788 6,336,934 6 Less: Interfund Transactions 105,243 105,243 581,684 6.189,788 6,336,934 6 Trust Fund Receipts and Outlays on the Basis of Tables 4 & 5 168,527 206,372 -37,845 575,743 488,281 87,462 Total Federal Fund Receipts and Outlays 344,851 435,647 -90,796 1,020,832 1,947,879 -927,047 | All Other Trust | 683 | 481 | 202 | 2,968 | 2,619 | 349 | 39,460 | 39,674 | 39,879 | |
| Less: Interfund Transactions 105,243 105,243 581,684 581,684 Trust Fund Receipts and Outlays on the Basis of Tables 4 & 5 168,527 206,372 -37,845 575,743 488,281 87,462 Total Federal Fund Receipts and Outlays 344,851 435,647 -90,796 1,020,832 1,947,879 -927,047 | Total Trust Fund Receipts and Outlays and Investments | | | | | | | | | | |
| Trust Fund Receipts and Outlays on the Basis of Tables 4 & 5 168,527 206,372 -37,845 575,743 488,281 87,462 Total Federal Fund Receipts and Outlays 344,851 435,647 -90,796 1,020,832 1,947,879 -927,047 | Held from Table 6-D | 273,771 | 311,615 | -37,845 | 1,157,427 | 1,069,965 | 87,462 | 6,189,788 | 6,336,934 | 6,275,406 | |
| Tables 4 & 5 168,527 206,372 -37,845 575,743 488,281 87,462 Total Federal Fund Receipts and Outlays 344,851 435,647 -90,796 1,020,832 1,947,879 -927,047 | Less: Interfund Transactions | 105,243 | 105,243 | | 581,684 | 581,684 | | | | | |
| Total Federal Fund Receipts and Outlays 344,851 435,647 -90,796 1,020,832 1,947,879 -927,047 | Trust Fund Receipts and Outlays on the Basis of | | | | | | | | | | |
| | Tables 4 & 5 | 168,527 | 206,372 | -37,845 | 575,743 | 488,281 | 87,462 | | | | |
| Less: Interfund Transactions 84 84 342 342 | Total Federal Fund Receipts and Outlays | 344,851 | 435,647 | -90,796 | 1,020,832 | 1,947,879 | -927,047 | | | | |
| | Less: Interfund Transactions | 84 | 84 | | 342 | 342 | | | | | |
| Federal Fund Receipts and Outlays on the Basis of | Federal Fund Receipts and Outlays on the Basis of | | | | | | | | | | |
| Table 4 & 5 344,767 435,563 -90,796 1,020,490 1,947,537 -927,047 | Table 4 & 5 | 344,767 | 435,563 | -90,796 | 1,020,490 | 1,947,537 | -927,047 | | | | |
| Net Budget Receipts & Outlays 513,294 641,935 -128,640 1,596,234 2,435,818 -839,585 | Net Budget Receipts & Outlays | 513,294 | 641,935 | -128,640 | 1,596,234 | 2,435,818 | -839,585 | | | | |

Note: Details may not add to totals due to rounding.

Note: Interfund receipts and outlays are transactions between Federal funds and trust funds such as Federal payments and contributions, and interest and profits on investments in Federal securities. They have no net effect on overall budget

receipts and outlays since the receipt side of such transactions is offset against budget outlays. In this table, Interfund receipts are shown as an adjustment to arrive at total receipts and outlays of trust funds respectively. ... No Transactions

Table 9. Summary of Receipts by Source, and Outlays by Function of the U.S. Government, January 2025 and Other Periods [\$ millions]

| Classification | This Month | Fiscal Year to Date | Comparable Period Prior Fiscal Year |
|--|------------|------------------------|--|
| Receipts | | | |
| Individual Income Taxes | 305,135 | 823,315 | 807,588 |
| Corporation Income Taxes | 24,436 | 133,917 | 169,577 |
| Social Insurance and Retirement Receipts: | | | |
| Employment and General Retirement | 157,146 | 540,044 | 520,823 |
| Unemployment Insurance | 4,971 | 11,103 | 10,475 |
| Other Retirement | 842 | 2,853 | 2,415 |
| Excise Taxes | 8,516 | 34,958 | 28,532 |
| Estate and Gift Taxes | 2,432 | 9,092 | 11,509 |
| Customs Duties | 7,341 | 28,165 | 25,420 |
| Miscellaneous Receipts | 2,475 | 12,787 | 8,554 |
| Total | 513,294 | 1,596,234 | 1,584,894 |
| Net Outlays | | | |
| National Defense | 72,086 | 334,176 | 298,039 |
| International Affairs | 2,911 | 20,266 | 22,644 |
| General Science, Space, and Technology | 2,975 | 14,023 | 13,719 |
| Energy | 1,892 | 8,583 | 4,349 |
| Natural Resources and Environment | 6,398 | 44,999 | 18,863 |
| Agriculture | 3,650 | 23,797 | 21,153 |
| Commerce and Housing Credit | 1,643 | -1,510 | 65,553 |
| Transportation | 10,465 | 46,356 | 40,935 |
| Community and Regional Development | 8,021 | 31,002 | 17,063 |
| Education, Training, Employment, and Social Services | 23,325 | 75,517 | 68,415 |
| Health | 75,505 | 321,346 | 293,030 |
| Medicare | 134,966 | 367,686 | 250,928 |
| Income Security | 55,576 | 218,075 | 183,642 |
| Social Security | 128,088 | 502,029 | 471,341 |
| Veterans Benefits and Services | 33,528 | 138,766 | 95,028 |
| Administration of Justice | 7,757 | 27,925 | 27,944 |
| General Government | 2,782 | 11,877 | 7,821 |
| Net Interest | 80,772 | 322,275 | 283,275 |
| Undistributed Offsetting Receipts | -10,404 | -71,372 | -66,990 |
| Total | 641,935 | 2,435,818 | 2,116,754 |

Note: Details may not add to totals due to rounding.

Г

Explanatory Notes

1. Flow of Data into Monthly Treasury Statement

The Monthly Treasury Statement (MTS) is assembled from data in the central accounting system. The major sources of data include monthly accounting reports by Federal entities and disbursing officers, and daily reports from the Federal Reserve banks. These reports detail accounting transactions affecting receipts and outlays of the Federal Government and off-budget Federal entities, and their related effect on the assets and liabilities of the U.S. Government. Information is presented in the *MT*S on a modified cash basis.

2. Notes on Receipts

Receipts included in the report are classified into the following major categories: (1) budget receipts and (2) offsetting collections (also called applicable receipts). Budget receipts are collections from the public that result from the exercise of the Government's sovereign or governmental powers, excluding receipts offset against outlays. These collections, also called governmental receipts, consist mainly of tax receipts (including social insurance taxes), receipts from court fines, certain licenses, and deposits of earnings by the Federal Reserve System. Refunds of receipts are treated as deductions from gross receipts.

Offsetting collections are from other Government accounts or the public that are of a business-type or market-oriented nature. They are classified into two major categories: (1) offsetting collections credited to appropriations or fund accounts, and (2) offsetting receipts (i.e., amounts deposited in receipt accounts). Collections credited to appropriation or fund accounts normally can be used without appropriation action by Congress. These occur in two instances: (1) when authorized by law, amounts collected for materials or services are treated as reimbursements to appropriations and (2) in the three types of revolving funds (public enterprise, intra governmental, and trust); collections are netted against spending, and outlays are reported as the net amount.

Offsetting receipts in receipt accounts cannot be used without being appropriated. They are subdivided into two categories: (1) proprietary receipts - these collections are from the public and they are offset against outlays by agency and by function, and (2) intra governmental funds - these are payments into receipt accounts from Governmental appropriation or fund accounts. The transactions may be intrabudgetary when the payment and receipt both occur within the budget or from receipts from off-budget Federal entities in those cases where payment is made by a Federal entity whose budget authority and outlays are excluded from the budget totals.

Intrabudgetary transactions are subdivided into three categories: (1) interfund transactions, where the payments are from one fund group (either Federal funds or trust funds) to a receipt account in the other fund group; (2) Federal intrafund transactions, where the payments and receipts both occur within the Federal fund group; and (3) trust intrafund transactions, where the payments and receipts both occur within the trust fund group.

Offsetting receipts are generally deducted from budget authority and outlays by function, by subfunction, or by agency. There are four types of receipts, however, that are deducted from budget totals as undistributed offsetting receipts. They are: (1) agencies' payments (including payments by off-budget Federal entities) as employers into employees retirement funds, (2) interest received by trust funds, (3) rents and royalties on the Outer Continental Shelf lands, and (4) other interest (i.e., interest collected on Outer Continental Shelf money in deposit funds when such money is transferred into the budget).

3. Notes on Outlays

Outlays are generally accounted for on the basis of checks issued, electronic funds transferred, or cash payments made. Certain outlays do not require issuance of cash or checks. An example is charges made against appropriations for that part of employees' salaries withheld for taxes or savings bond allotments - these are counted as payments to the employee and credits for whatever purpose the money was withheld. Outlays are stated net of offsetting collections (including receipts of revolving and management funds) and of refunds. Interest on the public debt (public issues) is recognized on the accrual basis. Federal credit programs subject to the Federal Credit Reform Act of 1990 use the cash basis of accounting and are divided into two components. The portion of the credit activities that involve a cost to the Government (mainly subsidies) is included within the budget program accounts. The remaining portion of the credit activities are in non-budget financing accounts. Outlays of off-budget Federal entities are excluded by law from budget totals. However, they are shown separately and combined with the onbudget outlays to display total Federal outlays.

4. Processing

The data on payments and collections are reported by account symbol into the central accounting system. In turn, the data are extracted from this system for use in the preparation of the *MTS*.

There are two major checks which are conducted to assure consistency of the data reported:

1. Verification of payment data. The monthly payment activity reported by Federal entities on the Statements of Transactions is compared to the payment activity of Federal entities as reported by disbursing officers.

2. Verification of collection data. Reported collections appearing on Statements of Transactions are compared to deposits as reported by Federal Reserve Banks.

5. Other Sources of Information About Federal Government Financial Activities

- A Glossary of Terms Used in the Federal Budget Process, 2005 (Available from the U.S. Government Accountability Office, at calling 202-512-6000. This glossary provides a basic reference document of standardized definitions of terms used by the Federal Government in the budget making process).
- Daily Treasury Statement (Available on the internet at https://fiscaldata.treasury.gov/datasets/daily-treasury-statement/ operating-cash-balance). The Daily Treasury Statement is published each working day of the Federal Government and provides data on the cash and debt operations of the Treasury.
- Monthly Statement of the Public Debt of the United States (Available on the internet at https://fiscaldata.treasury.gov/datasets/ monthly-statement-public-debt/summary-of-treasury-securitiesoutstanding). This publication provides detailed information concerning the public debt.
- Treasury Bulletin (Available from GPO, Washington, D.C. 20401 on a subscription or single copy and on the internet at https://www.fiscal.treasury.gov/reports-statements/treasury-bulletin/). Quarterly, contains a mix of narrative, tables, and charts on Treasury issues, Federal financial operations, international statistics, and special reports.
- Budget of the United States Government, Fiscal Year 20_ (Available from GPO, Washington, D.C. 20401 on a subscription basis only and on the internet at https://www.govinfo.gov/app/collection/budget). This publication is a single volume which provides budget information and contains:

- Appendix, The Budget of the United States Government, FY 20

- The United States Budget in Brief, FY 20
- Analytical Perspectives
- Historical Tables
- Combined Statement of Receipts, Outlays, and Balances of the United States Government (Available from Bureau of the Fiscal Service, U.S. Department of Treasury, Washington, D.C. 20227 and on the internet at https://www.fiscal.treasury.gov/reportsstatements/combined-statement/). This report includes budgetary results at the summary level and presents individual receipt and appropriation accounts at the detail level.

Scheduled Release

The release date for the February 2025 Statement

will be 2:00 p.m. EST March 12, 2025.

Internet service subscribers can access the current issue of the Monthly Treasury Statement through the Bureau of the Fiscal Service's website:

 $http://www.fiscal.treasury.gov/fsreports/rpt/mthTreasStmt/mthTreasStmt_home.htm$